

District Report Card 2020-2021 313 Highway 62 East | Salem, AR 72576 870-895-2516

Superintendent Gregory Guiltner





## The Purpose of the Report Card

The Report Card is a comprehensive report of state and federal accountability and additional reporting requirements. The Report Card is comprised of the School Report Card (state and federal reporting), ESSA School Index (federal accountability, Discipline Act 1015 of 2017 (state reporting), and Waivers. All stakeholders have access to aggregate data, data disaggregated by subgroups and grade levels (where applicable), and comparisons of schools, district, and state. The ESSA law in Section 1111(h)(1)(C)(i) requires states to report, "A clear and concise description of the State State State Accountability System empowers the State and public school districts to assess the effectiveness of student-focused education using multiple factors, measures, and indicators of student achievement and school quality, rather than relying solely on an annual statewide assessment. Stakeholders are encouraged to examine the Report Card and engage in communication with local schools and district.

## Overview of the State's accountability system under Title I

Arkansas' ESSA plan was approved January 18, 2018. In this plan, Arkansas utilizes a summative (one final score) accountability system based on the following indicators: weighted achievement, value-added growth and English learner progress toward English language proficiency, cohort graduation rates, and school quality and student success. Arkansas's system is known as the ESSA School Index. As per stakeholder request, the indicators are weighted as noted in https://dese.ade.arkansas.gov/Files/20201126143234\_What\_is\_the\_ESSA\_School\_Index.pdf (https://dese.ade.arkansas.gov/Files/20201126143234\_What\_is\_the\_ESSA\_School\_Index.pdf) The full ESSA School Index report for each school is located in Report Card - ESSA School Index.

# Reporting the N-Size and Subgroup Membership

The ESSA law in Section 1111(h)(1)(C)(i)(l); seeks to determine how many students must be in a group for the data to be used for accountability. Arkansas uses an n size of 15 students to identify student subgroups. This means a school must have a minimum of 15 students in a subgroup to be held accountable for that subgroup. Arkansas reports on six subgroups of students including Black/African American, Hispanic/Latino, White, English Learners, Low-Income, and Special Education as required under federal requirements of Every Student Succeeds Act (ESSA). Arkansas will also report on additional subgroups of students including Gifted and Talented, Military Dependents, Foster, Homeless, and former English Learners in the School Report Card. The ESSA School Index identifies scores for each of the six subgroups of students. The scores for these subgroups of students are available under the School Report and on the ESSA School Index Report under the Reports tab.

Arkansas is committed to student privacy therefore n size of 10 is used for reporting. "N<10" is shown instead of a value if there are fewer than ten students in a subgroup. "RV" is Restricted Value. "RV" is used instead of a value so that information identifiable for individual students will not be shown.

## How does the state differentiate to support public schools?

Arkansas is committed to supporting local education agencies to ensure all students are college, career and community ready. Arkansas's approved ESSA plan explains that in addition to supporting all districts and schools, the state will also differentiate support to schools in need of comprehensive support and improvement and schools in need of targeted support and improvement.

#### Arkansas offers support to schools that are in need of support for consistently underperforming subgroups.

The ESSA law in Section 1111 (h)(1)(C)(i)(IV)(cc) requires states to define consistently underperforming subgroup, as any subgroup, pursuant to ESEA Section 1111(C)(3), in any school that scores at or below the bottom one percent in each of the three prior years. Effective 2018-2019 and annually thereafter, Arkansas will identify schools with one or more subgroups that meet the above definition of consistently underperforming for Targeted Support and Improvement. In addition, ADE provides a statistical report annually that is posted on the Informational Documents webpage under the column Business Rules and Statistics on the ADE website at https://dese.ade.arkansas.gov/Offices/public-school-accountability/every-student-succeeds-act-essa/-informational-documents (https://dese.ade.arkansas.gov/Offices/public-school-accountability/every-student-succeeds-act-essa/-informational-documents).

# Arkansas Identifies schools in need of comprehensive support and improvement (CSI).

The ESSA law in Section 1111 (h)(1)(C)(i)(IV)(dd) requires states to identify schools for comprehensive support and Improvement (CSI). (1) All schools will be assigned to one of three grade spans based on each school's grade configuration. (2) Schools receiving Title I, Part A funds will be ranked by ESSA School Index score within their respective grade span. (3) Schools receiving Title I, Part A funds with ESSA School Index scores at or below the ESSA School Index score of the lowest five percent in each grade span will be identified as in need of comprehensive support and improvement. (4) Arkansas will identify schools in need of comprehensive support and improvement in 2018-2019 and every three years thereafter.

## Arkansas Identified schools can exit from comprehensive support and improvement.



2020-2021 LEA# 2502000

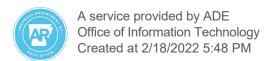
Section 1111 (h)(1)(C)(i)(VI) of the ESSA Law examines how identified schools can exit from comprehensive support and improvement. Arkansas exit criteria requires a school identified in need of comprehensive support and improvement to demonstrate continued progress by exhibiting an upward trend on the ESSA School Index for two or more years and meet or exceed the ESSA School Index score that initially led to identification (the 5% cut score). High schools will be exited from comprehensive support and improvement services after three years if the schools' four-year Adjusted Cohort Graduation Rate is greater than 66.667 percent.

# Arkansas schools that have been identified as additional targeted support schools can exit.

Beginning in 2018-2019 (and every three years thereafter), schools will be identified in need of additional targeted support. Arkansas's exit criteria requires the school to demonstrate continued progress by exhibiting an upward trend on the ESSA School Index for two or more years for each identified subgroup of students and meet or exceed the ESSA School Index score that initially led to identification (the 5% cut score).



| MODULE: Ac   | nievement             |                                  |                       |               |                   |           |                       |                       |       |       |           |                       |                                    |                       |       |       |           |                       |                                    |
|--|-----------------------|----------------------------------|-----------------------|---------------|-------------------|-----------|-----------------------|-----------------------|-------|-------|-----------|-----------------------|------------------------------------|-----------------------|-------|-------|-----------|-----------------------|------------------------------------|
|  |                       |                                  |                       |               |                   |           |                       |                       |       |       | 19-2020   |                       |                                    |                       |       | 202   | 20-2021   |                       |                                    |
|  | % Tested<br>2020-2021 | % Not<br>Tested<br>2020-<br>2021 | In Need<br>of Support | Close         | Ready             | Exceeding | Ready or<br>Exceeding | In Need<br>of Support | Close | Ready | Exceeding | Ready or<br>Exceeding | State Avg<br>Ready or<br>Exceeding | In Need<br>of Support | Close | Ready | Exceeding | Ready or<br>Exceeding | State Avg<br>Ready or<br>Exceeding |
| All Grades All   | Students F            | Reading                          |                       |               |                   |           |                       |                       |       |       |           |                       |                                    |                       |       |       |           |                       |                                    |
| All Students Percentage of Students  |                       |                                  | 20.47                 | 23.73         | 28.44             | 27.36     | 55.80                 | CV                    | CV    | CV    | CV        | CV                    | CV                                 | 30.38                 | 19.62 | 27.69 | 22.31     | 50.00                 | 36.29                              |
| 3rd Grade En   | glish Langu           | age Arts                         | (ELA)                 |               |                   |           |                       |                       |       |       |           |                       |                                    |                       |       |       |           |                       |                                    |
| All Students Percentage of Students  | >95%                  | <5%                              | 27.03                 | 14.86         | 14.86             | 43.24     | 58.11                 | CV                    | CV    | CV    | CV        | CV                    | CV                                 | 42.31                 | RV    | RV    | 21.15     | 36.54                 | 30.22                              |
| All Students Nur   | nber of Stude         | nts                              | 20                    | 11            | 11                | 32        | 43                    | CV                    | CV    | CV    | CV        | CV                    |                                    | 22                    | RV    | RV    | 11        | 19                    |                                    |
| African<br>American  |                       |                                  |                       |               |                   |           |                       | CV                    | CV    | CV    | CV        | CV                    | CV                                 |                       |       |       |           |                       |                                    |
| Hispanic   | N<10                  | N<10                             | N<10                  | N<10          | N<10              | N<10      | N<10                  | CV                    | CV    | CV    | CV        | CV                    | CV                                 | N<10                  | N<10  | N<10  | N<10      | N<10                  | 24.26                              |
| Caucasian  | >95%                  | <5%                              | 26.09                 | 14.49         | 14.49             | 44.93     | 59.42                 | CV                    | CV    | CV    | CV        | CV                    | CV                                 | 38.78                 | RV    | RV    | 22.45     | 38.78                 | 36.83                              |
| Economically<br>Disadvantaged  | >95%                  | <5%                              | 35.42                 | RV            | RV                | 29.17     | 45.83                 | CV                    | CV    | CV    | CV        | CV                    | CV                                 | 44.44                 | 27.78 | RV    | RV        | 27.78                 | 21.71                              |
| Non-<br>Economically<br>Disadvantaged  | >95%                  | <5%                              | RV                    | RV            | 11.54             | 69.23     | 80.77                 | CV                    | CV    | CV    | CV        | CV                    | CV                                 | RV                    | RV    | 25.00 | 31.25     | 56.25                 | 47.05                              |
| Students with<br>Disabilities  | >95%                  | <5%                              | RV                    | RV            | 18.75             | 12.50     | 31.25                 | CV                    | CV    | CV    | CV        | CV                    | CV                                 | RV                    | RV    | 26.67 | 6.67      | 33.33                 | 10.00                              |
| Students<br>without<br>Disabilities  | >95%                  | <5%                              | 18.97                 | RV            | RV                | 51.72     | 65.52                 | CV                    | CV    | CV    | CV        | CV                    | CV                                 | 35.14                 | RV    | RV    | 27.03     | 37.84                 | 33.92                              |
| Students with th<br>Number (Percer   | -                     | ant cogniti                      | ive disabilities      | who take an a | alternate asses   | ssment:   | RV (RV %)             |                       |       |       |           |                       | CV (CV %)                          |                       |       |       |           |                       | RV (RV %)                          |
| Current<br>English<br>Learners (EL)  |                       |                                  |                       |               |                   |           |                       | CV                    | CV    | CV    | CV        | CV                    | CV                                 |                       |       |       |           |                       |                                    |
| Non-English<br>Learners<br>(includes<br>Former EL<br>Monitored 1-4<br>years) | >95%                  | <5%                              | 27.03                 | 14.86         | 14.86             | 43.24     | 58.11                 | CV                    | CV    | CV    | CV        | CV                    | CV                                 | 42.31                 | RV    | RV    | 21.15     | 36.54                 | 31.14                              |
| Former<br>English<br>Learner<br>(Monitored 1-4<br>years)                     |                       |                                  |                       |               |                   |           |                       | CV                    | CV    | CV    | CV        | CV                    | CV                                 |                       |       |       |           |                       |                                    |
| Recently Arrived<br>(Percent)  | l English Lear        | ners (RAEI                       | L) Excluded fro       | m Accountab   | ility Indicators: | Number    | RV (RV %)             |                       |       |       |           |                       | ( %)                               |                       |       |       |           |                       | RV (RV %)                          |
| Homeless   | N<10                  | N<10                             | N<10                  | N<10          | N<10              | N<10      | N<10                  | CV                    | CV    | CV    | CV        | CV                    | CV                                 | N<10                  | N<10  | N<10  | N<10      | N<10                  | 16.43                              |
| Children in<br>Foster Care   | N<10                  | N<10                             | N<10                  | N<10          | N<10              | N<10      | N<10                  | CV                    | CV    | CV    | CV        | CV                    | CV                                 | N<10                  | N<10  | N<10  | N<10      | N<10                  | 21.38                              |

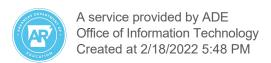




|  |                    |                                  |                       |       | 2018-2019 |           |                       |                    |       | 201   | 19-2020   |                       |                                    |                       |       | 202   | 0-2021    |                       |                                    |
|--|--------------------|----------------------------------|-----------------------|-------|-----------|-----------|-----------------------|--------------------|-------|-------|-----------|-----------------------|------------------------------------|-----------------------|-------|-------|-----------|-----------------------|------------------------------------|
|  | % Tested 2020-2021 | % Not<br>Tested<br>2020-<br>2021 | In Need<br>of Support | Close | Ready     | Exceeding | Ready or<br>Exceeding | In Need of Support | Close | Ready | Exceeding | Ready or<br>Exceeding | State Avg<br>Ready or<br>Exceeding | In Need<br>of Support | Close | Ready | Exceeding | Ready or<br>Exceeding | State Avg<br>Ready or<br>Exceeding |
| Children with<br>Parent that is<br>Military<br>Connected | N<10               | N<10                             | N<10                  | N<10  | N<10      | N<10      | N<10                  | CV                 | CV    | CV    | CV        | CV                    | CV                                 | N<10                  | N<10  | N<10  | N<10      | N<10                  | 42.74                              |
| Gifted and<br>Talented                                   | N<10               | N<10                             | N<10                  | N<10  | N<10      | N<10      | N<10                  | CV                 | CV    | CV    | CV        | CV                    | CV                                 | N<10                  | N<10  | N<10  | N<10      | N<10                  | 82.65                              |
| Female<br>Students                                       | >95%               | <5%                              | RV                    | RV    | 11.11     | 52.78     | 63.89                 | CV                 | CV    | CV    | CV        | CV                    | CV                                 | RV                    | RV    | 21.05 | 21.05     | 42.11                 | 34.76                              |
| Male Students  | >95%               | <5%                              | 34.21                 | RV    | RV        | 34.21     | 52.63                 | CV                 | CV    | CV    | CV        | CV                    | CV                                 | 42.42                 | RV    | RV    | 21.21     | 33.33                 | 26.02                              |
| Migrant  |                    |                                  |                       |       |           |           |                       | CV                 | CV    | CV    | CV        | CV                    | CV                                 |                       |       |       |           |                       |                                    |



| MODULE: Acr  | nevement           |                                  |                       |               |                   |           |                       |                       |       |       |           |                       |                                    |                       |       |       |           |                       |                                    |
|--|--------------------|----------------------------------|-----------------------|---------------|-------------------|-----------|-----------------------|-----------------------|-------|-------|-----------|-----------------------|------------------------------------|-----------------------|-------|-------|-----------|-----------------------|------------------------------------|
|  |                    |                                  |                       |               |                   |           |                       |                       |       | 201   | 9-2020    |                       |                                    |                       |       | 202   | 20-2021   |                       |                                    |
|  | % Tested 2020-2021 | % Not<br>Tested<br>2020-<br>2021 | In Need<br>of Support | Close         | Ready             | Exceeding | Ready or<br>Exceeding | In Need<br>of Support | Close | Ready | Exceeding | Ready or<br>Exceeding | State Avg<br>Ready or<br>Exceeding | In Need<br>of Support | Close | Ready | Exceeding | Ready or<br>Exceeding | State Avg<br>Ready or<br>Exceeding |
| 3rd Grade Mat  | thematics          |                                  |                       |               |                   |           |                       |                       |       |       |           |                       |                                    |                       |       |       |           |                       |                                    |
| All Students<br>Percentage of<br>Students                                    | >95%               | <5%                              | RV                    | RV            | 32.43             | 40.54     | 72.97                 | CV                    | CV    | CV    | CV        | CV                    | CV                                 | RV                    | 32.69 | 32.69 | RV        | 48.08                 | 48.37                              |
| All Students Num   | nber of Stude      | nts                              | RV                    | RV            | 24                | 30        | 54                    | CV                    | CV    | CV    | CV        | CV                    |                                    | RV                    | 17    | 17    | RV        | 25                    |                                    |
| African<br>American  |                    |                                  |                       |               |                   |           |                       | CV                    | CV    | CV    | CV        | CV                    | CV                                 |                       |       |       |           |                       |                                    |
| Hispanic   | N<10               | N<10                             | N<10                  | N<10          | N<10              | N<10      | N<10                  | CV                    | CV    | CV    | CV        | CV                    | CV                                 | N<10                  | N<10  | N<10  | N<10      | N<10                  | 40.28                              |
| Caucasian  | >95%               | <5%                              | RV                    | RV            | 34.78             | 40.58     | 75.36                 | CV                    | CV    | CV    | CV        | CV                    | CV                                 | RV                    | 34.69 | 32.65 | RV        | 48.98                 | 57.79                              |
| Economically<br>Disadvantaged  | >95%               | <5%                              | RV                    | RV            | 35.42             | 29.17     | 64.58                 | CV                    | CV    | CV    | CV        | CV                    | CV                                 | RV                    | 30.56 | 33.33 | RV        | 47.22                 | 38.64                              |
| Non-<br>Economically<br>Disadvantaged  | >95%               | <5%                              | RV                    | RV            | 26.92             | 61.54     | 88.46                 | CV                    | CV    | CV    | CV        | CV                    | CV                                 | RV                    | RV    | 31.25 | 18.75     | 50.00                 | 67.63                              |
| Students with<br>Disabilities  | >95%               | <5%                              | RV                    | RV            | 25.00             | <5%       | 25.00                 | CV                    | CV    | CV    | CV        | CV                    | CV                                 | RV                    | RV    | 20.00 | 13.33     | 33.33                 | 17.21                              |
| Students<br>without<br>Disabilities  | >95%               | <5%                              | RV                    | RV            | 34.48             | 51.72     | 86.21                 | CV                    | CV    | CV    | CV        | CV                    | CV                                 | RV                    | 29.73 | 37.84 | RV        | 54.05                 | 54.08                              |
| Students with the<br>Number (Percent   | •                  | ant cogniti                      | ve disabilities v     | who take an a | alternate asses   | ssment:   | RV (RV %)             |                       |       |       |           |                       | CV (CV %)                          |                       |       |       |           |                       | RV (RV %)                          |
| Current<br>English<br>Learners (EL)  |                    |                                  |                       |               |                   |           |                       | CV                    | CV    | CV    | CV        | CV                    | CV                                 |                       |       |       |           |                       |                                    |
| Non-English<br>Learners<br>(includes<br>Former EL<br>Monitored 1-4<br>years) | >95%               | <5%                              | RV                    | RV            | 32.43             | 40.54     | 72.97                 | CV                    | CV    | CV    | CV        | CV                    | CV                                 | RV                    | 32.69 | 32.69 | RV        | 48.08                 | 49.56                              |
| Former<br>English<br>Learner<br>(Monitored 1-4<br>years)                     |                    |                                  |                       |               |                   |           |                       | CV                    | cv    | CV    | CV        | CV                    | CV                                 |                       |       |       |           |                       |                                    |
| Recently Arrived (Percent)   | English Lear       | ners (RAEI                       | _) Excluded fro       | m Accountab   | ility Indicators: | Number    | RV (RV %)             |                       |       |       |           |                       | ( %)                               |                       |       |       |           |                       | RV (RV %)                          |
| Homeless   | N<10               | N<10                             | N<10                  | N<10          | N<10              | N<10      | N<10                  | CV                    | CV    | CV    | CV        | CV                    | CV                                 | N<10                  | N<10  | N<10  | N<10      | N<10                  | 31.99                              |
| Children in<br>Foster Care   | N<10               | N<10                             | N<10                  | N<10          | N<10              | N<10      | N<10                  | CV                    | CV    | CV    | CV        | CV                    | CV                                 | N<10                  | N<10  | N<10  | N<10      | N<10                  | 35.85                              |
| Children with<br>Parent that is<br>Military<br>Connected                     | N<10               | N<10                             | N<10                  | N<10          | N<10              | N<10      | N<10                  | CV                    | CV    | CV    | CV        | CV                    | CV                                 | N<10                  | N<10  | N<10  | N<10      | N<10                  | 64.43                              |






|                        |                    |                                  |                       |       | 2018-2019 |           |                       |                       |       | 201   | 9-2020    |                       |                                    |                       |       | 202   | 0-2021    |                       |                                    |
|------------------------|--------------------|----------------------------------|-----------------------|-------|-----------|-----------|-----------------------|-----------------------|-------|-------|-----------|-----------------------|------------------------------------|-----------------------|-------|-------|-----------|-----------------------|------------------------------------|
|                        | % Tested 2020-2021 | % Not<br>Tested<br>2020-<br>2021 | In Need<br>of Support | Close | Ready     | Exceeding | Ready or<br>Exceeding | In Need<br>of Support | Close | Ready | Exceeding | Ready or<br>Exceeding | State Avg<br>Ready or<br>Exceeding | In Need<br>of Support | Close | Ready | Exceeding | Ready or<br>Exceeding | State Avg<br>Ready or<br>Exceeding |
| Gifted and<br>Talented | N<10               | N<10                             | N<10                  | N<10  | N<10      | N<10      | N<10                  | CV                    | CV    | CV    | CV        | CV                    | CV                                 | N<10                  | N<10  | N<10  | N<10      | N<10                  | 93.97                              |
| Female<br>Students     | >95%               | <5%                              | RV                    | RV    | 30.56     | 47.22     | 77.78                 | CV                    | CV    | CV    | CV        | CV                    | CV                                 | RV                    | RV    | 42.11 | 10.53     | 52.63                 | 48.87                              |
| Male Students          | >95%               | <5%                              | RV                    | RV    | 34.21     | 34.21     | 68.42                 | CV                    | CV    | CV    | CV        | CV                    | CV                                 | RV                    | 36.36 | RV    | 18.18     | 45.45                 | 47.91                              |
| Migrant                |                    |                                  |                       |       |           |           |                       | CV                    | CV    | CV    | CV        | CV                    | CV                                 |                       |       |       |           |                       |                                    |



| MODULE: Ac   | hievement             |                                  |                       |               |                   |           |                       |                       |       |       |           |                       |                                    |                       |       |       |           |                       |                                    |
|--|-----------------------|----------------------------------|-----------------------|---------------|-------------------|-----------|-----------------------|-----------------------|-------|-------|-----------|-----------------------|------------------------------------|-----------------------|-------|-------|-----------|-----------------------|------------------------------------|
|  |                       |                                  |                       |               | 2018-2019         |           |                       |                       |       | 201   | 9-2020    |                       |                                    |                       |       | 202   | 0-2021    |                       |                                    |
|  | % Tested<br>2020-2021 | % Not<br>Tested<br>2020-<br>2021 | In Need<br>of Support | Close         | Ready             | Exceeding | Ready or<br>Exceeding | In Need<br>of Support | Close | Ready | Exceeding | Ready or<br>Exceeding | State Avg<br>Ready or<br>Exceeding | In Need<br>of Support | Close | Ready | Exceeding | Ready or<br>Exceeding | State Avg<br>Ready or<br>Exceeding |
| 3rd Grade Sci  | ence                  |                                  |                       |               |                   |           |                       |                       |       |       |           |                       |                                    |                       |       |       |           |                       |                                    |
| All Students Percentage of Students  | >95%                  | <5%                              | 29.73                 | 21.62         | 13.51             | 35.14     | 48.65                 | CV                    | CV    | CV    | CV        | CV                    | CV                                 | 44.23                 | 21.15 | RV    | RV        | 34.62                 | 31.63                              |
| All Students Nur   | nber of Stude         | nts                              | 22                    | 16            | 10                | 26        | 36                    | CV                    | CV    | CV    | CV        | CV                    |                                    | 23                    | 11    | RV    | RV        | 18                    |                                    |
| African<br>American  |                       |                                  |                       |               |                   |           |                       | CV                    | CV    | CV    | CV        | CV                    | CV                                 |                       |       |       |           |                       |                                    |
| Hispanic   | N<10                  | N<10                             | N<10                  | N<10          | N<10              | N<10      | N<10                  | CV                    | CV    | CV    | CV        | CV                    | CV                                 | N<10                  | N<10  | N<10  | N<10      | N<10                  | 21.77                              |
| Caucasian  | >95%                  | <5%                              | 26.09                 | 23.19         | 14.49             | 36.23     | 50.72                 | CV                    | CV    | CV    | CV        | CV                    | CV                                 | 40.82                 | 22.45 | RV    | RV        | 36.73                 | 40.42                              |
| Economically<br>Disadvantaged  | >95%                  | <5%                              | 39.58                 | RV            | RV                | 31.25     | 37.50                 | CV                    | CV    | CV    | CV        | CV                    | CV                                 | 47.22                 | RV    | RV    | 19.44     | 27.78                 | 22.87                              |
| Non-<br>Economically<br>Disadvantaged  | >95%                  | <5%                              | RV                    | RV            | 26.92             | 42.31     | 69.23                 | CV                    | CV    | CV    | CV        | CV                    | CV                                 | RV                    | RV    | 31.25 | 18.75     | 50.00                 | 48.94                              |
| Students with<br>Disabilities  | >95%                  | <5%                              | RV                    | RV            | 6.25              | 18.75     | 25.00                 | CV                    | CV    | CV    | CV        | CV                    | CV                                 | RV                    | RV    | 6.67  | 13.33     | 20.00                 | 11.17                              |
| Students<br>without<br>Disabilities  | >95%                  | <5%                              | RV                    | 25.86         | RV                | 39.66     | 55.17                 | CV                    | CV    | CV    | CV        | CV                    | CV                                 | 40.54                 | RV    | RV    | 21.62     | 40.54                 | 35.37                              |
| Students with the<br>Number (Percen  | -                     | cant cogniti                     | ive disabilities      | who take an a | alternate asses   | ssment:   | RV (RV %)             |                       |       |       |           |                       | CV (CV %)                          |                       |       |       |           |                       | RV (RV %)                          |
| Current<br>English<br>Learners (EL)  |                       |                                  |                       |               |                   |           |                       | CV                    | CV    | CV    | CV        | CV                    | CV                                 |                       |       |       |           |                       |                                    |
| Non-English<br>Learners<br>(includes<br>Former EL<br>Monitored 1-4<br>years) | >95%                  | <5%                              | 29.73                 | 21.62         | 13.51             | 35.14     | 48.65                 | CV                    | CV    | CV    | CV        | CV                    | CV                                 | 44.23                 | 21.15 | RV    | RV        | 34.62                 | 33.24                              |
| Former<br>English<br>Learner<br>(Monitored 1-4<br>years)                     |                       |                                  |                       |               |                   |           |                       | CV                    | CV    | CV    | CV        | CV                    | CV                                 |                       |       |       |           |                       |                                    |
| Recently Arrived (Percent)   | English Lear          | ners (RAEI                       | L) Excluded fro       | om Accountab  | ility Indicators: | Number    | RV (RV %)             |                       |       |       |           |                       | ( %)                               |                       |       |       |           |                       | RV (RV %)                          |
| Homeless   | N<10                  | N<10                             | N<10                  | N<10          | N<10              | N<10      | N<10                  | CV                    | CV    | CV    | CV        | CV                    | CV                                 | N<10                  | N<10  | N<10  | N<10      | N<10                  | 18.54                              |
| Children in<br>Foster Care   | N<10                  | N<10                             | N<10                  | N<10          | N<10              | N<10      | N<10                  | CV                    | CV    | CV    | CV        | CV                    | CV                                 | N<10                  | N<10  | N<10  | N<10      | N<10                  | 20.25                              |
| Children with<br>Parent that is<br>Military<br>Connected                     | N<10                  | N<10                             | N<10                  | N<10          | N<10              | N<10      | N<10                  | CV                    | CV    | CV    | CV        | CV                    | CV                                 | N<10                  | N<10  | N<10  | N<10      | N<10                  | 45.73                              |





|                        |                    |                                  |                       |       | 2018-2019 |           |                       |                       |       | 201   | 9-2020    |                       |                                    |                       |       | 202   | 0-2021    |                       |                                    |
|------------------------|--------------------|----------------------------------|-----------------------|-------|-----------|-----------|-----------------------|-----------------------|-------|-------|-----------|-----------------------|------------------------------------|-----------------------|-------|-------|-----------|-----------------------|------------------------------------|
|                        | % Tested 2020-2021 | % Not<br>Tested<br>2020-<br>2021 | In Need<br>of Support | Close | Ready     | Exceeding | Ready or<br>Exceeding | In Need<br>of Support | Close | Ready | Exceeding | Ready or<br>Exceeding | State Avg<br>Ready or<br>Exceeding | In Need<br>of Support | Close | Ready | Exceeding | Ready or<br>Exceeding | State Avg<br>Ready or<br>Exceeding |
| Gifted and<br>Talented | N<10               | N<10                             | N<10                  | N<10  | N<10      | N<10      | N<10                  | CV                    | CV    | CV    | CV        | CV                    | CV                                 | N<10                  | N<10  | N<10  | N<10      | N<10                  | 84.43                              |
| Female<br>Students     | >95%               | <5%                              | RV                    | 27.78 | RV        | 33.33     | 55.56                 | CV                    | CV    | CV    | CV        | CV                    | CV                                 | RV                    | RV    | 26.32 | 10.53     | 36.84                 | 31.03                              |
| Male Students          | >95%               | <5%                              | 42.11                 | RV    | RV        | 36.84     | 42.11                 | CV                    | CV    | CV    | CV        | CV                    | CV                                 | 45.45                 | RV    | RV    | 24.24     | 33.33                 | 32.19                              |
| Migrant                |                    |                                  |                       |       |           |           |                       | CV                    | CV    | CV    | CV        | CV                    | CV                                 |                       |       |       |           |                       |                                    |



| MODULE: Ach  | hievement             |                                  |                       |               |                    |           |                       |                       |       |       |           |                       |                                    |                       |       |       |           |                       |                                    |
|--|-----------------------|----------------------------------|-----------------------|---------------|--------------------|-----------|-----------------------|-----------------------|-------|-------|-----------|-----------------------|------------------------------------|-----------------------|-------|-------|-----------|-----------------------|------------------------------------|
|  |                       |                                  |                       |               |                    |           |                       |                       |       |       | 19-2020   |                       |                                    |                       |       | 202   | 0-2021    |                       |                                    |
|  | % Tested<br>2020-2021 | % Not<br>Tested<br>2020-<br>2021 | In Need<br>of Support | Close         | Ready              | Exceeding | Ready or<br>Exceeding | In Need<br>of Support | Close | Ready | Exceeding | Ready or<br>Exceeding | State Avg<br>Ready or<br>Exceeding | In Need<br>of Support | Close | Ready | Exceeding | Ready or<br>Exceeding | State Avg<br>Ready or<br>Exceeding |
| 4th Grade Eng  | glish Langu           | age Arts                         | (ELA)                 |               |                    |           |                       |                       |       |       |           |                       |                                    |                       |       |       |           |                       |                                    |
| All Students Percentage of Students  | >95%                  | <5%                              | 26.67                 | RV            | RV                 | 35.00     | 50.00                 | CV                    | CV    | CV    | CV        | CV                    | CV                                 | 24.59                 | RV    | RV    | 37.70     | 52.46                 | 36.18                              |
| All Students Num   | nber of Stude         | nts                              | 16                    | RV            | RV                 | 21        | 30                    | CV                    | CV    | CV    | CV        | CV                    |                                    | 15                    | RV    | RV    | 23        | 32                    |                                    |
| African<br>American  |                       |                                  |                       |               |                    |           |                       | CV                    | CV    | CV    | CV        | CV                    | CV                                 |                       |       |       |           |                       |                                    |
| Hispanic   | N<10                  | N<10                             |                       |               |                    |           |                       | CV                    | CV    | CV    | CV        | CV                    | CV                                 | N<10                  | N<10  | N<10  | N<10      | N<10                  | 29.11                              |
| Caucasian  | >95%                  | <5%                              | 27.12                 | RV            | RV                 | 35.59     | 50.85                 | CV                    | CV    | CV    | CV        | CV                    | CV                                 | RV                    | 24.14 | RV    | 36.21     | 51.72                 | 44.56                              |
| Economically<br>Disadvantaged  | >95%                  | <5%                              | 30.23                 | RV            | RV                 | 32.56     | 44.19                 | CV                    | CV    | CV    | CV        | CV                    | CV                                 | 30.95                 | RV    | RV    | 28.57     | 40.48                 | 26.52                              |
| Non-<br>Economically<br>Disadvantaged  | >95%                  | <5%                              | RV                    | RV            | 23.53              | 41.18     | 64.71                 | CV                    | CV    | CV    | CV        | CV                    | CV                                 | RV                    | RV    | 21.05 | 57.89     | 78.95                 | 54.90                              |
| Students with<br>Disabilities  | >95%                  | <5%                              | N<10                  | N<10          | N<10               | N<10      | N<10                  | CV                    | CV    | CV    | CV        | CV                    | CV                                 | RV                    | RV    | <5%   | 15.38     | 15.38                 | 8.09                               |
| Students<br>without<br>Disabilities  | >95%                  | <5%                              | RV                    | 25.49         | RV                 | 39.22     | 54.90                 | CV                    | CV    | CV    | CV        | CV                    | CV                                 | RV                    | 25.00 | RV    | 43.75     | 62.50                 | 41.16                              |
| Students with the  |                       | ant cogniti                      | ve disabilities       | who take an a | alternate asses    | ssment:   | RV (RV %)             |                       |       |       |           |                       | CV (CV %)                          |                       |       |       |           |                       | RV (RV %)                          |
| Current<br>English<br>Learners (EL)  |                       |                                  |                       |               |                    |           |                       | CV                    | CV    | CV    | CV        | CV                    | CV                                 |                       |       |       |           |                       |                                    |
| Non-English<br>Learners<br>(includes<br>Former EL<br>Monitored 1-4<br>years) | >95%                  | <5%                              | 26.67                 | RV            | RV                 | 35.00     | 50.00                 | CV                    | CV    | CV    | CV        | cv                    | CV                                 | 24.59                 | RV    | RV    | 37.70     | 52.46                 | 37.65                              |
| Former<br>English<br>Learner<br>(Monitored 1-4<br>years)                     |                       |                                  |                       |               |                    |           |                       | CV                    | CV    | CV    | CV        | CV                    | CV                                 |                       |       |       |           |                       |                                    |
| Recently Arrived (Percent)   | English Lear          | ners (RAEL                       | .) Excluded fro       | om Accountab  | oility Indicators: | : Number  | RV (RV %)             |                       |       |       |           |                       | ( %)                               |                       |       |       |           |                       | RV (RV %)                          |
| Homeless   | N<10                  | N<10                             | N<10                  | N<10          | N<10               | N<10      | N<10                  | CV                    | CV    | CV    | CV        | CV                    | CV                                 | N<10                  | N<10  | N<10  | N<10      | N<10                  | 22.18                              |
| Children in<br>Foster Care   |                       |                                  | N<10                  | N<10          | N<10               | N<10      | N<10                  | CV                    | CV    | CV    | CV        | CV                    | CV                                 |                       |       |       |           |                       |                                    |
| Children with<br>Parent that is<br>Military<br>Connected                     |                       |                                  |                       |               |                    |           |                       | CV                    | CV    | CV    | CV        | CV                    | CV                                 |                       |       |       |           |                       |                                    |



|                        |                    |                                  |                       |       | 2018-2019 |           |                       |                       |       | 201   | 9-2020    |                       |                                    |                       |       | 202   | 0-2021    |                       |                                    |
|------------------------|--------------------|----------------------------------|-----------------------|-------|-----------|-----------|-----------------------|-----------------------|-------|-------|-----------|-----------------------|------------------------------------|-----------------------|-------|-------|-----------|-----------------------|------------------------------------|
|                        | % Tested 2020-2021 | % Not<br>Tested<br>2020-<br>2021 | In Need<br>of Support | Close | Ready     | Exceeding | Ready or<br>Exceeding | In Need<br>of Support | Close | Ready | Exceeding | Ready or<br>Exceeding | State Avg<br>Ready or<br>Exceeding | In Need<br>of Support | Close | Ready | Exceeding | Ready or<br>Exceeding | State Avg<br>Ready or<br>Exceeding |
| Gifted and<br>Talented | N<10               | N<10                             | N<10                  | N<10  | N<10      | N<10      | N<10                  | CV                    | CV    | CV    | CV        | CV                    | CV                                 | N<10                  | N<10  | N<10  | N<10      | N<10                  | 84.87                              |
| Female<br>Students     | >95%               | <5%                              | RV                    | RV    | 21.74     | 30.43     | 52.17                 | CV                    | CV    | CV    | CV        | CV                    | CV                                 | RV                    | RV    | 12.90 | 45.16     | 58.06                 | 40.72                              |
| Male Students          | >95%               | <5%                              | 35.14                 | RV    | RV        | 37.84     | 48.65                 | CV                    | CV    | CV    | CV        | CV                    | CV                                 | 33.33                 | RV    | RV    | 30.00     | 46.67                 | 31.85                              |
| Migrant                |                    |                                  |                       |       |           |           |                       | CV                    | CV    | CV    | CV        | CV                    | CV                                 |                       |       |       |           |                       |                                    |



| MODULE: Act  | nevement           |                                  |                       |               |                   |           |                       |                       |       |       |           |                       |                                    |                       |       |       |           |                       |                                    |
|--|--------------------|----------------------------------|-----------------------|---------------|-------------------|-----------|-----------------------|-----------------------|-------|-------|-----------|-----------------------|------------------------------------|-----------------------|-------|-------|-----------|-----------------------|------------------------------------|
|  |                    |                                  |                       |               |                   |           |                       |                       |       | 20    | 19-2020   |                       |                                    |                       |       | 202   | 20-2021   |                       |                                    |
|  | % Tested 2020-2021 | % Not<br>Tested<br>2020-<br>2021 | In Need<br>of Support | Close         | Ready             | Exceeding | Ready or<br>Exceeding | In Need<br>of Support | Close | Ready | Exceeding | Ready or<br>Exceeding | State Avg<br>Ready or<br>Exceeding | In Need<br>of Support | Close | Ready | Exceeding | Ready or<br>Exceeding | State Avg<br>Ready or<br>Exceeding |
| 4th Grade Mat  | thematics          |                                  |                       |               |                   |           |                       |                       |       |       |           |                       |                                    |                       |       |       |           |                       |                                    |
| All Students<br>Percentage of<br>Students                                    | >95%               | <5%                              | RV                    | 28.33         | 48.33             | RV        | 63.33                 | CV                    | CV    | CV    | CV        | CV                    | CV                                 | RV                    | 34.43 | 40.98 | RV        | 57.38                 | 42.78                              |
| All Students Nun   | nber of Stude      | nts                              | RV                    | 17            | 29                | RV        | 38                    | CV                    | CV    | CV    | CV        | CV                    |                                    | RV                    | 21    | 25    | RV        | 35                    |                                    |
| African<br>American  |                    |                                  |                       |               |                   |           |                       | CV                    | CV    | CV    | CV        | CV                    | CV                                 |                       |       |       |           |                       |                                    |
| Hispanic   | N<10               | N<10                             |                       |               |                   |           |                       | CV                    | CV    | CV    | CV        | CV                    | CV                                 | N<10                  | N<10  | N<10  | N<10      | N<10                  | 39.99                              |
| Caucasian  | >95%               | <5%                              | RV                    | 27.12         | 49.15             | RV        | 64.41                 | CV                    | CV    | CV    | CV        | CV                    | CV                                 | RV                    | 36.21 | 39.66 | RV        | 56.90                 | 51.81                              |
| Economically<br>Disadvantaged  | >95%               | <5%                              | RV                    | 27.91         | 53.49             | RV        | 62.79                 | CV                    | CV    | CV    | CV        | CV                    | CV                                 | RV                    | 40.48 | 35.71 | RV        | 47.62                 | 32.80                              |
| Non-<br>Economically<br>Disadvantaged  | >95%               | <5%                              | RV                    | RV            | 35.29             | 29.41     | 64.71                 | CV                    | CV    | CV    | CV        | CV                    | CV                                 | RV                    | RV    | 52.63 | 26.32     | 78.95                 | 62.14                              |
| Students with<br>Disabilities  | >95%               | <5%                              | N<10                  | N<10          | N<10              | N<10      | N<10                  | CV                    | CV    | CV    | CV        | CV                    | CV                                 | RV                    | RV    | 15.38 | 7.69      | 23.08                 | 14.08                              |
| Students<br>without<br>Disabilities  | >95%               | <5%                              | RV                    | 25.49         | 54.90             | RV        | 72.55                 | CV                    | CV    | CV    | CV        | CV                    | CV                                 | RV                    | 31.25 | 47.92 | RV        | 66.67                 | 47.87                              |
| Students with the Number (Percen   | •                  | cant cogniti                     | ve disabilities       | who take an a | alternate asses   | ssment:   | RV (RV %)             |                       |       |       |           |                       | CV (CV %)                          |                       |       |       |           |                       | RV (RV %)                          |
| Current<br>English<br>Learners (EL)  |                    |                                  |                       |               |                   |           |                       | CV                    | CV    | CV    | CV        | CV                    | CV                                 |                       |       |       |           |                       |                                    |
| Non-English<br>Learners<br>(includes<br>Former EL<br>Monitored 1-4<br>years) | >95%               | <5%                              | RV                    | 28.33         | 48.33             | RV        | 63.33                 | CV                    | CV    | CV    | CV        | CV                    | CV                                 | RV                    | 34.43 | 40.98 | RV        | 57.38                 | 43.39                              |
| Former<br>English<br>Learner<br>(Monitored 1-4<br>years)                     |                    |                                  |                       |               |                   |           |                       | CV                    | cv    | CV    | CV        | CV                    | CV                                 |                       |       |       |           |                       |                                    |
| Recently Arrived (Percent)   | English Lear       | ners (RAEI                       | L) Excluded fro       | m Accountab   | ility Indicators: | : Number  | RV (RV %)             |                       |       |       |           |                       | ( %)                               |                       |       |       |           |                       | RV (RV %)                          |
| Homeless   | N<10               | N<10                             | N<10                  | N<10          | N<10              | N<10      | N<10                  | CV                    | CV    | CV    | CV        | CV                    | CV                                 | N<10                  | N<10  | N<10  | N<10      | N<10                  | 30.80                              |
| Children in<br>Foster Care   |                    |                                  | N<10                  | N<10          | N<10              | N<10      | N<10                  | CV                    | CV    | CV    | CV        | CV                    | CV                                 |                       |       |       |           |                       |                                    |
| Children with<br>Parent that is<br>Military<br>Connected                     |                    |                                  |                       |               |                   |           |                       | CV                    | CV    | CV    | CV        | CV                    | CV                                 |                       |       |       |           |                       |                                    |



|                        |                    |                                  |                       |       | 2018-2019 |           |                       |                       |       | 201   | 9-2020    |                       |                                    |                       |       | 202   | 0-2021    |                       |                                    |
|------------------------|--------------------|----------------------------------|-----------------------|-------|-----------|-----------|-----------------------|-----------------------|-------|-------|-----------|-----------------------|------------------------------------|-----------------------|-------|-------|-----------|-----------------------|------------------------------------|
|                        | % Tested 2020-2021 | % Not<br>Tested<br>2020-<br>2021 | In Need<br>of Support | Close | Ready     | Exceeding | Ready or<br>Exceeding | In Need<br>of Support | Close | Ready | Exceeding | Ready or<br>Exceeding | State Avg<br>Ready or<br>Exceeding | In Need<br>of Support | Close | Ready | Exceeding | Ready or<br>Exceeding | State Avg<br>Ready or<br>Exceeding |
| Gifted and<br>Talented | N<10               | N<10                             | N<10                  | N<10  | N<10      | N<10      | N<10                  | CV                    | CV    | CV    | CV        | CV                    | CV                                 | N<10                  | N<10  | N<10  | N<10      | N<10                  | 86.22                              |
| Female<br>Students     | >95%               | <5%                              | RV                    | RV    | 56.52     | 8.70      | 65.22                 | CV                    | CV    | CV    | CV        | CV                    | CV                                 | RV                    | 32.26 | 54.84 | RV        | 64.52                 | 41.41                              |
| Male Students          | >95%               | <5%                              | RV                    | 27.03 | 43.24     | RV        | 62.16                 | CV                    | CV    | CV    | CV        | CV                    | CV                                 | RV                    | 36.67 | RV    | 23.33     | 50.00                 | 44.09                              |
| Migrant                |                    |                                  |                       |       |           |           |                       | CV                    | CV    | CV    | CV        | CV                    | CV                                 |                       |       |       |           |                       |                                    |



| MODULE: Ach  | nievement          |                                  |                       |               |                   |           |                       |                       |       |       |           |                       |                                    |                       |       |       |           |                       |                                    |
|--|--------------------|----------------------------------|-----------------------|---------------|-------------------|-----------|-----------------------|-----------------------|-------|-------|-----------|-----------------------|------------------------------------|-----------------------|-------|-------|-----------|-----------------------|------------------------------------|
|  |                    |                                  |                       |               |                   |           |                       |                       |       | 201   | 19-2020   |                       |                                    |                       |       | 202   | 0-2021    |                       |                                    |
|  | % Tested 2020-2021 | % Not<br>Tested<br>2020-<br>2021 | In Need<br>of Support | Close         | Ready             | Exceeding | Ready or<br>Exceeding | In Need<br>of Support | Close | Ready | Exceeding | Ready or<br>Exceeding | State Avg<br>Ready or<br>Exceeding | In Need<br>of Support | Close | Ready | Exceeding | Ready or<br>Exceeding | State Avg<br>Ready or<br>Exceeding |
| 4th Grade Sci  | ence               |                                  |                       |               |                   |           |                       |                       |       |       |           |                       |                                    |                       |       |       |           |                       |                                    |
| All Students Percentage of Students  | >95%               | <5%                              | 26.67                 | RV            | 38.33             | RV        | 53.33                 | CV                    | CV    | CV    | CV        | CV                    | CV                                 | 29.51                 | 22.95 | 31.15 | 16.39     | 47.54                 | 36.33                              |
| All Students Num   | nber of Stude      | nts                              | 16                    | RV            | 23                | RV        | 32                    | CV                    | CV    | CV    | CV        | CV                    |                                    | 18                    | 14    | 19    | 10        | 29                    |                                    |
| African<br>American  |                    |                                  |                       |               |                   |           |                       | CV                    | CV    | CV    | CV        | CV                    | CV                                 |                       |       |       |           |                       |                                    |
| Hispanic   | N<10               | N<10                             |                       |               |                   |           |                       | CV                    | CV    | CV    | CV        | CV                    | CV                                 | N<10                  | N<10  | N<10  | N<10      | N<10                  | 27.72                              |
| Caucasian  | >95%               | <5%                              | 27.12                 | RV            | 38.98             | RV        | 54.24                 | CV                    | CV    | CV    | CV        | CV                    | CV                                 | 29.31                 | 22.41 | 31.03 | 17.24     | 48.28                 | 45.81                              |
| Economically<br>Disadvantaged  | >95%               | <5%                              | 30.23                 | RV            | 39.53             | RV        | 46.51                 | CV                    | CV    | CV    | CV        | CV                    | CV                                 | 42.86                 | RV    | 26.19 | RV        | 38.10                 | 26.79                              |
| Non-<br>Economically<br>Disadvantaged  | >95%               | <5%                              | RV                    | RV            | 35.29             | 35.29     | 70.59                 | CV                    | CV    | CV    | CV        | CV                    | CV                                 | RV                    | RV    | 42.11 | 26.32     | 68.42                 | 54.82                              |
| Students with<br>Disabilities  | >95%               | <5%                              | N<10                  | N<10          | N<10              | N<10      | N<10                  | CV                    | CV    | CV    | CV        | CV                    | CV                                 | RV                    | RV    | 7.69  | 7.69      | 15.38                 | 9.47                               |
| Students<br>without<br>Disabilities  | >95%               | <5%                              | RV                    | 19.61         | 43.14             | RV        | 60.78                 | CV                    | CV    | CV    | CV        | CV                    | CV                                 | RV                    | 25.00 | 37.50 | RV        | 56.25                 | 41.09                              |
| Students with the<br>Number (Percent   | -                  | cant cogniti                     | ve disabilities       | who take an a | alternate asses   | ssment:   | RV (RV %)             |                       |       |       |           |                       | CV (CV %)                          |                       |       |       |           |                       | RV (RV %)                          |
| Current<br>English<br>Learners (EL)  |                    |                                  |                       |               |                   |           |                       | CV                    | CV    | CV    | CV        | CV                    | CV                                 |                       |       |       |           |                       |                                    |
| Non-English<br>Learners<br>(includes<br>Former EL<br>Monitored 1-4<br>years) | >95%               | <5%                              | 26.67                 | RV            | 38.33             | RV        | 53.33                 | CV                    | CV    | CV    | CV        | CV                    | CV                                 | 29.51                 | 22.95 | 31.15 | 16.39     | 47.54                 | 38.03                              |
| Former<br>English<br>Learner<br>(Monitored 1-4<br>years)                     |                    |                                  |                       |               |                   |           |                       | CV                    | CV    | CV    | CV        | CV                    | CV                                 |                       |       |       |           |                       |                                    |
| Recently Arrived (Percent)   | English Lear       | ners (RAEL                       | .) Excluded fro       | m Accountab   | ility Indicators: | Number    | RV (RV %)             |                       |       |       |           |                       | ( %)                               |                       |       |       |           |                       | RV (RV %)                          |
| Homeless   | N<10               | N<10                             | N<10                  | N<10          | N<10              | N<10      | N<10                  | CV                    | CV    | CV    | CV        | CV                    | CV                                 | N<10                  | N<10  | N<10  | N<10      | N<10                  | 24.18                              |
| Children in<br>Foster Care   |                    |                                  | N<10                  | N<10          | N<10              | N<10      | N<10                  | CV                    | CV    | CV    | CV        | CV                    | CV                                 |                       |       |       |           |                       |                                    |
| Children with<br>Parent that is<br>Military<br>Connected                     |                    |                                  |                       |               |                   |           |                       | CV                    | CV    | CV    | CV        | CV                    | CV                                 |                       |       |       |           |                       |                                    |



|                        |                       |                                  |                       |       | 2018-2019 |           |                       |                       |       | 201   | 9-2020    |                       |                                    |                       |       | 202   | 0-2021    |                       |                                    |
|------------------------|-----------------------|----------------------------------|-----------------------|-------|-----------|-----------|-----------------------|-----------------------|-------|-------|-----------|-----------------------|------------------------------------|-----------------------|-------|-------|-----------|-----------------------|------------------------------------|
|                        | % Tested<br>2020-2021 | % Not<br>Tested<br>2020-<br>2021 | In Need<br>of Support | Close | Ready     | Exceeding | Ready or<br>Exceeding | In Need<br>of Support | Close | Ready | Exceeding | Ready or<br>Exceeding | State Avg<br>Ready or<br>Exceeding | In Need<br>of Support | Close | Ready | Exceeding | Ready or<br>Exceeding | State Avg<br>Ready or<br>Exceeding |
| Gifted and<br>Talented | N<10                  | N<10                             | N<10                  | N<10  | N<10      | N<10      | N<10                  | CV                    | CV    | CV    | CV        | CV                    | CV                                 | N<10                  | N<10  | N<10  | N<10      | N<10                  | 84.65                              |
| Female<br>Students     | >95%                  | <5%                              | RV                    | RV    | 34.78     | 21.74     | 56.52                 | CV                    | CV    | CV    | CV        | CV                    | CV                                 | RV                    | RV    | 32.26 | 12.90     | 45.16                 | 35.36                              |
| Male Students          | >95%                  | <5%                              | 35.14                 | RV    | 40.54     | RV        | 51.35                 | CV                    | CV    | CV    | CV        | CV                    | CV                                 | RV                    | RV    | 30.00 | 20.00     | 50.00                 | 37.25                              |
| Migrant                |                       |                                  |                       |       |           |           |                       | CV                    | CV    | CV    | CV        | CV                    | CV                                 |                       |       |       |           |                       |                                    |



| MODULE: Act  | nievement             |                                  |                       |               |                   |           |                       |                       |       |       |           |                       |                                    | ,                     |       |       |           |                       |                                    |
|--|-----------------------|----------------------------------|-----------------------|---------------|-------------------|-----------|-----------------------|-----------------------|-------|-------|-----------|-----------------------|------------------------------------|-----------------------|-------|-------|-----------|-----------------------|------------------------------------|
|  |                       |                                  |                       |               |                   |           |                       |                       |       | 201   | 19-2020   |                       |                                    |                       |       | 202   | 0-2021    |                       |                                    |
|  | % Tested<br>2020-2021 | % Not<br>Tested<br>2020-<br>2021 | In Need<br>of Support | Close         | Ready             | Exceeding | Ready or<br>Exceeding | In Need<br>of Support | Close | Ready | Exceeding | Ready or<br>Exceeding | State Avg<br>Ready or<br>Exceeding | In Need<br>of Support | Close | Ready | Exceeding | Ready or<br>Exceeding | State Avg<br>Ready or<br>Exceeding |
| 5th Grade Eng  | glish Langu           | age Arts                         | (ELA)                 |               |                   |           |                       |                       |       |       |           |                       |                                    |                       |       |       |           |                       |                                    |
| All Students Percentage of Students  | >95%                  | <5%                              | RV                    | RV            | 25.00             | 51.14     | 76.14                 | CV                    | CV    | CV    | CV        | CV                    | CV                                 | RV                    | RV    | 29.41 | 42.65     | 72.06                 | 33.85                              |
| All Students Nun   | mber of Stude         | nts                              | RV                    | RV            | 22                | 45        | 67                    | CV                    | CV    | CV    | CV        | CV                    |                                    | RV                    | RV    | 20    | 29        | 49                    |                                    |
| African<br>American  |                       |                                  |                       |               |                   |           |                       | CV                    | CV    | CV    | CV        | CV                    | CV                                 |                       |       |       |           |                       |                                    |
| Hispanic   | N<10                  | N<10                             | N<10                  | N<10          | N<10              | N<10      | N<10                  | CV                    | CV    | CV    | CV        | CV                    | CV                                 | N<10                  | N<10  | N<10  | N<10      | N<10                  | 27.86                              |
| Caucasian  | >95%                  | <5%                              | RV                    | RV            | 26.51             | 49.40     | 75.90                 | CV                    | CV    | CV    | CV        | CV                    | CV                                 | RV                    | RV    | 26.98 | 46.03     | 73.02                 | 41.19                              |
| Economically<br>Disadvantaged  | >95%                  | <5%                              | RV                    | RV            | 25.45             | 45.45     | 70.91                 | CV                    | CV    | CV    | CV        | CV                    | CV                                 | RV                    | RV    | 31.82 | 34.09     | 65.91                 | 25.27                              |
| Non-<br>Economically<br>Disadvantaged  | >95%                  | <5%                              | RV                    | RV            | 24.24             | 60.61     | 84.85                 | CV                    | CV    | CV    | CV        | CV                    | CV                                 | RV                    | RV    | 25.00 | 58.33     | 83.33                 | 50.43                              |
| Students with<br>Disabilities  | >95%                  | <5%                              | RV                    | RV            | 36.36             | <5%       | 36.36                 | CV                    | CV    | CV    | CV        | CV                    | CV                                 | RV                    | RV    | 15.38 | 7.69      | 23.08                 | 7.82                               |
| Students<br>without<br>Disabilities  | >95%                  | <5%                              | RV                    | RV            | 23.38             | 58.44     | 81.82                 | CV                    | CV    | CV    | CV        | CV                    | CV                                 | RV                    | RV    | 32.73 | 50.91     | 83.64                 | 38.38                              |
| Students with the<br>Number (Percen  | -                     | ant cogniti                      | ve disabilities       | who take an a | alternate asses   | sment:    | RV (RV %)             |                       |       |       |           |                       | CV (CV %)                          |                       |       |       |           |                       | RV (RV %)                          |
| Current<br>English<br>Learners (EL)  |                       |                                  |                       |               |                   |           |                       | CV                    | CV    | CV    | CV        | CV                    | CV                                 |                       |       |       |           |                       |                                    |
| Non-English<br>Learners<br>(includes<br>Former EL<br>Monitored 1-4<br>years) | >95%                  | <5%                              | RV                    | RV            | 25.00             | 51.14     | 76.14                 | CV                    | CV    | CV    | CV        | CV                    | CV                                 | RV                    | RV    | 29.85 | 41.79     | 71.64                 | 35.01                              |
| Former<br>English<br>Learner<br>(Monitored 1-4<br>years)                     | N<10                  | N<10                             |                       |               |                   |           |                       | CV                    | CV    | CV    | CV        | CV                    | CV                                 | N<10                  | N<10  | N<10  | N<10      | N<10                  | 53.61                              |
| Recently Arrived (Percent)   | l English Lear        | ners (RAEL                       | .) Excluded fro       | m Accountab   | ility Indicators: | Number    | RV (RV %)             |                       |       |       |           |                       | ( %)                               |                       |       |       |           |                       | RV (RV %)                          |
| Homeless   | N<10                  | N<10                             | N<10                  | N<10          | N<10              | N<10      | N<10                  | CV                    | CV    | CV    | CV        | CV                    | CV                                 | N<10                  | N<10  | N<10  | N<10      | N<10                  | 18.79                              |
| Children in<br>Foster Care   |                       |                                  |                       |               |                   |           |                       | CV                    | CV    | CV    | CV        | CV                    | CV                                 |                       |       |       |           |                       |                                    |
| Children with<br>Parent that is<br>Military<br>Connected                     | N<10                  | N<10                             | N<10                  | N<10          | N<10              | N<10      | N<10                  | CV                    | CV    | CV    | CV        | CV                    | CV                                 | N<10                  | N<10  | N<10  | N<10      | N<10                  | 43.08                              |



|                        |                    |                                  |                       |       | 2018-2019 |           |                       |                       |       | 201   | 9-2020    |                       |                                    |                       |       | 202   | 0-2021    |                       |                                    |
|------------------------|--------------------|----------------------------------|-----------------------|-------|-----------|-----------|-----------------------|-----------------------|-------|-------|-----------|-----------------------|------------------------------------|-----------------------|-------|-------|-----------|-----------------------|------------------------------------|
|                        | % Tested 2020-2021 | % Not<br>Tested<br>2020-<br>2021 | In Need<br>of Support | Close | Ready     | Exceeding | Ready or<br>Exceeding | In Need<br>of Support | Close | Ready | Exceeding | Ready or<br>Exceeding | State Avg<br>Ready or<br>Exceeding | In Need<br>of Support | Close | Ready | Exceeding | Ready or<br>Exceeding | State Avg<br>Ready or<br>Exceeding |
| Gifted and<br>Talented | N<10               | N<10                             | N<10                  | N<10  | N<10      | N<10      | N<10                  | CV                    | CV    | CV    | CV        | CV                    | CV                                 | N<10                  | N<10  | N<10  | N<10      | N<10                  | 83.97                              |
| Female<br>Students     | >95%               | <5%                              | RV                    | RV    | 11.76     | 70.59     | 82.35                 | CV                    | CV    | CV    | CV        | CV                    | CV                                 | RV                    | RV    | 27.78 | 52.78     | 80.56                 | 38.83                              |
| Male Students          | >95%               | <5%                              | RV                    | RV    | 33.33     | 38.89     | 72.22                 | CV                    | CV    | CV    | CV        | CV                    | CV                                 | RV                    | RV    | 31.25 | 31.25     | 62.50                 | 29.14                              |
| Migrant                |                    |                                  |                       |       |           |           |                       | CV                    | CV    | CV    | CV        | CV                    | CV                                 |                       |       |       |           |                       |                                    |



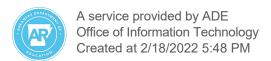
| MODULE: Act  | nievement             |                                  |                       |               |                   |           |                       |                       |       |       |           |                       |                                    | ,                     |       |       |           |                       |                                    |
|--|-----------------------|----------------------------------|-----------------------|---------------|-------------------|-----------|-----------------------|-----------------------|-------|-------|-----------|-----------------------|------------------------------------|-----------------------|-------|-------|-----------|-----------------------|------------------------------------|
|  |                       |                                  |                       |               |                   |           |                       |                       |       | 201   | 19-2020   |                       |                                    |                       |       | 202   | 0-2021    |                       |                                    |
|  | % Tested<br>2020-2021 | % Not<br>Tested<br>2020-<br>2021 | In Need<br>of Support | Close         | Ready             | Exceeding | Ready or<br>Exceeding | In Need<br>of Support | Close | Ready | Exceeding | Ready or<br>Exceeding | State Avg<br>Ready or<br>Exceeding | In Need<br>of Support | Close | Ready | Exceeding | Ready or<br>Exceeding | State Avg<br>Ready or<br>Exceeding |
| 5th Grade Mat  | thematics             |                                  |                       |               |                   |           |                       |                       |       |       |           |                       |                                    |                       |       |       |           |                       |                                    |
| All Students Percentage of Students  | >95%                  | <5%                              | RV                    | RV            | 43.18             | 37.50     | 80.68                 | CV                    | CV    | CV    | CV        | CV                    | CV                                 | RV                    | 22.06 | 48.53 | RV        | 67.65                 | 34.42                              |
| All Students Num   | nber of Stude         | nts                              | RV                    | RV            | 38                | 33        | 71                    | CV                    | CV    | CV    | CV        | CV                    |                                    | RV                    | 15    | 33    | RV        | 46                    |                                    |
| African<br>American  |                       |                                  |                       |               |                   |           |                       | CV                    | CV    | CV    | CV        | CV                    | CV                                 |                       |       |       |           |                       |                                    |
| Hispanic   | N<10                  | N<10                             | N<10                  | N<10          | N<10              | N<10      | N<10                  | CV                    | CV    | CV    | CV        | CV                    | CV                                 | N<10                  | N<10  | N<10  | N<10      | N<10                  | 29.09                              |
| Caucasian  | >95%                  | <5%                              | RV                    | RV            | 43.37             | 37.35     | 80.72                 | CV                    | CV    | CV    | CV        | CV                    | CV                                 | RV                    | RV    | 50.79 | 20.63     | 71.43                 | 42.49                              |
| Economically<br>Disadvantaged  | >95%                  | <5%                              | RV                    | RV            | 41.82             | 32.73     | 74.55                 | CV                    | CV    | CV    | CV        | CV                    | CV                                 | RV                    | 29.55 | 50.00 | RV        | 56.82                 | 25.58                              |
| Non-<br>Economically<br>Disadvantaged  | >95%                  | <5%                              | RV                    | RV            | 45.45             | 45.45     | 90.91                 | CV                    | CV    | CV    | CV        | CV                    | CV                                 | RV                    | RV    | 45.83 | 41.67     | 87.50                 | 51.48                              |
| Students with<br>Disabilities  | >95%                  | <5%                              | RV                    | RV            | 18.18             | 9.09      | 27.27                 | CV                    | CV    | CV    | CV        | CV                    | CV                                 | RV                    | RV    | 7.69  | 15.38     | 23.08                 | 7.70                               |
| Students<br>without<br>Disabilities  | RV                    | RV                               | RV                    | RV            | 46.75             | 41.56     | 88.31                 | CV                    | CV    | CV    | CV        | CV                    | CV                                 | RV                    | RV    | 58.18 | 20.00     | 78.18                 | 39.06                              |
| Students with the  | -                     | cant cogniti                     | ve disabilities v     | who take an a | alternate asses   | sment:    | RV (RV %)             |                       |       |       |           |                       | CV (CV %)                          |                       |       |       |           |                       | RV (RV %)                          |
| Current<br>English<br>Learners (EL)  |                       |                                  |                       |               |                   |           |                       | CV                    | CV    | CV    | CV        | CV                    | CV                                 |                       |       |       |           |                       |                                    |
| Non-English<br>Learners<br>(includes<br>Former EL<br>Monitored 1-4<br>years) | >95%                  | <5%                              | RV                    | RV            | 43.18             | 37.50     | 80.68                 | CV                    | CV    | CV    | CV        | CV                    | CV                                 | RV                    | 22.39 | 49.25 | RV        | 67.16                 | 35.35                              |
| Former<br>English<br>Learner<br>(Monitored 1-4<br>years)                     | N<10                  | N<10                             |                       |               |                   |           |                       | CV                    | CV    | CV    | CV        | CV                    | CV                                 | N<10                  | N<10  | N<10  | N<10      | N<10                  | 53.61                              |
| Recently Arrived (Percent)   | English Lear          | ners (RAEI                       | _) Excluded fro       | m Accountab   | ility Indicators: | Number    | RV (RV %)             |                       |       |       |           |                       | ( %)                               |                       |       |       |           |                       | RV (RV %)                          |
| Homeless   | N<10                  | N<10                             | N<10                  | N<10          | N<10              | N<10      | N<10                  | CV                    | CV    | CV    | CV        | CV                    | CV                                 | N<10                  | N<10  | N<10  | N<10      | N<10                  | 20.47                              |
| Children in<br>Foster Care   |                       |                                  |                       |               |                   |           |                       | CV                    | CV    | CV    | CV        | CV                    | CV                                 |                       |       |       |           |                       |                                    |
| Children with<br>Parent that is<br>Military<br>Connected                     | N<10                  | N<10                             | N<10                  | N<10          | N<10              | N<10      | N<10                  | CV                    | CV    | CV    | CV        | CV                    | CV                                 | N<10                  | N<10  | N<10  | N<10      | N<10                  | 46.84                              |



|                        |                       |                                  |                       |       | 2018-2019 |           |                       |                       |       | 201   | 9-2020    |                       |                                    |                       |       | 202   | 0-2021    |                       |                                    |
|------------------------|-----------------------|----------------------------------|-----------------------|-------|-----------|-----------|-----------------------|-----------------------|-------|-------|-----------|-----------------------|------------------------------------|-----------------------|-------|-------|-----------|-----------------------|------------------------------------|
|                        | % Tested<br>2020-2021 | % Not<br>Tested<br>2020-<br>2021 | In Need<br>of Support | Close | Ready     | Exceeding | Ready or<br>Exceeding | In Need<br>of Support | Close | Ready | Exceeding | Ready or<br>Exceeding | State Avg<br>Ready or<br>Exceeding | In Need<br>of Support | Close | Ready | Exceeding | Ready or<br>Exceeding | State Avg<br>Ready or<br>Exceeding |
| Gifted and<br>Talented | N<10                  | N<10                             | N<10                  | N<10  | N<10      | N<10      | N<10                  | CV                    | CV    | CV    | CV        | CV                    | CV                                 | N<10                  | N<10  | N<10  | N<10      | N<10                  | 78.13                              |
| Female<br>Students     | >95%                  | <5%                              | RV                    | RV    | 38.24     | 47.06     | 85.29                 | CV                    | CV    | CV    | CV        | CV                    | CV                                 | RV                    | RV    | 55.56 | 19.44     | 75.00                 | 33.83                              |
| Male Students          | >95%                  | <5%                              | RV                    | RV    | 46.30     | 31.48     | 77.78                 | CV                    | CV    | CV    | CV        | CV                    | CV                                 | RV                    | RV    | 40.63 | 18.75     | 59.38                 | 34.98                              |
| Migrant                |                       |                                  |                       |       |           |           |                       | CV                    | CV    | CV    | CV        | CV                    | CV                                 |                       |       |       |           |                       |                                    |



| MODULE: Ach  | nievement          |                                  |                       |               |                   |           |                       |                       |       |       |           |                       |                                    |                       |       |       |           |                       |                                    |
|--|--------------------|----------------------------------|-----------------------|---------------|-------------------|-----------|-----------------------|-----------------------|-------|-------|-----------|-----------------------|------------------------------------|-----------------------|-------|-------|-----------|-----------------------|------------------------------------|
|  |                    |                                  |                       |               |                   |           |                       |                       |       | 201   | 19-2020   |                       |                                    |                       |       | 202   | 0-2021    |                       |                                    |
|  | % Tested 2020-2021 | % Not<br>Tested<br>2020-<br>2021 | In Need<br>of Support | Close         | Ready             | Exceeding | Ready or<br>Exceeding | In Need<br>of Support | Close | Ready | Exceeding | Ready or<br>Exceeding | State Avg<br>Ready or<br>Exceeding | In Need<br>of Support | Close | Ready | Exceeding | Ready or<br>Exceeding | State Avg<br>Ready or<br>Exceeding |
| 5th Grade Sci  | ence               |                                  |                       |               |                   |           |                       |                       |       |       |           |                       |                                    |                       |       |       |           |                       |                                    |
| All Students Percentage of Students  | >95%               | <5%                              | RV                    | RV            | 40.91             | 27.27     | 68.18                 | CV                    | CV    | CV    | CV        | CV                    | CV                                 | 23.53                 | 19.12 | 32.35 | 25.00     | 57.35                 | 32.19                              |
| All Students Num   | nber of Stude      | nts                              | RV                    | RV            | 36                | 24        | 60                    | CV                    | CV    | CV    | CV        | CV                    |                                    | 16                    | 13    | 22    | 17        | 39                    |                                    |
| African<br>American  |                    |                                  |                       |               |                   |           |                       | CV                    | CV    | CV    | CV        | CV                    | CV                                 |                       |       |       |           |                       |                                    |
| Hispanic   | N<10               | N<10                             | N<10                  | N<10          | N<10              | N<10      | N<10                  | CV                    | CV    | CV    | CV        | CV                    | CV                                 | N<10                  | N<10  | N<10  | N<10      | N<10                  | 23.44                              |
| Caucasian  | >95%               | <5%                              | RV                    | RV            | 38.55             | 28.92     | 67.47                 | CV                    | CV    | CV    | CV        | CV                    | CV                                 | 22.22                 | 19.05 | 31.75 | 26.98     | 58.73                 | 41.14                              |
| Economically<br>Disadvantaged  | >95%               | <5%                              | RV                    | 25.45         | 40.00             | RV        | 60.00                 | CV                    | CV    | CV    | CV        | CV                    | CV                                 | 27.27                 | RV    | 38.64 | RV        | 50.00                 | 23.36                              |
| Non-<br>Economically<br>Disadvantaged  | >95%               | <5%                              | RV                    | RV            | 42.42             | 39.39     | 81.82                 | CV                    | CV    | CV    | CV        | CV                    | CV                                 | RV                    | RV    | 20.83 | 50.00     | 70.83                 | 49.24                              |
| Students with<br>Disabilities  | >95%               | <5%                              | RV                    | RV            | 9.09              | <5%       | 9.09                  | CV                    | CV    | CV    | CV        | CV                    | CV                                 | RV                    | RV    | 7.69  | 7.69      | 15.38                 | 9.26                               |
| Students<br>without<br>Disabilities  | >95%               | <5%                              | RV                    | RV            | 45.45             | 31.17     | 76.62                 | CV                    | CV    | CV    | CV        | CV                    | CV                                 | RV                    | RV    | 38.18 | 29.09     | 67.27                 | 36.17                              |
| Students with the<br>Number (Percent   | -                  | cant cogniti                     | ve disabilities v     | who take an a | alternate asses   | sment:    | RV (RV %)             |                       |       |       |           |                       | CV (CV %)                          |                       |       |       |           |                       | RV (RV %)                          |
| Current<br>English<br>Learners (EL)  |                    |                                  |                       |               |                   |           |                       | CV                    | CV    | CV    | CV        | CV                    | CV                                 |                       |       |       |           |                       |                                    |
| Non-English<br>Learners<br>(includes<br>Former EL<br>Monitored 1-4<br>years) | >95%               | <5%                              | RV                    | RV            | 40.91             | 27.27     | 68.18                 | CV                    | CV    | CV    | CV        | CV                    | CV                                 | 23.88                 | 19.40 | 32.84 | 23.88     | 56.72                 | 33.68                              |
| Former<br>English<br>Learner<br>(Monitored 1-4<br>years)                     | N<10               | N<10                             |                       |               |                   |           |                       | CV                    | CV    | CV    | CV        | CV                    | CV                                 | N<10                  | N<10  | N<10  | N<10      | N<10                  | 43.04                              |
| Recently Arrived (Percent)   | English Lear       | ners (RAEI                       | _) Excluded fro       | m Accountab   | ility Indicators: | Number    | RV (RV %)             |                       |       |       |           |                       | ( %)                               |                       |       |       |           |                       | RV (RV %)                          |
| Homeless   | N<10               | N<10                             | N<10                  | N<10          | N<10              | N<10      | N<10                  | CV                    | CV    | CV    | CV        | CV                    | CV                                 | N<10                  | N<10  | N<10  | N<10      | N<10                  | 20.39                              |
| Children in<br>Foster Care   |                    |                                  |                       |               |                   |           |                       | CV                    | CV    | CV    | CV        | CV                    | CV                                 |                       |       |       |           |                       |                                    |
| Children with<br>Parent that is<br>Military<br>Connected                     | N<10               | N<10                             | N<10                  | N<10          | N<10              | N<10      | N<10                  | CV                    | CV    | CV    | CV        | CV                    | CV                                 | N<10                  | N<10  | N<10  | N<10      | N<10                  | 41.11                              |





|                        |                    |                                  |                       |       | 2018-2019 |           |                       |                       |       | 201   | 9-2020    |                       |                                    |                       |       | 202   | 0-2021    |                       |                                    |
|------------------------|--------------------|----------------------------------|-----------------------|-------|-----------|-----------|-----------------------|-----------------------|-------|-------|-----------|-----------------------|------------------------------------|-----------------------|-------|-------|-----------|-----------------------|------------------------------------|
|                        | % Tested 2020-2021 | % Not<br>Tested<br>2020-<br>2021 | In Need<br>of Support | Close | Ready     | Exceeding | Ready or<br>Exceeding | In Need<br>of Support | Close | Ready | Exceeding | Ready or<br>Exceeding | State Avg<br>Ready or<br>Exceeding | In Need<br>of Support | Close | Ready | Exceeding | Ready or<br>Exceeding | State Avg<br>Ready or<br>Exceeding |
| Gifted and<br>Talented | N<10               | N<10                             | N<10                  | N<10  | N<10      | N<10      | N<10                  | CV                    | CV    | CV    | CV        | CV                    | CV                                 | N<10                  | N<10  | N<10  | N<10      | N<10                  | 81.14                              |
| Female<br>Students     | >95%               | <5%                              | RV                    | RV    | 44.12     | 32.35     | 76.47                 | CV                    | CV    | CV    | CV        | CV                    | CV                                 | RV                    | RV    | 27.78 | 27.78     | 55.56                 | 30.84                              |
| Male Students          | >95%               | <5%                              | RV                    | 27.78 | 38.89     | RV        | 62.96                 | CV                    | CV    | CV    | CV        | CV                    | CV                                 | RV                    | RV    | 37.50 | 21.88     | 59.38                 | 33.48                              |
| Migrant                |                    |                                  |                       |       |           |           |                       | CV                    | CV    | CV    | CV        | CV                    | CV                                 |                       |       |       |           |                       |                                    |




| MODULE: Act  | hievement          |                                  |                       |               |                   |           |                       |                       |       |       |           |                       |                                    |                       |       |       |           |                       |                                    |
|--|--------------------|----------------------------------|-----------------------|---------------|-------------------|-----------|-----------------------|-----------------------|-------|-------|-----------|-----------------------|------------------------------------|-----------------------|-------|-------|-----------|-----------------------|------------------------------------|
|  |                    |                                  |                       |               |                   |           |                       |                       |       | 201   | 9-2020    |                       |                                    |                       |       | 202   | 0-2021    |                       |                                    |
|  | % Tested 2020-2021 | % Not<br>Tested<br>2020-<br>2021 | In Need<br>of Support | Close         | Ready             | Exceeding | Ready or<br>Exceeding | In Need<br>of Support | Close | Ready | Exceeding | Ready or<br>Exceeding | State Avg<br>Ready or<br>Exceeding | In Need<br>of Support | Close | Ready | Exceeding | Ready or<br>Exceeding | State Avg<br>Ready or<br>Exceeding |
| 6th Grade Eng  | glish Langu        | age Arts                         | (ELA)                 |               |                   |           |                       |                       |       |       |           |                       |                                    |                       |       |       |           |                       |                                    |
| All Students<br>Percentage of<br>Students                                    | >95%               | <5%                              | RV                    | RV            | 21.54             | 52.31     | 73.85                 | CV                    | CV    | CV    | CV        | CV                    | CV                                 | 23.81                 | 25.40 | 15.87 | 34.92     | 50.79                 | 37.56                              |
| All Students Nun   | nber of Stude      | nts                              | RV                    | RV            | 14                | 34        | 48                    | CV                    | CV    | CV    | CV        | CV                    |                                    | 15                    | 16    | 10    | 22        | 32                    |                                    |
| African<br>American  |                    |                                  |                       |               |                   |           |                       | CV                    | CV    | CV    | CV        | CV                    | CV                                 |                       |       |       |           |                       |                                    |
| Hispanic   |                    |                                  | N<10                  | N<10          | N<10              | N<10      | N<10                  | CV                    | CV    | CV    | CV        | CV                    | CV                                 |                       |       |       |           |                       |                                    |
| Caucasian  | >95%               | <5%                              | RV                    | RV            | 21.82             | 49.09     | 70.91                 | CV                    | CV    | CV    | CV        | CV                    | CV                                 | 23.81                 | 25.40 | 15.87 | 34.92     | 50.79                 | 45.60                              |
| Economically<br>Disadvantaged  | >95%               | <5%                              | RV                    | RV            | 24.44             | 48.89     | 73.33                 | CV                    | CV    | CV    | CV        | CV                    | CV                                 | 29.27                 | RV    | RV    | 29.27     | 43.90                 | 28.14                              |
| Non-<br>Economically<br>Disadvantaged  | >95%               | <5%                              | RV                    | RV            | 15.00             | 60.00     | 75.00                 | CV                    | CV    | CV    | CV        | CV                    | CV                                 | RV                    | RV    | 18.18 | 45.45     | 63.64                 | 54.76                              |
| Students with<br>Disabilities  | N<10               | N<10                             | RV                    | RV            | 10.00             | 10.00     | 20.00                 | CV                    | CV    | CV    | CV        | CV                    | CV                                 | N<10                  | N<10  | N<10  | N<10      | N<10                  | 6.20                               |
| Students<br>without<br>Disabilities  | >95%               | <5%                              | RV                    | RV            | 23.64             | 60.00     | 83.64                 | CV                    | CV    | CV    | CV        | CV                    | CV                                 | RV                    | 24.07 | RV    | 40.74     | 57.41                 | 42.81                              |
| Students with the<br>Number (Percen  | -                  | ant cogniti                      | ve disabilities       | who take an a | alternate asses   | ssment:   | RV (RV %)             |                       |       |       |           |                       | CV (CV %)                          |                       |       |       |           |                       | RV (RV %)                          |
| Current<br>English<br>Learners (EL)  |                    |                                  |                       |               |                   |           |                       | CV                    | CV    | CV    | CV        | CV                    | CV                                 |                       |       |       |           |                       |                                    |
| Non-English<br>Learners<br>(includes<br>Former EL<br>Monitored 1-4<br>years) | >95%               | <5%                              | RV                    | RV            | 21.54             | 52.31     | 73.85                 | CV                    | CV    | CV    | CV        | CV                    | CV                                 | 24.19                 | 25.81 | 16.13 | 33.87     | 50.00                 | 39.23                              |
| Former<br>English<br>Learner<br>(Monitored 1-4<br>years)                     | N<10               | N<10                             |                       |               |                   |           |                       | CV                    | CV    | CV    | CV        | CV                    | CV                                 | N<10                  | N<10  | N<10  | N<10      | N<10                  | 51.08                              |
| Recently Arrived (Percent)   | English Lear       | ners (RAEL                       | .) Excluded fro       | m Accountab   | ility Indicators: | Number    | RV (RV %)             |                       |       |       |           |                       | ( %)                               |                       |       |       |           |                       | RV (RV %)                          |
| Homeless   | N<10               | N<10                             | N<10                  | N<10          | N<10              | N<10      | N<10                  | CV                    | CV    | CV    | CV        | CV                    | CV                                 | N<10                  | N<10  | N<10  | N<10      | N<10                  | 22.27                              |
| Children in<br>Foster Care   |                    |                                  | N<10                  | N<10          | N<10              | N<10      | N<10                  | CV                    | CV    | CV    | CV        | CV                    | CV                                 |                       |       |       |           |                       |                                    |
| Children with<br>Parent that is<br>Military<br>Connected                     | N<10               | N<10                             | N<10                  | N<10          | N<10              | N<10      | N<10                  | CV                    | CV    | CV    | CV        | CV                    | CV                                 | N<10                  | N<10  | N<10  | N<10      | N<10                  | 46.87                              |



|                        |                    |                                  |                       |       | 2018-2019 |           |                       |                       |       | 201   | 9-2020    |                       |                                    |                       |       | 202   | 0-2021    |                       |                                    |
|------------------------|--------------------|----------------------------------|-----------------------|-------|-----------|-----------|-----------------------|-----------------------|-------|-------|-----------|-----------------------|------------------------------------|-----------------------|-------|-------|-----------|-----------------------|------------------------------------|
|                        | % Tested 2020-2021 | % Not<br>Tested<br>2020-<br>2021 | In Need<br>of Support | Close | Ready     | Exceeding | Ready or<br>Exceeding | In Need<br>of Support | Close | Ready | Exceeding | Ready or<br>Exceeding | State Avg<br>Ready or<br>Exceeding | In Need<br>of Support | Close | Ready | Exceeding | Ready or<br>Exceeding | State Avg<br>Ready or<br>Exceeding |
| Gifted and<br>Talented | N<10               | N<10                             | N<10                  | N<10  | N<10      | N<10      | N<10                  | CV                    | CV    | CV    | CV        | CV                    | CV                                 | N<10                  | N<10  | N<10  | N<10      | N<10                  | 83.80                              |
| Female<br>Students     | >95%               | <5%                              | RV                    | RV    | 13.33     | 56.67     | 70.00                 | CV                    | CV    | CV    | CV        | CV                    | CV                                 | RV                    | RV    | 16.67 | 43.33     | 60.00                 | 43.26                              |
| Male Students          | >95%               | <5%                              | RV                    | RV    | 28.57     | 48.57     | 77.14                 | CV                    | CV    | CV    | CV        | CV                    | CV                                 | RV                    | 33.33 | RV    | 27.27     | 42.42                 | 32.21                              |
| Migrant                |                    |                                  |                       |       |           |           |                       | CV                    | CV    | CV    | CV        | CV                    | CV                                 |                       |       |       |           |                       |                                    |



| MODULE: Ach  | hievement          |                                  |                       |               |                   |           |                       |                       |       |       |           |                       |                                    |                       |       |       |           |                       |                                    |
|--|--------------------|----------------------------------|-----------------------|---------------|-------------------|-----------|-----------------------|-----------------------|-------|-------|-----------|-----------------------|------------------------------------|-----------------------|-------|-------|-----------|-----------------------|------------------------------------|
|  |                    |                                  |                       |               |                   |           |                       |                       |       | 201   | 9-2020    |                       |                                    |                       |       | 202   | 20-2021   |                       |                                    |
|  | % Tested 2020-2021 | % Not<br>Tested<br>2020-<br>2021 | In Need<br>of Support | Close         | Ready             | Exceeding | Ready or<br>Exceeding | In Need<br>of Support | Close | Ready | Exceeding | Ready or<br>Exceeding | State Avg<br>Ready or<br>Exceeding | In Need<br>of Support | Close | Ready | Exceeding | Ready or<br>Exceeding | State Avg<br>Ready or<br>Exceeding |
| 6th Grade Mat  | thematics          |                                  |                       |               |                   |           |                       |                       |       |       |           |                       |                                    |                       |       |       |           |                       |                                    |
| All Students Percentage of Students  | >95%               | <5%                              | RV                    | RV            | 35.38             | 43.08     | 78.46                 | CV                    | CV    | CV    | CV        | CV                    | CV                                 | RV                    | 30.16 | 36.51 | RV        | 58.73                 | 41.44                              |
| All Students Num   | nber of Stude      | nts                              | RV                    | RV            | 23                | 28        | 51                    | CV                    | CV    | CV    | CV        | CV                    |                                    | RV                    | 19    | 23    | RV        | 37                    |                                    |
| African<br>American  |                    |                                  |                       |               |                   |           |                       | CV                    | CV    | CV    | CV        | CV                    | CV                                 |                       |       |       |           |                       |                                    |
| Hispanic   |                    |                                  | N<10                  | N<10          | N<10              | N<10      | N<10                  | CV                    | CV    | CV    | CV        | CV                    | CV                                 |                       |       |       |           |                       |                                    |
| Caucasian  | >95%               | <5%                              | RV                    | RV            | 32.73             | 45.45     | 78.18                 | CV                    | CV    | CV    | CV        | CV                    | CV                                 | RV                    | 30.16 | 36.51 | RV        | 58.73                 | 50.06                              |
| Economically<br>Disadvantaged  | >95%               | <5%                              | RV                    | RV            | 40.00             | 37.78     | 77.78                 | CV                    | CV    | CV    | CV        | CV                    | CV                                 | RV                    | 41.46 | 31.71 | RV        | 46.34                 | 32.22                              |
| Non-<br>Economically<br>Disadvantaged  | >95%               | <5%                              | RV                    | RV            | 25.00             | 55.00     | 80.00                 | CV                    | CV    | CV    | CV        | CV                    | CV                                 | RV                    | RV    | 45.45 | 36.36     | 81.82                 | 58.31                              |
| Students with<br>Disabilities  | N<10               | N<10                             | RV                    | RV            | 10.00             | 10.00     | 20.00                 | CV                    | CV    | CV    | CV        | CV                    | CV                                 | N<10                  | N<10  | N<10  | N<10      | N<10                  | 9.26                               |
| Students<br>without<br>Disabilities  | RV                 | RV                               | RV                    | RV            | 40.00             | 49.09     | 89.09                 | CV                    | CV    | CV    | CV        | CV                    | CV                                 | RV                    | 29.63 | 42.59 | RV        | 66.67                 | 46.84                              |
| Students with the  | -                  | cant cogniti                     | ve disabilities v     | who take an a | alternate asses   | ssment:   | RV (RV %)             |                       |       |       |           |                       | CV (CV %)                          |                       |       |       |           |                       | RV (RV %)                          |
| Current<br>English<br>Learners (EL)  |                    |                                  |                       |               |                   |           |                       | CV                    | CV    | CV    | CV        | CV                    | CV                                 |                       |       |       |           |                       |                                    |
| Non-English<br>Learners<br>(includes<br>Former EL<br>Monitored 1-4<br>years) | >95%               | <5%                              | RV                    | RV            | 35.38             | 43.08     | 78.46                 | CV                    | CV    | CV    | CV        | CV                    | CV                                 | RV                    | 30.65 | 37.10 | RV        | 58.06                 | 42.55                              |
| Former<br>English<br>Learner<br>(Monitored 1-4<br>years)                     | N<10               | N<10                             |                       |               |                   |           |                       | CV                    | CV    | CV    | CV        | CV                    | CV                                 | N<10                  | N<10  | N<10  | N<10      | N<10                  | 55.78                              |
| Recently Arrived (Percent)   | English Lear       | ners (RAEL                       | _) Excluded fro       | m Accountab   | ility Indicators: | Number    | RV (RV %)             |                       |       |       |           |                       | ( %)                               |                       |       |       |           |                       | RV (RV %)                          |
| Homeless   | N<10               | N<10                             | N<10                  | N<10          | N<10              | N<10      | N<10                  | CV                    | CV    | CV    | CV        | CV                    | CV                                 | N<10                  | N<10  | N<10  | N<10      | N<10                  | 26.55                              |
| Children in<br>Foster Care   |                    |                                  | N<10                  | N<10          | N<10              | N<10      | N<10                  | CV                    | CV    | CV    | CV        | CV                    | CV                                 |                       |       |       |           |                       |                                    |
| Children with<br>Parent that is<br>Military<br>Connected                     | N<10               | N<10                             | N<10                  | N<10          | N<10              | N<10      | N<10                  | CV                    | CV    | CV    | CV        | CV                    | CV                                 | N<10                  | N<10  | N<10  | N<10      | N<10                  | 49.39                              |

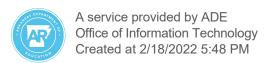




|                        |                    |                                  |                       |       | 2018-2019 |           |                       |                       |       | 201   | 9-2020    |                       |                                    |                       |       | 202   | 0-2021    |                       |                                    |
|------------------------|--------------------|----------------------------------|-----------------------|-------|-----------|-----------|-----------------------|-----------------------|-------|-------|-----------|-----------------------|------------------------------------|-----------------------|-------|-------|-----------|-----------------------|------------------------------------|
|                        | % Tested 2020-2021 | % Not<br>Tested<br>2020-<br>2021 | In Need<br>of Support | Close | Ready     | Exceeding | Ready or<br>Exceeding | In Need<br>of Support | Close | Ready | Exceeding | Ready or<br>Exceeding | State Avg<br>Ready or<br>Exceeding | In Need<br>of Support | Close | Ready | Exceeding | Ready or<br>Exceeding | State Avg<br>Ready or<br>Exceeding |
| Gifted and<br>Talented | N<10               | N<10                             | N<10                  | N<10  | N<10      | N<10      | N<10                  | CV                    | CV    | CV    | CV        | CV                    | CV                                 | N<10                  | N<10  | N<10  | N<10      | N<10                  | 82.82                              |
| Female<br>Students     | >95%               | <5%                              | RV                    | RV    | 36.67     | 46.67     | 83.33                 | CV                    | CV    | CV    | CV        | CV                    | CV                                 | RV                    | 40.00 | RV    | 23.33     | 53.33                 | 42.21                              |
| Male Students          | >95%               | <5%                              | RV                    | RV    | 34.29     | 40.00     | 74.29                 | CV                    | CV    | CV    | CV        | CV                    | CV                                 | RV                    | RV    | 42.42 | 21.21     | 63.64                 | 40.72                              |
| Migrant                |                    |                                  |                       |       |           |           |                       | CV                    | CV    | CV    | CV        | CV                    | CV                                 |                       |       |       |           |                       |                                    |



| MODULE: Ach  | nievement             |                                  |                       |               |                   |           |                       |                       |       |       |           |                       |                                    |                       |       |       |           |                       |                                    |
|--|-----------------------|----------------------------------|-----------------------|---------------|-------------------|-----------|-----------------------|-----------------------|-------|-------|-----------|-----------------------|------------------------------------|-----------------------|-------|-------|-----------|-----------------------|------------------------------------|
|  |                       |                                  |                       |               |                   |           |                       |                       |       | 201   | 19-2020   |                       |                                    |                       |       | 202   | 0-2021    |                       |                                    |
|  | % Tested<br>2020-2021 | % Not<br>Tested<br>2020-<br>2021 | In Need<br>of Support | Close         | Ready             | Exceeding | Ready or<br>Exceeding | In Need<br>of Support | Close | Ready | Exceeding | Ready or<br>Exceeding | State Avg<br>Ready or<br>Exceeding | In Need<br>of Support | Close | Ready | Exceeding | Ready or<br>Exceeding | State Avg<br>Ready or<br>Exceeding |
| 6th Grade Sci  | ence                  |                                  |                       |               |                   |           |                       |                       |       |       |           |                       |                                    |                       |       |       |           |                       |                                    |
| All Students<br>Percentage of<br>Students                                    | >95%                  | <5%                              | RV                    | RV            | 38.46             | 36.92     | 75.38                 | CV                    | CV    | CV    | CV        | CV                    | CV                                 | 28.57                 | RV    | RV    | 30.16     | 57.14                 | 38.66                              |
| All Students Num   | nber of Stude         | nts                              | RV                    | RV            | 25                | 24        | 49                    | CV                    | CV    | CV    | CV        | CV                    |                                    | 18                    | RV    | RV    | 19        | 36                    |                                    |
| African<br>American  |                       |                                  |                       |               |                   |           |                       | CV                    | CV    | CV    | CV        | CV                    | CV                                 |                       |       |       |           |                       |                                    |
| Hispanic   |                       |                                  | N<10                  | N<10          | N<10              | N<10      | N<10                  | CV                    | CV    | CV    | CV        | CV                    | CV                                 |                       |       |       |           |                       |                                    |
| Caucasian  | >95%                  | <5%                              | RV                    | RV            | 40.00             | 36.36     | 76.36                 | CV                    | CV    | CV    | CV        | CV                    | CV                                 | 28.57                 | RV    | RV    | 30.16     | 57.14                 | 47.73                              |
| Economically<br>Disadvantaged  | >95%                  | <5%                              | RV                    | RV            | 44.44             | 33.33     | 77.78                 | CV                    | CV    | CV    | CV        | CV                    | CV                                 | 34.15                 | RV    | RV    | 26.83     | 46.34                 | 29.30                              |
| Non-<br>Economically<br>Disadvantaged  | >95%                  | <5%                              | RV                    | RV            | 25.00             | 45.00     | 70.00                 | CV                    | CV    | CV    | CV        | CV                    | CV                                 | RV                    | RV    | 40.91 | 36.36     | 77.27                 | 55.79                              |
| Students with<br>Disabilities  | N<10                  | N<10                             | RV                    | RV            | 20.00             | <5%       | 20.00                 | CV                    | CV    | CV    | CV        | CV                    | CV                                 | N<10                  | N<10  | N<10  | N<10      | N<10                  | 9.05                               |
| Students<br>without<br>Disabilities  | >95%                  | <5%                              | RV                    | RV            | 41.82             | 43.64     | 85.45                 | CV                    | CV    | CV    | CV        | CV                    | CV                                 | RV                    | RV    | 31.48 | 33.33     | 64.81                 | 43.62                              |
| Students with the  | -                     | ant cogniti                      | ve disabilities v     | who take an a | alternate asses   | ssment:   | RV (RV %)             |                       |       |       |           |                       | CV (CV %)                          |                       |       |       |           |                       | RV (RV %)                          |
| Current<br>English<br>Learners (EL)  |                       |                                  |                       |               |                   |           |                       | CV                    | CV    | CV    | CV        | CV                    | CV                                 |                       |       |       |           |                       |                                    |
| Non-English<br>Learners<br>(includes<br>Former EL<br>Monitored 1-4<br>years) | >95%                  | <5%                              | RV                    | RV            | 38.46             | 36.92     | 75.38                 | CV                    | CV    | CV    | CV        | CV                    | CV                                 | 29.03                 | RV    | RV    | 29.03     | 56.45                 | 40.41                              |
| Former<br>English<br>Learner<br>(Monitored 1-4<br>years)                     | N<10                  | N<10                             |                       |               |                   |           |                       | CV                    | CV    | CV    | CV        | CV                    | CV                                 | N<10                  | N<10  | N<10  | N<10      | N<10                  | 50.89                              |
| Recently Arrived (Percent)   | English Lear          | ners (RAEL                       | _) Excluded fro       | m Accountab   | ility Indicators: | Number    | RV (RV %)             |                       |       |       |           |                       | ( %)                               |                       |       |       |           |                       | RV (RV %)                          |
| Homeless   | N<10                  | N<10                             | N<10                  | N<10          | N<10              | N<10      | N<10                  | CV                    | CV    | CV    | CV        | CV                    | CV                                 | N<10                  | N<10  | N<10  | N<10      | N<10                  | 23.80                              |
| Children in<br>Foster Care   |                       |                                  | N<10                  | N<10          | N<10              | N<10      | N<10                  | CV                    | CV    | CV    | CV        | CV                    | CV                                 |                       |       |       |           |                       |                                    |
| Children with<br>Parent that is<br>Military<br>Connected                     | N<10                  | N<10                             | N<10                  | N<10          | N<10              | N<10      | N<10                  | CV                    | CV    | CV    | CV        | CV                    | CV                                 | N<10                  | N<10  | N<10  | N<10      | N<10                  | 48.89                              |






|                        |                    |                                  |                       |       | 2018-2019 |           |                       |                       |       | 201   | 9-2020    |                       |                                    |                       |       | 202   | 0-2021    |                       |                                    |
|------------------------|--------------------|----------------------------------|-----------------------|-------|-----------|-----------|-----------------------|-----------------------|-------|-------|-----------|-----------------------|------------------------------------|-----------------------|-------|-------|-----------|-----------------------|------------------------------------|
|                        | % Tested 2020-2021 | % Not<br>Tested<br>2020-<br>2021 | In Need<br>of Support | Close | Ready     | Exceeding | Ready or<br>Exceeding | In Need<br>of Support | Close | Ready | Exceeding | Ready or<br>Exceeding | State Avg<br>Ready or<br>Exceeding | In Need<br>of Support | Close | Ready | Exceeding | Ready or<br>Exceeding | State Avg<br>Ready or<br>Exceeding |
| Gifted and<br>Talented | N<10               | N<10                             | N<10                  | N<10  | N<10      | N<10      | N<10                  | CV                    | CV    | CV    | CV        | CV                    | CV                                 | N<10                  | N<10  | N<10  | N<10      | N<10                  | 84.53                              |
| Female<br>Students     | >95%               | <5%                              | RV                    | RV    | 33.33     | 36.67     | 70.00                 | CV                    | CV    | CV    | CV        | CV                    | CV                                 | 33.33                 | RV    | RV    | 30.00     | 56.67                 | 38.13                              |
| Male Students          | >95%               | <5%                              | RV                    | RV    | 42.86     | 37.14     | 80.00                 | CV                    | CV    | CV    | CV        | CV                    | CV                                 | RV                    | RV    | 27.27 | 30.30     | 57.58                 | 39.16                              |
| Migrant                |                    |                                  |                       |       |           |           |                       | CV                    | CV    | CV    | CV        | CV                    | CV                                 |                       |       |       |           |                       |                                    |



| MODULE: Act  | nievement          |                                  |                       |               |                   |           |                       |                       |       |       |           |                       |                                    |                       |       |       |           |                       |                                    |
|--|--------------------|----------------------------------|-----------------------|---------------|-------------------|-----------|-----------------------|-----------------------|-------|-------|-----------|-----------------------|------------------------------------|-----------------------|-------|-------|-----------|-----------------------|------------------------------------|
|  |                    |                                  |                       |               |                   |           |                       |                       |       | 201   | 19-2020   |                       |                                    |                       |       | 202   | 0-2021    |                       |                                    |
|  | % Tested 2020-2021 | % Not<br>Tested<br>2020-<br>2021 | In Need<br>of Support | Close         | Ready             | Exceeding | Ready or<br>Exceeding | In Need<br>of Support | Close | Ready | Exceeding | Ready or<br>Exceeding | State Avg<br>Ready or<br>Exceeding | In Need<br>of Support | Close | Ready | Exceeding | Ready or<br>Exceeding | State Avg<br>Ready or<br>Exceeding |
| 7th Grade Eng  | glish Langu        | age Arts                         | (ELA)                 |               |                   |           |                       |                       |       |       |           |                       |                                    |                       |       |       |           |                       |                                    |
| All Students<br>Percentage of<br>Students                                    | >95%               | <5%                              | 19.72                 | 15.49         | 18.31             | 46.48     | 64.79                 | CV                    | CV    | CV    | CV        | CV                    | CV                                 | 24.10                 | 25.30 | 20.48 | 30.12     | 50.60                 | 39.18                              |
| All Students Nun   | nber of Stude      | nts                              | 14                    | 11            | 13                | 33        | 46                    | CV                    | CV    | CV    | CV        | CV                    |                                    | 20                    | 21    | 17    | 25        | 42                    |                                    |
| African<br>American  |                    |                                  |                       |               |                   |           |                       | CV                    | CV    | CV    | CV        | CV                    | CV                                 |                       |       |       |           |                       |                                    |
| Hispanic   | N<10               | N<10                             | N<10                  | N<10          | N<10              | N<10      | N<10                  | CV                    | CV    | CV    | CV        | CV                    | CV                                 | N<10                  | N<10  | N<10  | N<10      | N<10                  | 34.29                              |
| Caucasian  | >95%               | <5%                              | 20.31                 | 17.19         | 15.63             | 46.88     | 62.50                 | CV                    | CV    | CV    | CV        | CV                    | CV                                 | 25.32                 | 26.58 | 17.72 | 30.38     | 48.10                 | 46.55                              |
| Economically<br>Disadvantaged  | >95%               | <5%                              | 22.45                 | RV            | RV                | 38.78     | 57.14                 | CV                    | CV    | CV    | CV        | CV                    | CV                                 | 34.09                 | 27.27 | RV    | RV        | 38.64                 | 29.43                              |
| Non-<br>Economically<br>Disadvantaged  | >95%               | <5%                              | RV                    | RV            | 18.18             | 63.64     | 81.82                 | CV                    | CV    | CV    | CV        | CV                    | CV                                 | RV                    | RV    | 17.95 | 46.15     | 64.10                 | 56.05                              |
| Students with<br>Disabilities  | N<10               | N<10                             | N<10                  | N<10          | N<10              | N<10      | N<10                  | CV                    | CV    | CV    | CV        | CV                    | CV                                 | N<10                  | N<10  | N<10  | N<10      | N<10                  | 4.91                               |
| Students<br>without<br>Disabilities  | >95%               | <5%                              | RV                    | RV            | 20.31             | 51.56     | 71.88                 | CV                    | CV    | CV    | CV        | CV                    | CV                                 | 17.57                 | 25.68 | 22.97 | 33.78     | 56.76                 | 44.42                              |
| Students with the<br>Number (Percen  | •                  | cant cogniti                     | ve disabilities       | who take an a | alternate asses   | ssment:   | RV (RV %)             |                       |       |       |           |                       | CV (CV %)                          |                       |       |       |           |                       | RV (RV %)                          |
| Current<br>English<br>Learners (EL)  |                    |                                  |                       |               |                   |           |                       | CV                    | CV    | CV    | CV        | CV                    | CV                                 |                       |       |       |           |                       |                                    |
| Non-English<br>Learners<br>(includes<br>Former EL<br>Monitored 1-4<br>years) | >95%               | <5%                              | 19.72                 | 15.49         | 18.31             | 46.48     | 64.79                 | CV                    | CV    | CV    | CV        | CV                    | CV                                 | 24.10                 | 25.30 | 20.48 | 30.12     | 50.60                 | 40.71                              |
| Former<br>English<br>Learner<br>(Monitored 1-4<br>years)                     |                    |                                  |                       |               |                   |           |                       | CV                    | CV    | CV    | CV        | CV                    | CV                                 |                       |       |       |           |                       |                                    |
| Recently Arrived (Percent)   | English Lear       | ners (RAEI                       | L) Excluded fro       | m Accountab   | ility Indicators: | Number    | RV (RV %)             |                       |       |       |           |                       | ( %)                               |                       |       |       |           |                       | RV (RV %)                          |
| Homeless   | N<10               | N<10                             | N<10                  | N<10          | N<10              | N<10      | N<10                  | CV                    | CV    | CV    | CV        | CV                    | CV                                 | N<10                  | N<10  | N<10  | N<10      | N<10                  | 21.33                              |
| Children in<br>Foster Care   | N<10               | N<10                             | N<10                  | N<10          | N<10              | N<10      | N<10                  | CV                    | CV    | CV    | CV        | CV                    | CV                                 | N<10                  | N<10  | N<10  | N<10      | N<10                  | 24.47                              |
| Children with<br>Parent that is<br>Military<br>Connected                     | N<10               | N<10                             |                       |               |                   |           |                       | CV                    | CV    | CV    | CV        | CV                    | CV                                 | N<10                  | N<10  | N<10  | N<10      | N<10                  | 41.09                              |





|                        |                    |                                  |                       |       | 2018-2019 |           |                       |                       |       | 201   | 9-2020    |                       |                                    |                       |       | 202   | 20-2021   |                       |                                    |
|------------------------|--------------------|----------------------------------|-----------------------|-------|-----------|-----------|-----------------------|-----------------------|-------|-------|-----------|-----------------------|------------------------------------|-----------------------|-------|-------|-----------|-----------------------|------------------------------------|
|                        | % Tested 2020-2021 | % Not<br>Tested<br>2020-<br>2021 | In Need<br>of Support | Close | Ready     | Exceeding | Ready or<br>Exceeding | In Need<br>of Support | Close | Ready | Exceeding | Ready or<br>Exceeding | State Avg<br>Ready or<br>Exceeding | In Need<br>of Support | Close | Ready | Exceeding | Ready or<br>Exceeding | State Avg<br>Ready or<br>Exceeding |
| Gifted and<br>Talented | N<10               | N<10                             | N<10                  | N<10  | N<10      | N<10      | N<10                  | CV                    | CV    | CV    | CV        | CV                    | CV                                 | N<10                  | N<10  | N<10  | N<10      | N<10                  | 86.43                              |
| Female<br>Students     | >95%               | <5%                              | RV                    | RV    | 11.76     | 64.71     | 76.47                 | CV                    | CV    | CV    | CV        | CV                    | CV                                 | RV                    | RV    | 27.27 | 48.48     | 75.76                 | 47.26                              |
| Male Students          | >95%               | <5%                              | 29.73                 | RV    | RV        | 29.73     | 54.05                 | CV                    | CV    | CV    | CV        | CV                    | CV                                 | 32.00                 | 34.00 | RV    | RV        | 34.00                 | 31.47                              |
| Migrant                |                    |                                  |                       |       |           |           |                       | CV                    | CV    | CV    | CV        | CV                    | CV                                 |                       |       |       |           |                       |                                    |




| MODULE: Ac   | hievement             |                                  |                       |               |                   |           |                       |                       |       |       |           |                       |                                    |                       |       |       |           |                       |                                    |
|--|-----------------------|----------------------------------|-----------------------|---------------|-------------------|-----------|-----------------------|-----------------------|-------|-------|-----------|-----------------------|------------------------------------|-----------------------|-------|-------|-----------|-----------------------|------------------------------------|
|  |                       |                                  |                       |               |                   |           |                       |                       |       | 201   | 9-2020    |                       |                                    |                       |       | 202   | 0-2021    |                       |                                    |
|  | % Tested<br>2020-2021 | % Not<br>Tested<br>2020-<br>2021 | In Need<br>of Support | Close         | Ready             | Exceeding | Ready or<br>Exceeding | In Need<br>of Support | Close | Ready | Exceeding | Ready or<br>Exceeding | State Avg<br>Ready or<br>Exceeding | In Need<br>of Support | Close | Ready | Exceeding | Ready or<br>Exceeding | State Avg<br>Ready or<br>Exceeding |
| 7th Grade Ma   | thematics             |                                  |                       |               |                   |           |                       |                       |       |       |           |                       |                                    |                       |       |       |           |                       |                                    |
| All Students<br>Percentage of<br>Students                                    | >95%                  | <5%                              | RV                    | 30.99         | RV                | 32.39     | 57.75                 | CV                    | CV    | CV    | CV        | CV                    | CV                                 | 15.66                 | 32.53 | 30.12 | 21.69     | 51.81                 | 37.22                              |
| All Students Nur   | nber of Stude         | nts                              | RV                    | 22            | RV                | 23        | 41                    | CV                    | CV    | CV    | CV        | CV                    |                                    | 13                    | 27    | 25    | 18        | 43                    |                                    |
| African<br>American  |                       |                                  |                       |               |                   |           |                       | CV                    | CV    | CV    | CV        | CV                    | CV                                 |                       |       |       |           |                       |                                    |
| Hispanic   | N<10                  | N<10                             | N<10                  | N<10          | N<10              | N<10      | N<10                  | CV                    | CV    | CV    | CV        | CV                    | CV                                 | N<10                  | N<10  | N<10  | N<10      | N<10                  | 32.90                              |
| Caucasian  | >95%                  | <5%                              | RV                    | 32.81         | RV                | 31.25     | 56.25                 | CV                    | CV    | CV    | CV        | CV                    | CV                                 | 16.46                 | 32.91 | 30.38 | 20.25     | 50.63                 | 45.37                              |
| Economically<br>Disadvantaged  | >95%                  | <5%                              | RV                    | 32.65         | RV                | 26.53     | 53.06                 | CV                    | CV    | CV    | CV        | CV                    | CV                                 | RV                    | 38.64 | 29.55 | RV        | 38.64                 | 27.12                              |
| Non-<br>Economically<br>Disadvantaged  | >95%                  | <5%                              | RV                    | RV            | 22.73             | 45.45     | 68.18                 | CV                    | CV    | CV    | CV        | CV                    | CV                                 | RV                    | RV    | 30.77 | 35.90     | 66.67                 | 54.72                              |
| Students with<br>Disabilities  | N<10                  | N<10                             | N<10                  | N<10          | N<10              | N<10      | N<10                  | CV                    | CV    | CV    | CV        | CV                    | CV                                 | N<10                  | N<10  | N<10  | N<10      | N<10                  | 4.98                               |
| Students<br>without<br>Disabilities  | >95%                  | <5%                              | RV                    | 29.69         | RV                | 35.94     | 64.06                 | CV                    | CV    | CV    | CV        | CV                    | CV                                 | RV                    | 35.14 | 33.78 | RV        | 58.11                 | 42.16                              |
| Students with the<br>Number (Percen  | -                     | cant cogniti                     | ive disabilities      | who take an a | alternate asses   | ssment:   | RV (RV %)             |                       |       |       |           |                       | CV (CV %)                          |                       |       |       |           |                       | RV (RV %)                          |
| Current<br>English<br>Learners (EL)  |                       |                                  |                       |               |                   |           |                       | CV                    | CV    | CV    | CV        | CV                    | CV                                 |                       |       |       |           |                       |                                    |
| Non-English<br>Learners<br>(includes<br>Former EL<br>Monitored 1-4<br>years) | >95%                  | <5%                              | RV                    | 30.99         | RV                | 32.39     | 57.75                 | CV                    | CV    | CV    | CV        | CV                    | CV                                 | 15.66                 | 32.53 | 30.12 | 21.69     | 51.81                 | 38.56                              |
| Former<br>English<br>Learner<br>(Monitored 1-4<br>years)                     |                       |                                  |                       |               |                   |           |                       | CV                    | CV    | CV    | CV        | CV                    | CV                                 |                       |       |       |           |                       |                                    |
| Recently Arrived (Percent)   | l English Lear        | ners (RAEI                       | L) Excluded fro       | om Accountab  | ility Indicators: | Number    | RV (RV %)             |                       |       |       |           |                       | ( %)                               |                       |       |       |           |                       | RV (RV %)                          |
| Homeless   | N<10                  | N<10                             | N<10                  | N<10          | N<10              | N<10      | N<10                  | CV                    | CV    | CV    | CV        | CV                    | CV                                 | N<10                  | N<10  | N<10  | N<10      | N<10                  | 22.05                              |
| Children in<br>Foster Care   | N<10                  | N<10                             | N<10                  | N<10          | N<10              | N<10      | N<10                  | CV                    | CV    | CV    | CV        | CV                    | CV                                 | N<10                  | N<10  | N<10  | N<10      | N<10                  | 17.02                              |
| Children with<br>Parent that is<br>Military<br>Connected                     | N<10                  | N<10                             |                       |               |                   |           |                       | CV                    | CV    | CV    | CV        | CV                    | CV                                 | N<10                  | N<10  | N<10  | N<10      | N<10                  | 43.44                              |



|                        |                    |                                  |                       |       | 2018-2019 |           |                       |                       |       | 201   | 9-2020    |                       |                                    |                       |       | 202   | 20-2021   |                       |                                    |
|------------------------|--------------------|----------------------------------|-----------------------|-------|-----------|-----------|-----------------------|-----------------------|-------|-------|-----------|-----------------------|------------------------------------|-----------------------|-------|-------|-----------|-----------------------|------------------------------------|
|                        | % Tested 2020-2021 | % Not<br>Tested<br>2020-<br>2021 | In Need<br>of Support | Close | Ready     | Exceeding | Ready or<br>Exceeding | In Need<br>of Support | Close | Ready | Exceeding | Ready or<br>Exceeding | State Avg<br>Ready or<br>Exceeding | In Need<br>of Support | Close | Ready | Exceeding | Ready or<br>Exceeding | State Avg<br>Ready or<br>Exceeding |
| Gifted and<br>Talented | N<10               | N<10                             | N<10                  | N<10  | N<10      | N<10      | N<10                  | CV                    | CV    | CV    | CV        | CV                    | CV                                 | N<10                  | N<10  | N<10  | N<10      | N<10                  | 80.71                              |
| Female<br>Students     | >95%               | <5%                              | RV                    | 32.35 | RV        | 38.24     | 61.76                 | CV                    | CV    | CV    | CV        | CV                    | CV                                 | RV                    | RV    | 30.30 | 36.36     | 66.67                 | 38.60                              |
| Male Students          | >95%               | <5%                              | RV                    | 29.73 | RV        | 27.03     | 54.05                 | CV                    | CV    | CV    | CV        | CV                    | CV                                 | RV                    | 36.00 | 30.00 | RV        | 42.00                 | 35.91                              |
| Migrant                |                    |                                  |                       |       |           |           |                       | CV                    | CV    | CV    | CV        | CV                    | CV                                 |                       |       |       |           |                       |                                    |



| MODULE: Acr  | illeveilleilt         |                                  |                       |               |                   |           |                       |                       |       |       |           |                       |                                    |                       |       |       |           |                       |                                    |
|--|-----------------------|----------------------------------|-----------------------|---------------|-------------------|-----------|-----------------------|-----------------------|-------|-------|-----------|-----------------------|------------------------------------|-----------------------|-------|-------|-----------|-----------------------|------------------------------------|
|  |                       |                                  |                       |               |                   |           |                       |                       |       | 20    | 19-2020   |                       |                                    |                       |       | 202   | 20-2021   |                       |                                    |
|  | % Tested<br>2020-2021 | % Not<br>Tested<br>2020-<br>2021 | In Need<br>of Support | Close         | Ready             | Exceeding | Ready or<br>Exceeding | In Need<br>of Support | Close | Ready | Exceeding | Ready or<br>Exceeding | State Avg<br>Ready or<br>Exceeding | In Need<br>of Support | Close | Ready | Exceeding | Ready or<br>Exceeding | State Avg<br>Ready or<br>Exceeding |
| 7th Grade Sci  | ence                  |                                  |                       |               |                   |           |                       |                       |       |       |           |                       |                                    |                       |       |       |           |                       |                                    |
| All Students<br>Percentage of<br>Students                                    | >95%                  | <5%                              | 25.35                 | 14.08         | 36.62             | 23.94     | 60.56                 | CV                    | CV    | CV    | CV        | CV                    | CV                                 | 25.30                 | 19.28 | 28.92 | 26.51     | 55.42                 | 38.35                              |
| All Students Num   | nber of Stude         | nts                              | 18                    | 10            | 26                | 17        | 43                    | CV                    | CV    | CV    | CV        | CV                    |                                    | 21                    | 16    | 24    | 22        | 46                    |                                    |
| African<br>American  |                       |                                  |                       |               |                   |           |                       | CV                    | CV    | CV    | CV        | CV                    | CV                                 |                       |       |       |           |                       |                                    |
| Hispanic   | N<10                  | N<10                             | N<10                  | N<10          | N<10              | N<10      | N<10                  | CV                    | CV    | CV    | CV        | CV                    | CV                                 | N<10                  | N<10  | N<10  | N<10      | N<10                  | 33.15                              |
| Caucasian  | >95%                  | <5%                              | 26.56                 | RV            | 35.94             | RV        | 59.38                 | CV                    | CV    | CV    | CV        | CV                    | CV                                 | 26.58                 | 20.25 | 26.58 | 26.58     | 53.16                 | 46.79                              |
| Economically<br>Disadvantaged  | >95%                  | <5%                              | 28.57                 | RV            | 34.69             | RV        | 53.06                 | CV                    | CV    | CV    | CV        | CV                    | CV                                 | 36.36                 | RV    | 27.27 | RV        | 40.91                 | 28.71                              |
| Non-<br>Economically<br>Disadvantaged  | >95%                  | <5%                              | RV                    | RV            | 40.91             | 36.36     | 77.27                 | CV                    | CV    | CV    | CV        | CV                    | CV                                 | RV                    | RV    | 30.77 | 41.03     | 71.79                 | 55.05                              |
| Students with<br>Disabilities  | N<10                  | N<10                             | N<10                  | N<10          | N<10              | N<10      | N<10                  | CV                    | CV    | CV    | CV        | CV                    | CV                                 | N<10                  | N<10  | N<10  | N<10      | N<10                  | 7.20                               |
| Students<br>without<br>Disabilities  | >95%                  | <5%                              | RV                    | RV            | 40.63             | 26.56     | 67.19                 | CV                    | CV    | CV    | CV        | CV                    | CV                                 | 18.92                 | 20.27 | 31.08 | 29.73     | 60.81                 | 43.12                              |
| Students with the Number (Percent  | •                     | cant cogniti                     | ve disabilities       | who take an a | alternate asses   | ssment:   | RV (RV %)             |                       |       |       |           |                       | CV (CV %)                          |                       |       |       |           |                       | RV (RV %)                          |
| Current<br>English<br>Learners (EL)  |                       |                                  |                       |               |                   |           |                       | CV                    | CV    | CV    | CV        | CV                    | CV                                 |                       |       |       |           |                       |                                    |
| Non-English<br>Learners<br>(includes<br>Former EL<br>Monitored 1-4<br>years) | >95%                  | <5%                              | 25.35                 | 14.08         | 36.62             | 23.94     | 60.56                 | CV                    | CV    | CV    | CV        | CV                    | CV                                 | 25.30                 | 19.28 | 28.92 | 26.51     | 55.42                 | 39.82                              |
| Former<br>English<br>Learner<br>(Monitored 1-4<br>years)                     |                       |                                  |                       |               |                   |           |                       | CV                    | CV    | CV    | CV        | CV                    | CV                                 |                       | 7-7-  |       |           |                       |                                    |
| Recently Arrived (Percent)   | English Lear          | ners (RAEI                       | L) Excluded fro       | m Accountab   | ility Indicators: | Number    | RV (RV %)             |                       |       |       |           |                       | ( %)                               |                       |       |       |           |                       | RV (RV %)                          |
| Homeless   | N<10                  | N<10                             | N<10                  | N<10          | N<10              | N<10      | N<10                  | CV                    | CV    | CV    | CV        | CV                    | CV                                 | N<10                  | N<10  | N<10  | N<10      | N<10                  | 24.51                              |
| Children in<br>Foster Care   | N<10                  | N<10                             | N<10                  | N<10          | N<10              | N<10      | N<10                  | CV                    | CV    | CV    | CV        | CV                    | CV                                 | N<10                  | N<10  | N<10  | N<10      | N<10                  | 19.68                              |
| Children with<br>Parent that is<br>Military<br>Connected                     | N<10                  | N<10                             |                       |               |                   |           |                       | CV                    | CV    | CV    | CV        | CV                    | CV                                 | N<10                  | N<10  | N<10  | N<10      | N<10                  | 41.81                              |





|                        |                    |                                  |                       |       | 2018-2019 |           |                       |                       |       | 201   | 9-2020    |                       |                                    |                       |       | 202   | 0-2021    |                       |                                    |
|------------------------|--------------------|----------------------------------|-----------------------|-------|-----------|-----------|-----------------------|-----------------------|-------|-------|-----------|-----------------------|------------------------------------|-----------------------|-------|-------|-----------|-----------------------|------------------------------------|
|                        | % Tested 2020-2021 | % Not<br>Tested<br>2020-<br>2021 | In Need<br>of Support | Close | Ready     | Exceeding | Ready or<br>Exceeding | In Need<br>of Support | Close | Ready | Exceeding | Ready or<br>Exceeding | State Avg<br>Ready or<br>Exceeding | In Need<br>of Support | Close | Ready | Exceeding | Ready or<br>Exceeding | State Avg<br>Ready or<br>Exceeding |
| Gifted and<br>Talented | N<10               | N<10                             | N<10                  | N<10  | N<10      | N<10      | N<10                  | CV                    | CV    | CV    | CV        | CV                    | CV                                 | N<10                  | N<10  | N<10  | N<10      | N<10                  | 83.95                              |
| Female<br>Students     | >95%               | <5%                              | RV                    | RV    | 38.24     | 29.41     | 67.65                 | CV                    | CV    | CV    | CV        | CV                    | CV                                 | RV                    | RV    | 33.33 | 36.36     | 69.70                 | 38.83                              |
| Male Students          | >95%               | <5%                              | 29.73                 | RV    | 35.14     | RV        | 54.05                 | CV                    | CV    | CV    | CV        | CV                    | CV                                 | 32.00                 | 22.00 | 26.00 | 20.00     | 46.00                 | 37.89                              |
| Migrant                |                    |                                  |                       |       |           |           |                       | CV                    | CV    | CV    | CV        | CV                    | CV                                 |                       |       |       |           |                       |                                    |




| MODULE: Act  | illeveillelit      |                                  |                       |               |                   |           |                       |                       |       |       |           |                       |                                    |                       |       |       |           |                       |                                    |
|--|--------------------|----------------------------------|-----------------------|---------------|-------------------|-----------|-----------------------|-----------------------|-------|-------|-----------|-----------------------|------------------------------------|-----------------------|-------|-------|-----------|-----------------------|------------------------------------|
|  |                    |                                  |                       |               |                   |           |                       |                       |       | 20    | 19-2020   |                       |                                    |                       |       | 202   | 20-2021   |                       |                                    |
|  | % Tested 2020-2021 | % Not<br>Tested<br>2020-<br>2021 | In Need<br>of Support | Close         | Ready             | Exceeding | Ready or<br>Exceeding | In Need<br>of Support | Close | Ready | Exceeding | Ready or<br>Exceeding | State Avg<br>Ready or<br>Exceeding | In Need<br>of Support | Close | Ready | Exceeding | Ready or<br>Exceeding | State Avg<br>Ready or<br>Exceeding |
| 8th Grade Eng  | glish Langu        | age Arts                         | (ELA)                 |               |                   |           |                       |                       |       |       |           |                       |                                    |                       |       |       |           |                       |                                    |
| All Students Percentage of Students  | >95%               | <5%                              | RV                    | RV            | 26.87             | 34.33     | 61.19                 | CV                    | CV    | CV    | CV        | CV                    | CV                                 | 16.67                 | 16.67 | 27.27 | 39.39     | 66.67                 | 42.90                              |
| All Students Nun   | nber of Stude      | nts                              | RV                    | RV            | 18                | 23        | 41                    | CV                    | CV    | CV    | CV        | CV                    |                                    | 11                    | 11    | 18    | 26        | 44                    |                                    |
| African<br>American  |                    |                                  |                       |               |                   |           |                       | CV                    | CV    | CV    | CV        | CV                    | CV                                 |                       |       |       |           |                       |                                    |
| Hispanic   | N<10               | N<10                             | N<10                  | N<10          | N<10              | N<10      | N<10                  | CV                    | CV    | CV    | CV        | CV                    | CV                                 | N<10                  | N<10  | N<10  | N<10      | N<10                  | 35.42                              |
| Caucasian  | >95%               | <5%                              | RV                    | RV            | 27.87             | 36.07     | 63.93                 | CV                    | CV    | CV    | CV        | CV                    | CV                                 | 18.97                 | 17.24 | 27.59 | 36.21     | 63.79                 | 51.31                              |
| Economically<br>Disadvantaged  | >95%               | <5%                              | RV                    | 31.82         | RV                | 27.27     | 50.00                 | CV                    | CV    | CV    | CV        | CV                    | CV                                 | RV                    | RV    | 23.08 | 33.33     | 56.41                 | 32.93                              |
| Non-<br>Economically<br>Disadvantaged  | >95%               | <5%                              | RV                    | RV            | 34.78             | 47.83     | 82.61                 | CV                    | CV    | CV    | CV        | CV                    | CV                                 | RV                    | RV    | 33.33 | 48.15     | 81.48                 | 59.33                              |
| Students with<br>Disabilities  | >95%               | <5%                              | N<10                  | N<10          | N<10              | N<10      | N<10                  | CV                    | CV    | CV    | CV        | CV                    | CV                                 | RV                    | RV    | <5%   | 10.00     | 10.00                 | 5.10                               |
| Students<br>without<br>Disabilities  | >95%               | <5%                              | RV                    | RV            | 30.00             | 38.33     | 68.33                 | CV                    | CV    | CV    | CV        | CV                    | CV                                 | RV                    | RV    | 32.14 | 44.64     | 76.79                 | 48.44                              |
| Students with the<br>Number (Percen  | •                  | ant cogniti                      | ve disabilities       | who take an a | alternate asses   | ssment:   | RV (RV %)             |                       |       |       |           |                       | CV (CV %)                          |                       |       |       |           |                       | RV (RV %)                          |
| Current<br>English<br>Learners (EL)  |                    |                                  | N<10                  | N<10          | N<10              | N<10      | N<10                  | CV                    | CV    | CV    | CV        | CV                    | CV                                 |                       |       |       |           |                       |                                    |
| Non-English<br>Learners<br>(includes<br>Former EL<br>Monitored 1-4<br>years) | >95%               | <5%                              | RV                    | RV            | 27.69             | 35.38     | 63.08                 | CV                    | CV    | CV    | CV        | CV                    | CV                                 | 16.67                 | 16.67 | 27.27 | 39.39     | 66.67                 | 44.89                              |
| Former<br>English<br>Learner<br>(Monitored 1-4<br>years)                     |                    |                                  |                       |               |                   |           |                       | CV                    | CV    | CV    | CV        | CV                    | CV                                 |                       |       |       |           |                       |                                    |
| Recently Arrived (Percent)   | English Lear       | ners (RAEI                       | _) Excluded fro       | m Accountab   | ility Indicators: | : Number  | RV (RV %)             |                       |       |       |           |                       | ( %)                               |                       |       |       |           |                       | RV (RV %)                          |
| Homeless   | N<10               | N<10                             | N<10                  | N<10          | N<10              | N<10      | N<10                  | CV                    | CV    | CV    | CV        | CV                    | CV                                 | N<10                  | N<10  | N<10  | N<10      | N<10                  | 27.29                              |
| Children in<br>Foster Care   | N<10               | N<10                             | N<10                  | N<10          | N<10              | N<10      | N<10                  | CV                    | CV    | CV    | CV        | CV                    | CV                                 | N<10                  | N<10  | N<10  | N<10      | N<10                  | 22.81                              |
| Children with<br>Parent that is<br>Military<br>Connected                     | N<10               | N<10                             |                       |               |                   |           |                       | CV                    | CV    | CV    | CV        | CV                    | CV                                 | N<10                  | N<10  | N<10  | N<10      | N<10                  | 52.90                              |



|                        |                    |                                  |                       |       | 2018-2019 |           |                       |                       |       | 201   | 9-2020    |                       |                                    |                       |       | 202   | 0-2021    |                       |                                    |
|------------------------|--------------------|----------------------------------|-----------------------|-------|-----------|-----------|-----------------------|-----------------------|-------|-------|-----------|-----------------------|------------------------------------|-----------------------|-------|-------|-----------|-----------------------|------------------------------------|
|                        | % Tested 2020-2021 | % Not<br>Tested<br>2020-<br>2021 | In Need<br>of Support | Close | Ready     | Exceeding | Ready or<br>Exceeding | In Need<br>of Support | Close | Ready | Exceeding | Ready or<br>Exceeding | State Avg<br>Ready or<br>Exceeding | In Need<br>of Support | Close | Ready | Exceeding | Ready or<br>Exceeding | State Avg<br>Ready or<br>Exceeding |
| Gifted and<br>Talented | N<10               | N<10                             | N<10                  | N<10  | N<10      | N<10      | N<10                  | CV                    | CV    | CV    | CV        | CV                    | CV                                 | N<10                  | N<10  | N<10  | N<10      | N<10                  | 88.10                              |
| Female<br>Students     | >95%               | <5%                              | RV                    | RV    | 23.33     | 40.00     | 63.33                 | CV                    | CV    | CV    | CV        | CV                    | CV                                 | RV                    | RV    | 20.00 | 42.86     | 62.86                 | 50.40                              |
| Male Students          | >95%               | <5%                              | RV                    | RV    | 29.73     | 29.73     | 59.46                 | CV                    | CV    | CV    | CV        | CV                    | CV                                 | RV                    | RV    | 35.48 | 35.48     | 70.97                 | 35.68                              |
| Migrant                |                    |                                  |                       |       |           |           |                       | CV                    | CV    | CV    | CV        | CV                    | CV                                 |                       |       |       |           |                       |                                    |



| MODULE: Acr  | nevement           |                                  |                       |               |                   |           |                       |                       |       |       |           |                       |                                    |                       |       |       |           |                    |                                    |
|--|--------------------|----------------------------------|-----------------------|---------------|-------------------|-----------|-----------------------|-----------------------|-------|-------|-----------|-----------------------|------------------------------------|-----------------------|-------|-------|-----------|--------------------|------------------------------------|
|  |                    |                                  |                       |               |                   |           |                       |                       |       | 201   | 19-2020   |                       |                                    |                       |       | 202   | 20-2021   |                    |                                    |
|  | % Tested 2020-2021 | % Not<br>Tested<br>2020-<br>2021 | In Need<br>of Support | Close         | Ready             | Exceeding | Ready or<br>Exceeding | In Need<br>of Support | Close | Ready | Exceeding | Ready or<br>Exceeding | State Avg<br>Ready or<br>Exceeding | In Need<br>of Support | Close | Ready | Exceeding | Ready or Exceeding | State Avg<br>Ready or<br>Exceeding |
| 8th Grade Mat  | thematics          |                                  |                       |               |                   |           |                       |                       |       |       |           |                       |                                    |                       |       |       |           |                    |                                    |
| All Students<br>Percentage of<br>Students                                    | >95%               | <5%                              | 16.42                 | 20.90         | 31.34             | 31.34     | 62.69                 | CV                    | CV    | CV    | CV        | CV                    | CV                                 | 18.18                 | 18.18 | 27.27 | 36.36     | 63.64              | 36.02                              |
| All Students Num   | nber of Stude      | nts                              | 11                    | 14            | 21                | 21        | 42                    | CV                    | CV    | CV    | CV        | CV                    |                                    | 12                    | 12    | 18    | 24        | 42                 |                                    |
| African<br>American  |                    |                                  |                       |               |                   |           |                       | CV                    | CV    | CV    | CV        | CV                    | CV                                 |                       |       |       |           |                    |                                    |
| Hispanic   | N<10               | N<10                             | N<10                  | N<10          | N<10              | N<10      | N<10                  | CV                    | CV    | CV    | CV        | CV                    | CV                                 | N<10                  | N<10  | N<10  | N<10      | N<10               | 29.91                              |
| Caucasian  | >95%               | <5%                              | RV                    | RV            | 31.15             | 32.79     | 63.93                 | CV                    | CV    | CV    | CV        | CV                    | CV                                 | 18.97                 | 18.97 | 27.59 | 34.48     | 62.07              | 44.79                              |
| Economically<br>Disadvantaged  | >95%               | <5%                              | RV                    | 25.00         | 34.09             | RV        | 54.55                 | CV                    | CV    | CV    | CV        | CV                    | CV                                 | RV                    | RV    | 30.77 | 23.08     | 53.85              | 25.68                              |
| Non-<br>Economically<br>Disadvantaged  | >95%               | <5%                              | RV                    | RV            | 26.09             | 52.17     | 78.26                 | CV                    | CV    | CV    | CV        | CV                    | CV                                 | RV                    | RV    | 22.22 | 55.56     | 77.78              | 53.14                              |
| Students with<br>Disabilities  | >95%               | <5%                              | N<10                  | N<10          | N<10              | N<10      | N<10                  | CV                    | CV    | CV    | CV        | CV                    | CV                                 | RV                    | RV    | <5%   | 10.00     | 10.00              | 4.05                               |
| Students<br>without<br>Disabilities  | >95%               | <5%                              | RV                    | RV            | 35.00             | 35.00     | 70.00                 | CV                    | CV    | CV    | CV        | CV                    | CV                                 | RV                    | RV    | 32.14 | 41.07     | 73.21              | 40.72                              |
| Students with the Number (Percent  | •                  | ant cogniti                      | ve disabilities       | who take an a | alternate asses   | ssment:   | RV (RV %)             |                       |       |       |           |                       | CV (CV %)                          |                       |       |       |           |                    | RV (RV %)                          |
| Current<br>English<br>Learners (EL)  |                    |                                  | N<10                  | N<10          | N<10              | N<10      | N<10                  | CV                    | CV    | CV    | CV        | CV                    | CV                                 |                       |       |       |           |                    |                                    |
| Non-English<br>Learners<br>(includes<br>Former EL<br>Monitored 1-4<br>years) | >95%               | <5%                              | 15.38                 | 21.54         | 30.77             | 32.31     | 63.08                 | CV                    | CV    | CV    | CV        | CV                    | CV                                 | 18.18                 | 18.18 | 27.27 | 36.36     | 63.64              | 37.59                              |
| Former<br>English<br>Learner<br>(Monitored 1-4<br>years)                     |                    |                                  |                       |               |                   |           |                       | CV                    | CV    | CV    | CV        | CV                    | CV                                 |                       |       |       |           |                    |                                    |
| Recently Arrived (Percent)   | English Lear       | ners (RAEI                       | L) Excluded fro       | m Accountab   | ility Indicators: | Number    | RV (RV %)             |                       |       |       |           |                       | ( %)                               |                       |       |       |           |                    | RV (RV %)                          |
| Homeless   | N<10               | N<10                             | N<10                  | N<10          | N<10              | N<10      | N<10                  | CV                    | CV    | CV    | CV        | CV                    | CV                                 | N<10                  | N<10  | N<10  | N<10      | N<10               | 18.48                              |
| Children in<br>Foster Care   | N<10               | N<10                             | N<10                  | N<10          | N<10              | N<10      | N<10                  | CV                    | CV    | CV    | CV        | CV                    | CV                                 | N<10                  | N<10  | N<10  | N<10      | N<10               | 16.37                              |
| Children with<br>Parent that is<br>Military<br>Connected                     | N<10               | N<10                             |                       |               |                   |           |                       | CV                    | CV    | CV    | CV        | CV                    | CV                                 | N<10                  | N<10  | N<10  | N<10      | N<10               | 47.77                              |





|                        |                    |                                  |                       |       | 2018-2019 |           |                       |                       |       | 201   | 9-2020    |                       |                                    |                       |       | 202   | 0-2021    |                       |                                    |
|------------------------|--------------------|----------------------------------|-----------------------|-------|-----------|-----------|-----------------------|-----------------------|-------|-------|-----------|-----------------------|------------------------------------|-----------------------|-------|-------|-----------|-----------------------|------------------------------------|
|                        | % Tested 2020-2021 | % Not<br>Tested<br>2020-<br>2021 | In Need<br>of Support | Close | Ready     | Exceeding | Ready or<br>Exceeding | In Need<br>of Support | Close | Ready | Exceeding | Ready or<br>Exceeding | State Avg<br>Ready or<br>Exceeding | In Need<br>of Support | Close | Ready | Exceeding | Ready or<br>Exceeding | State Avg<br>Ready or<br>Exceeding |
| Gifted and<br>Talented | N<10               | N<10                             | N<10                  | N<10  | N<10      | N<10      | N<10                  | CV                    | CV    | CV    | CV        | CV                    | CV                                 | N<10                  | N<10  | N<10  | N<10      | N<10                  | 78.68                              |
| Female<br>Students     | >95%               | <5%                              | RV                    | RV    | 40.00     | 16.67     | 56.67                 | CV                    | CV    | CV    | CV        | CV                    | CV                                 | RV                    | RV    | 37.14 | 28.57     | 65.71                 | 36.43                              |
| Male Students          | >95%               | <5%                              | RV                    | RV    | 24.32     | 43.24     | 67.57                 | CV                    | CV    | CV    | CV        | CV                    | CV                                 | RV                    | RV    | 16.13 | 45.16     | 61.29                 | 35.63                              |
| Migrant                |                    |                                  |                       |       |           |           |                       | CV                    | CV    | CV    | CV        | CV                    | CV                                 |                       |       |       |           |                       |                                    |



| MODULE: Ach  | nievement          |                                  |                       |               |                   |           |                       |                       |       |       |           |                       |                                    | r                     |       |       |           |                       |                                    |
|--|--------------------|----------------------------------|-----------------------|---------------|-------------------|-----------|-----------------------|-----------------------|-------|-------|-----------|-----------------------|------------------------------------|-----------------------|-------|-------|-----------|-----------------------|------------------------------------|
|  |                    |                                  |                       |               |                   |           |                       |                       |       | 201   | 9-2020    |                       |                                    |                       |       | 202   | 0-2021    |                       |                                    |
|  | % Tested 2020-2021 | % Not<br>Tested<br>2020-<br>2021 | In Need<br>of Support | Close         | Ready             | Exceeding | Ready or<br>Exceeding | In Need<br>of Support | Close | Ready | Exceeding | Ready or<br>Exceeding | State Avg<br>Ready or<br>Exceeding | In Need<br>of Support | Close | Ready | Exceeding | Ready or<br>Exceeding | State Avg<br>Ready or<br>Exceeding |
| 8th Grade Sci  | ence               |                                  |                       |               |                   |           |                       |                       |       |       |           |                       |                                    |                       |       |       |           |                       |                                    |
| All Students<br>Percentage of<br>Students                                    | >95%               | <5%                              | 19.40                 | 25.37         | 26.87             | 28.36     | 55.22                 | CV                    | CV    | CV    | CV        | CV                    | CV                                 | 31.82                 | 18.18 | 24.24 | 25.76     | 50.00                 | 35.96                              |
| All Students Num   | nber of Studer     | nts                              | 13                    | 17            | 18                | 19        | 37                    | CV                    | CV    | CV    | CV        | CV                    |                                    | 21                    | 12    | 16    | 17        | 33                    |                                    |
| African<br>American  |                    |                                  |                       |               |                   |           |                       | CV                    | CV    | CV    | CV        | CV                    | CV                                 |                       |       |       |           |                       |                                    |
| Hispanic   | N<10               | N<10                             | N<10                  | N<10          | N<10              | N<10      | N<10                  | CV                    | CV    | CV    | CV        | CV                    | CV                                 | N<10                  | N<10  | N<10  | N<10      | N<10                  | 29.02                              |
| Caucasian  | >95%               | <5%                              | 16.39                 | 24.59         | 27.87             | 31.15     | 59.02                 | CV                    | CV    | CV    | CV        | CV                    | CV                                 | 34.48                 | 18.97 | 20.69 | 25.86     | 46.55                 | 44.64                              |
| Economically<br>Disadvantaged  | >95%               | <5%                              | RV                    | 31.82         | 29.55             | RV        | 47.73                 | CV                    | CV    | CV    | CV        | CV                    | CV                                 | 38.46                 | RV    | RV    | 23.08     | 43.59                 | 26.63                              |
| Non-<br>Economically<br>Disadvantaged  | >95%               | <5%                              | RV                    | RV            | 21.74             | 47.83     | 69.57                 | CV                    | CV    | CV    | CV        | CV                    | CV                                 | RV                    | RV    | 29.63 | 29.63     | 59.26                 | 51.37                              |
| Students with<br>Disabilities  | >95%               | <5%                              | N<10                  | N<10          | N<10              | N<10      | N<10                  | CV                    | CV    | CV    | CV        | CV                    | CV                                 | RV                    | RV    | 10.00 | <5%       | 10.00                 | 6.59                               |
| Students<br>without<br>Disabilities  | >95%               | <5%                              | RV                    | RV            | 26.67             | 31.67     | 58.33                 | CV                    | CV    | CV    | CV        | CV                    | CV                                 | 21.43                 | 21.43 | 26.79 | 30.36     | 57.14                 | 40.27                              |
| Students with the<br>Number (Percent   | -                  | ant cogniti                      | ive disabilities      | who take an a | alternate asses   | sment:    | RV (RV %)             |                       |       |       |           |                       | CV (CV %)                          |                       |       |       |           |                       | RV (RV %)                          |
| Current<br>English<br>Learners (EL)  |                    |                                  | N<10                  | N<10          | N<10              | N<10      | N<10                  | CV                    | CV    | CV    | CV        | CV                    | CV                                 |                       |       |       |           |                       |                                    |
| Non-English<br>Learners<br>(includes<br>Former EL<br>Monitored 1-4<br>years) | >95%               | <5%                              | 16.92                 | 26.15         | 27.69             | 29.23     | 56.92                 | CV                    | CV    | CV    | CV        | CV                    | CV                                 | 31.82                 | 18.18 | 24.24 | 25.76     | 50.00                 | 37.73                              |
| Former<br>English<br>Learner<br>(Monitored 1-4<br>years)                     |                    |                                  |                       |               |                   |           |                       | CV                    | CV    | CV    | CV        | CV                    | CV                                 |                       |       |       |           |                       |                                    |
| Recently Arrived (Percent)   | English Lear       | ners (RAEI                       | L) Excluded fro       | m Accountab   | ility Indicators: | Number    | RV (RV %)             |                       |       |       |           |                       | ( %)                               |                       |       |       |           |                       | RV (RV %)                          |
| Homeless   | N<10               | N<10                             | N<10                  | N<10          | N<10              | N<10      | N<10                  | CV                    | CV    | CV    | CV        | CV                    | CV                                 | N<10                  | N<10  | N<10  | N<10      | N<10                  | 19.59                              |
| Children in<br>Foster Care   | N<10               | N<10                             | N<10                  | N<10          | N<10              | N<10      | N<10                  | CV                    | CV    | CV    | CV        | CV                    | CV                                 | N<10                  | N<10  | N<10  | N<10      | N<10                  | 16.86                              |
| Children with<br>Parent that is<br>Military<br>Connected                     | N<10               | N<10                             |                       |               |                   |           |                       | CV                    | CV    | CV    | CV        | CV                    | CV                                 | N<10                  | N<10  | N<10  | N<10      | N<10                  | 47.03                              |



|                        |                    |                                  |                       |       | 2018-2019 |           |                       |                       |       | 201   | 9-2020    |                       |                                    |                       |       | 202   | 0-2021    |                       |                                    |
|------------------------|--------------------|----------------------------------|-----------------------|-------|-----------|-----------|-----------------------|-----------------------|-------|-------|-----------|-----------------------|------------------------------------|-----------------------|-------|-------|-----------|-----------------------|------------------------------------|
|                        | % Tested 2020-2021 | % Not<br>Tested<br>2020-<br>2021 | In Need<br>of Support | Close | Ready     | Exceeding | Ready or<br>Exceeding | In Need<br>of Support | Close | Ready | Exceeding | Ready or<br>Exceeding | State Avg<br>Ready or<br>Exceeding | In Need<br>of Support | Close | Ready | Exceeding | Ready or<br>Exceeding | State Avg<br>Ready or<br>Exceeding |
| Gifted and<br>Talented | N<10               | N<10                             | N<10                  | N<10  | N<10      | N<10      | N<10                  | CV                    | CV    | CV    | CV        | CV                    | CV                                 | N<10                  | N<10  | N<10  | N<10      | N<10                  | 80.64                              |
| Female<br>Students     | >95%               | <5%                              | RV                    | RV    | 30.00     | 23.33     | 53.33                 | CV                    | CV    | CV    | CV        | CV                    | CV                                 | 40.00                 | RV    | RV    | 17.14     | 34.29                 | 36.82                              |
| Male Students          | >95%               | <5%                              | RV                    | 27.03 | RV        | 32.43     | 56.76                 | CV                    | CV    | CV    | CV        | CV                    | CV                                 | RV                    | RV    | 32.26 | 35.48     | 67.74                 | 35.12                              |
| Migrant                |                    |                                  |                       |       |           |           |                       | CV                    | CV    | CV    | CV        | CV                    | CV                                 |                       |       |       |           |                       |                                    |



| MODULE: Ach  | nievement          |                                  |                       |               |                   |           |                       |                       |       |       |           |                       |                                    |                       |       |       |           |                       |                                    |
|--|--------------------|----------------------------------|-----------------------|---------------|-------------------|-----------|-----------------------|-----------------------|-------|-------|-----------|-----------------------|------------------------------------|-----------------------|-------|-------|-----------|-----------------------|------------------------------------|
|  |                    |                                  |                       |               |                   |           |                       |                       |       | 201   | 19-2020   |                       |                                    |                       |       | 202   | 0-2021    |                       |                                    |
|  | % Tested 2020-2021 | % Not<br>Tested<br>2020-<br>2021 | In Need<br>of Support | Close         | Ready             | Exceeding | Ready or<br>Exceeding | In Need<br>of Support | Close | Ready | Exceeding | Ready or<br>Exceeding | State Avg<br>Ready or<br>Exceeding | In Need<br>of Support | Close | Ready | Exceeding | Ready or<br>Exceeding | State Avg<br>Ready or<br>Exceeding |
| 9th Grade Eng  | glish Langu        | age Arts                         | (ELA)                 |               |                   |           |                       |                       |       |       |           |                       |                                    |                       |       |       |           |                       |                                    |
| All Students<br>Percentage of<br>Students                                    | >95%               | <5%                              | RV                    | RV            | 21.21             | 53.03     | 74.24                 | CV                    | CV    | CV    | CV        | CV                    | CV                                 | 30.56                 | RV    | RV    | 30.56     | 58.33                 | 38.05                              |
| All Students Num   | nber of Stude      | nts                              | RV                    | RV            | 14                | 35        | 49                    | CV                    | CV    | CV    | CV        | CV                    |                                    | 22                    | RV    | RV    | 22        | 42                    |                                    |
| African<br>American  |                    |                                  |                       |               |                   |           |                       | CV                    | CV    | CV    | CV        | CV                    | CV                                 |                       |       |       |           |                       |                                    |
| Hispanic   | N<10               | N<10                             | N<10                  | N<10          | N<10              | N<10      | N<10                  | CV                    | CV    | CV    | CV        | CV                    | CV                                 | N<10                  | N<10  | N<10  | N<10      | N<10                  | 30.93                              |
| Caucasian  | >95%               | <5%                              | RV                    | RV            | 21.67             | 53.33     | 75.00                 | CV                    | CV    | CV    | CV        | CV                    | CV                                 | RV                    | RV    | 28.57 | 31.75     | 60.32                 | 45.70                              |
| Economically<br>Disadvantaged  | >95%               | <5%                              | RV                    | RV            | 28.21             | 48.72     | 76.92                 | CV                    | CV    | CV    | CV        | CV                    | CV                                 | 35.14                 | RV    | RV    | 24.32     | 48.65                 | 28.18                              |
| Non-<br>Economically<br>Disadvantaged  | >95%               | <5%                              | RV                    | RV            | 11.11             | 59.26     | 70.37                 | CV                    | CV    | CV    | CV        | CV                    | CV                                 | RV                    | RV    | 31.43 | 37.14     | 68.57                 | 52.57                              |
| Students with<br>Disabilities  | N<10               | N<10                             | N<10                  | N<10          | N<10              | N<10      | N<10                  | CV                    | CV    | CV    | CV        | CV                    | CV                                 | N<10                  | N<10  | N<10  | N<10      | N<10                  | 4.38                               |
| Students<br>without<br>Disabilities  | >95%               | <5%                              | RV                    | RV            | 22.81             | 61.40     | 84.21                 | CV                    | CV    | CV    | CV        | CV                    | CV                                 | RV                    | RV    | 30.30 | 33.33     | 63.64                 | 43.04                              |
| Students with the<br>Number (Percent   |                    | ant cogniti                      | ve disabilities       | who take an a | alternate asses   | ssment:   | RV (RV %)             |                       |       |       |           |                       | CV (CV %)                          |                       |       |       |           |                       | RV (RV %)                          |
| Current<br>English<br>Learners (EL)  |                    |                                  | N<10                  | N<10          | N<10              | N<10      | N<10                  | CV                    | CV    | CV    | CV        | CV                    | CV                                 |                       |       |       |           |                       |                                    |
| Non-English<br>Learners<br>(includes<br>Former EL<br>Monitored 1-4<br>years) | >95%               | <5%                              | RV                    | RV            | 21.54             | 53.85     | 75.38                 | CV                    | CV    | CV    | CV        | CV                    | CV                                 | 30.56                 | RV    | RV    | 30.56     | 58.33                 | 40.02                              |
| Former<br>English<br>Learner<br>(Monitored 1-4<br>years)                     |                    |                                  |                       |               |                   |           |                       | CV                    | CV    | CV    | CV        | CV                    | CV                                 |                       |       |       |           |                       |                                    |
| Recently Arrived (Percent)   | English Lear       | ners (RAEL                       | .) Excluded fro       | m Accountab   | ility Indicators: | Number    | RV (RV %)             |                       |       |       |           |                       | ( %)                               |                       |       |       |           |                       | RV (RV %)                          |
| Homeless   | N<10               | N<10                             | N<10                  | N<10          | N<10              | N<10      | N<10                  | CV                    | CV    | CV    | CV        | CV                    | CV                                 | N<10                  | N<10  | N<10  | N<10      | N<10                  | 24.83                              |
| Children in<br>Foster Care   | N<10               | N<10                             |                       |               |                   |           |                       | CV                    | CV    | CV    | CV        | CV                    | CV                                 | N<10                  | N<10  | N<10  | N<10      | N<10                  | 19.08                              |
| Children with<br>Parent that is<br>Military<br>Connected                     | N<10               | N<10                             | N<10                  | N<10          | N<10              | N<10      | N<10                  | CV                    | CV    | CV    | CV        | CV                    | CV                                 | N<10                  | N<10  | N<10  | N<10      | N<10                  | 52.09                              |



|                        |                    |                                  |                       |       | 2018-2019 |           |                       |                       |       | 201   | 9-2020    |                       |                                    |                       |       | 202   | 0-2021    |                       |                                    |
|------------------------|--------------------|----------------------------------|-----------------------|-------|-----------|-----------|-----------------------|-----------------------|-------|-------|-----------|-----------------------|------------------------------------|-----------------------|-------|-------|-----------|-----------------------|------------------------------------|
|                        | % Tested 2020-2021 | % Not<br>Tested<br>2020-<br>2021 | In Need<br>of Support | Close | Ready     | Exceeding | Ready or<br>Exceeding | In Need<br>of Support | Close | Ready | Exceeding | Ready or<br>Exceeding | State Avg<br>Ready or<br>Exceeding | In Need<br>of Support | Close | Ready | Exceeding | Ready or<br>Exceeding | State Avg<br>Ready or<br>Exceeding |
| Gifted and<br>Talented | N<10               | N<10                             | N<10                  | N<10  | N<10      | N<10      | N<10                  | CV                    | CV    | CV    | CV        | CV                    | CV                                 | N<10                  | N<10  | N<10  | N<10      | N<10                  | 84.01                              |
| Female<br>Students     | >95%               | <5%                              | RV                    | RV    | 23.53     | 64.71     | 88.24                 | CV                    | CV    | CV    | CV        | CV                    | CV                                 | RV                    | RV    | 39.39 | 42.42     | 81.82                 | 45.24                              |
| Male Students          | >95%               | <5%                              | RV                    | RV    | 18.75     | 40.63     | 59.38                 | CV                    | CV    | CV    | CV        | CV                    | CV                                 | 46.15                 | RV    | RV    | 20.51     | 38.46                 | 31.19                              |
| Migrant                |                    |                                  |                       |       |           |           |                       | CV                    | CV    | CV    | CV        | CV                    | CV                                 |                       |       |       |           |                       |                                    |



| MODULE: Ach  | nievement          |                                  |                       |               |                   |           |                       |                       |       |       |           |                       |                                    |                       |       |       |           |                       |                                    |
|--|--------------------|----------------------------------|-----------------------|---------------|-------------------|-----------|-----------------------|-----------------------|-------|-------|-----------|-----------------------|------------------------------------|-----------------------|-------|-------|-----------|-----------------------|------------------------------------|
|  |                    |                                  |                       |               |                   |           |                       |                       |       | 201   | 19-2020   |                       |                                    |                       |       | 202   | 0-2021    |                       |                                    |
|  | % Tested 2020-2021 | % Not<br>Tested<br>2020-<br>2021 | In Need<br>of Support | Close         | Ready             | Exceeding | Ready or<br>Exceeding | In Need<br>of Support | Close | Ready | Exceeding | Ready or<br>Exceeding | State Avg<br>Ready or<br>Exceeding | In Need<br>of Support | Close | Ready | Exceeding | Ready or<br>Exceeding | State Avg<br>Ready or<br>Exceeding |
| 9th Grade Mat  | thematics          |                                  |                       |               |                   |           |                       |                       |       |       |           |                       |                                    |                       |       |       |           |                       |                                    |
| All Students Percentage of Students  | >95%               | <5%                              | 19.70                 | 18.18         | 33.33             | 28.79     | 62.12                 | CV                    | CV    | CV    | CV        | CV                    | CV                                 | 31.94                 | RV    | 31.94 | RV        | 43.06                 | 26.71                              |
| All Students Num   | nber of Stude      | nts                              | 13                    | 12            | 22                | 19        | 41                    | CV                    | CV    | CV    | CV        | CV                    |                                    | 23                    | RV    | 23    | RV        | 31                    |                                    |
| African<br>American  |                    |                                  |                       |               |                   |           |                       | CV                    | CV    | CV    | CV        | CV                    | CV                                 |                       |       |       |           |                       |                                    |
| Hispanic   | N<10               | N<10                             | N<10                  | N<10          | N<10              | N<10      | N<10                  | CV                    | CV    | CV    | CV        | CV                    | CV                                 | N<10                  | N<10  | N<10  | N<10      | N<10                  | 20.63                              |
| Caucasian  | >95%               | <5%                              | 18.33                 | 18.33         | 35.00             | 28.33     | 63.33                 | CV                    | CV    | CV    | CV        | CV                    | CV                                 | 31.75                 | RV    | 33.33 | RV        | 42.86                 | 33.49                              |
| Economically<br>Disadvantaged  | >95%               | <5%                              | RV                    | RV            | 38.46             | 28.21     | 66.67                 | CV                    | CV    | CV    | CV        | CV                    | CV                                 | 43.24                 | RV    | 29.73 | RV        | 35.14                 | 17.51                              |
| Non-<br>Economically<br>Disadvantaged  | >95%               | <5%                              | RV                    | RV            | 25.93             | 29.63     | 55.56                 | CV                    | CV    | CV    | CV        | CV                    | CV                                 | RV                    | 28.57 | 34.29 | RV        | 51.43                 | 40.31                              |
| Students with<br>Disabilities  | N<10               | N<10                             | N<10                  | N<10          | N<10              | N<10      | N<10                  | CV                    | CV    | CV    | CV        | CV                    | CV                                 | N<10                  | N<10  | N<10  | N<10      | N<10                  | 3.89                               |
| Students<br>without<br>Disabilities  | >95%               | <5%                              | RV                    | RV            | 36.84             | 33.33     | 70.18                 | CV                    | CV    | CV    | CV        | CV                    | CV                                 | RV                    | 27.27 | 34.85 | RV        | 46.97                 | 30.10                              |
| Students with the  |                    | cant cogniti                     | ive disabilities      | who take an a | alternate asses   | ssment:   | RV (RV %)             |                       |       |       |           |                       | CV (CV %)                          |                       |       |       |           |                       | RV (RV %)                          |
| Current<br>English<br>Learners (EL)  |                    |                                  | N<10                  | N<10          | N<10              | N<10      | N<10                  | CV                    | CV    | CV    | CV        | CV                    | CV                                 |                       |       |       |           |                       |                                    |
| Non-English<br>Learners<br>(includes<br>Former EL<br>Monitored 1-4<br>years) | >95%               | <5%                              | 18.46                 | 18.46         | 33.85             | 29.23     | 63.08                 | CV                    | CV    | CV    | CV        | CV                    | CV                                 | 31.94                 | RV    | 31.94 | RV        | 43.06                 | 28.24                              |
| Former<br>English<br>Learner<br>(Monitored 1-4<br>years)                     |                    |                                  |                       |               |                   |           |                       | CV                    | CV    | CV    | CV        | CV                    | CV                                 |                       |       |       |           |                       |                                    |
| Recently Arrived (Percent)   | English Lear       | ners (RAEI                       | L) Excluded fro       | om Accountab  | ility Indicators: | Number    | RV (RV %)             |                       |       |       |           |                       | ( %)                               |                       |       |       |           |                       | RV (RV %)                          |
| Homeless   | N<10               | N<10                             | N<10                  | N<10          | N<10              | N<10      | N<10                  | CV                    | CV    | CV    | CV        | CV                    | CV                                 | N<10                  | N<10  | N<10  | N<10      | N<10                  | 13.31                              |
| Children in<br>Foster Care   | N<10               | N<10                             |                       |               |                   |           |                       | CV                    | CV    | CV    | CV        | CV                    | CV                                 | N<10                  | N<10  | N<10  | N<10      | N<10                  | 12.82                              |
| Children with<br>Parent that is<br>Military<br>Connected                     | N<10               | N<10                             | N<10                  | N<10          | N<10              | N<10      | N<10                  | CV                    | CV    | CV    | CV        | CV                    | CV                                 | N<10                  | N<10  | N<10  | N<10      | N<10                  | 41.56                              |



|                        |                    |                                  |                       |       | 2018-2019 |           |                       |                       |       | 201   | 9-2020    |                       |                                    |                       |       | 202   | 20-2021   |                       |                                    |
|------------------------|--------------------|----------------------------------|-----------------------|-------|-----------|-----------|-----------------------|-----------------------|-------|-------|-----------|-----------------------|------------------------------------|-----------------------|-------|-------|-----------|-----------------------|------------------------------------|
|                        | % Tested 2020-2021 | % Not<br>Tested<br>2020-<br>2021 | In Need<br>of Support | Close | Ready     | Exceeding | Ready or<br>Exceeding | In Need<br>of Support | Close | Ready | Exceeding | Ready or<br>Exceeding | State Avg<br>Ready or<br>Exceeding | In Need<br>of Support | Close | Ready | Exceeding | Ready or<br>Exceeding | State Avg<br>Ready or<br>Exceeding |
| Gifted and<br>Talented | N<10               | N<10                             | N<10                  | N<10  | N<10      | N<10      | N<10                  | CV                    | CV    | CV    | CV        | CV                    | CV                                 | N<10                  | N<10  | N<10  | N<10      | N<10                  | 70.07                              |
| Female<br>Students     | >95%               | <5%                              | RV                    | RV    | 35.29     | 35.29     | 70.59                 | CV                    | CV    | CV    | CV        | CV                    | CV                                 | RV                    | 33.33 | 30.30 | RV        | 42.42                 | 26.80                              |
| Male Students          | >95%               | <5%                              | 31.25                 | RV    | 31.25     | RV        | 53.13                 | CV                    | CV    | CV    | CV        | CV                    | CV                                 | 38.46                 | RV    | 33.33 | RV        | 43.59                 | 26.62                              |
| Migrant                |                    |                                  |                       |       |           |           |                       | CV                    | CV    | CV    | CV        | CV                    | CV                                 |                       |       |       |           |                       |                                    |




| MODULE: Acr  | nevement              | 1                                |                       |               |                   |           |                       |                       |       |       |           |                       |                                    |                       |       |       |           |                       |                                    |
|--|-----------------------|----------------------------------|-----------------------|---------------|-------------------|-----------|-----------------------|-----------------------|-------|-------|-----------|-----------------------|------------------------------------|-----------------------|-------|-------|-----------|-----------------------|------------------------------------|
|  |                       |                                  |                       |               |                   |           |                       |                       |       | 201   | 9-2020    |                       |                                    |                       |       | 202   | 20-2021   |                       |                                    |
|  | % Tested<br>2020-2021 | % Not<br>Tested<br>2020-<br>2021 | In Need<br>of Support | Close         | Ready             | Exceeding | Ready or<br>Exceeding | In Need<br>of Support | Close | Ready | Exceeding | Ready or<br>Exceeding | State Avg<br>Ready or<br>Exceeding | In Need<br>of Support | Close | Ready | Exceeding | Ready or<br>Exceeding | State Avg<br>Ready or<br>Exceeding |
| 9th Grade Sci  | ence                  |                                  |                       |               |                   |           |                       |                       |       |       |           |                       |                                    |                       |       |       |           |                       |                                    |
| All Students Percentage of Students  | >95%                  | <5%                              | RV                    | 27.69         | RV                | 35.38     | 60.00                 | CV                    | CV    | CV    | CV        | CV                    | CV                                 | 33.33                 | 19.44 | 29.17 | 18.06     | 47.22                 | 31.27                              |
| All Students Num   | ber of Studer         | nts                              | RV                    | 18            | RV                | 23        | 39                    | CV                    | CV    | CV    | CV        | CV                    |                                    | 24                    | 14    | 21    | 13        | 34                    |                                    |
| African<br>American  |                       |                                  |                       |               |                   |           |                       | CV                    | CV    | CV    | CV        | CV                    | CV                                 |                       |       |       |           |                       |                                    |
| Hispanic   | N<10                  | N<10                             | N<10                  | N<10          | N<10              | N<10      | N<10                  | CV                    | CV    | CV    | CV        | CV                    | CV                                 | N<10                  | N<10  | N<10  | N<10      | N<10                  | 23.26                              |
| Caucasian  | >95%                  | <5%                              | RV                    | 27.12         | RV                | 37.29     | 62.71                 | CV                    | CV    | CV    | CV        | CV                    | CV                                 | 33.33                 | 19.05 | 28.57 | 19.05     | 47.62                 | 39.00                              |
| Economically<br>Disadvantaged  | >95%                  | <5%                              | RV                    | RV            | 28.95             | 34.21     | 63.16                 | CV                    | CV    | CV    | CV        | CV                    | CV                                 | 40.54                 | RV    | RV    | 16.22     | 35.14                 | 21.78                              |
| Non-<br>Economically<br>Disadvantaged  | >95%                  | <5%                              | RV                    | RV            | 18.52             | 37.04     | 55.56                 | CV                    | CV    | CV    | CV        | CV                    | CV                                 | RV                    | RV    | 40.00 | 20.00     | 60.00                 | 45.31                              |
| Students with<br>Disabilities  | N<10                  | N<10                             | N<10                  | N<10          | N<10              | N<10      | N<10                  | CV                    | CV    | CV    | CV        | CV                    | CV                                 | N<10                  | N<10  | N<10  | N<10      | N<10                  | 5.70                               |
| Students<br>without<br>Disabilities  | >95%                  | <5%                              | RV                    | 29.82         | RV                | 40.35     | 64.91                 | CV                    | CV    | CV    | CV        | CV                    | CV                                 | 27.27                 | 21.21 | 31.82 | 19.70     | 51.52                 | 35.06                              |
| Students with the Number (Percent  | Ü                     | ant cogniti                      | ve disabilities       | who take an a | alternate asses   | ssment:   | RV (RV %)             |                       |       |       |           |                       | CV (CV %)                          |                       |       |       |           |                       | RV (RV %)                          |
| Current<br>English<br>Learners (EL)  |                       |                                  | N<10                  | N<10          | N<10              | N<10      | N<10                  | CV                    | CV    | CV    | CV        | CV                    | CV                                 |                       |       |       |           |                       |                                    |
| Non-English<br>Learners<br>(includes<br>Former EL<br>Monitored 1-4<br>years) | >95%                  | <5%                              | RV                    | 28.13         | RV                | 35.94     | 60.94                 | CV                    | CV    | CV    | CV        | CV                    | CV                                 | 33.33                 | 19.44 | 29.17 | 18.06     | 47.22                 | 33.04                              |
| Former<br>English<br>Learner<br>(Monitored 1-4<br>years)                     |                       |                                  |                       |               |                   |           |                       | CV                    | cv    | CV    | CV        | CV                    | CV                                 |                       |       |       |           |                       |                                    |
| Recently Arrived (Percent)   | English Lear          | ners (RAEL                       | L) Excluded fro       | m Accountab   | ility Indicators: | Number    | RV (RV %)             |                       |       |       |           |                       | ( %)                               |                       |       |       |           |                       | RV (RV %)                          |
| Homeless   | N<10                  | N<10                             | N<10                  | N<10          | N<10              | N<10      | N<10                  | CV                    | CV    | CV    | CV        | CV                    | CV                                 | N<10                  | N<10  | N<10  | N<10      | N<10                  | 16.87                              |
| Children in<br>Foster Care   | N<10                  | N<10                             |                       |               |                   |           |                       | CV                    | CV    | CV    | CV        | CV                    | CV                                 | N<10                  | N<10  | N<10  | N<10      | N<10                  | 13.46                              |
| Children with<br>Parent that is<br>Military<br>Connected                     | N<10                  | N<10                             | N<10                  | N<10          | N<10              | N<10      | N<10                  | CV                    | CV    | CV    | CV        | CV                    | CV                                 | N<10                  | N<10  | N<10  | N<10      | N<10                  | 44.88                              |



|                        |                    |                                  |                       |       | 2018-2019 |           |                       |                       |       | 201   | 9-2020    |                       |                                    |                       |       | 202   | 0-2021    |                       |                                    |
|------------------------|--------------------|----------------------------------|-----------------------|-------|-----------|-----------|-----------------------|-----------------------|-------|-------|-----------|-----------------------|------------------------------------|-----------------------|-------|-------|-----------|-----------------------|------------------------------------|
|                        | % Tested 2020-2021 | % Not<br>Tested<br>2020-<br>2021 | In Need<br>of Support | Close | Ready     | Exceeding | Ready or<br>Exceeding | In Need<br>of Support | Close | Ready | Exceeding | Ready or<br>Exceeding | State Avg<br>Ready or<br>Exceeding | In Need<br>of Support | Close | Ready | Exceeding | Ready or<br>Exceeding | State Avg<br>Ready or<br>Exceeding |
| Gifted and<br>Talented | N<10               | N<10                             | N<10                  | N<10  | N<10      | N<10      | N<10                  | CV                    | CV    | CV    | CV        | CV                    | CV                                 | N<10                  | N<10  | N<10  | N<10      | N<10                  | 74.96                              |
| Female<br>Students     | >95%               | <5%                              | RV                    | RV    | 24.24     | 45.45     | 69.70                 | CV                    | CV    | CV    | CV        | CV                    | CV                                 | RV                    | RV    | 51.52 | 15.15     | 66.67                 | 32.27                              |
| Male Students          | >95%               | <5%                              | RV                    | 31.25 | RV        | 25.00     | 50.00                 | CV                    | CV    | CV    | CV        | CV                    | CV                                 | 48.72                 | RV    | RV    | 20.51     | 30.77                 | 30.32                              |
| Migrant                |                    |                                  |                       |       |           |           |                       | CV                    | CV    | CV    | CV        | CV                    | CV                                 |                       |       |       |           |                       |                                    |



| MODULE: Ach  | nievement          |                                  |                       |               |                   |           |                       |                       |       |       |           |                       |                                    |                       |       |       |           |                       |                                    |
|--|--------------------|----------------------------------|-----------------------|---------------|-------------------|-----------|-----------------------|-----------------------|-------|-------|-----------|-----------------------|------------------------------------|-----------------------|-------|-------|-----------|-----------------------|------------------------------------|
|  |                    |                                  |                       |               |                   |           |                       |                       |       | 201   | 9-2020    |                       |                                    |                       |       | 202   | 0-2021    |                       |                                    |
|  | % Tested 2020-2021 | % Not<br>Tested<br>2020-<br>2021 | In Need<br>of Support | Close         | Ready             | Exceeding | Ready or<br>Exceeding | In Need<br>of Support | Close | Ready | Exceeding | Ready or<br>Exceeding | State Avg<br>Ready or<br>Exceeding | In Need<br>of Support | Close | Ready | Exceeding | Ready or<br>Exceeding | State Avg<br>Ready or<br>Exceeding |
| 10th Grade En  | nglish Lang        | uage Arts                        | s (ELA)               |               |                   |           |                       |                       |       |       |           |                       |                                    |                       |       |       |           |                       |                                    |
| All Students<br>Percentage of<br>Students                                    | >95%               | <5%                              | 23.94                 | 22.54         | 21.13             | 32.39     | 53.52                 | CV                    | CV    | CV    | CV        | CV                    | CV                                 | 36.51                 | 19.05 | 22.22 | 22.22     | 44.44                 | 36.55                              |
| All Students Num   | nber of Stude      | nts                              | 17                    | 16            | 15                | 23        | 38                    | CV                    | CV    | CV    | CV        | CV                    |                                    | 23                    | 12    | 14    | 14        | 28                    |                                    |
| African<br>American  |                    |                                  | N<10                  | N<10          | N<10              | N<10      | N<10                  | CV                    | CV    | CV    | CV        | CV                    | CV                                 |                       |       |       |           |                       |                                    |
| Hispanic   | N<10               | N<10                             | N<10                  | N<10          | N<10              | N<10      | N<10                  | CV                    | CV    | CV    | CV        | CV                    | CV                                 | N<10                  | N<10  | N<10  | N<10      | N<10                  | 29.01                              |
| Caucasian  | >95%               | <5%                              | 24.24                 | 22.73         | 21.21             | 31.82     | 53.03                 | CV                    | CV    | CV    | CV        | CV                    | CV                                 | 33.33                 | 19.30 | 22.81 | 24.56     | 47.37                 | 44.03                              |
| Economically<br>Disadvantaged  | >95%               | <5%                              | 30.23                 | 25.58         | RV                | RV        | 44.19                 | CV                    | CV    | CV    | CV        | CV                    | CV                                 | 52.94                 | RV    | RV    | 8.82      | 35.29                 | 26.36                              |
| Non-<br>Economically<br>Disadvantaged  | >95%               | <5%                              | RV                    | RV            | 21.43             | 46.43     | 67.86                 | CV                    | CV    | CV    | CV        | CV                    | CV                                 | RV                    | RV    | 17.24 | 37.93     | 55.17                 | 50.24                              |
| Students with<br>Disabilities  | N<10               | N<10                             | RV                    | RV            | <5%               | 18.18     | 18.18                 | CV                    | CV    | CV    | CV        | CV                    | CV                                 | N<10                  | N<10  | N<10  | N<10      | N<10                  | 3.58                               |
| Students<br>without<br>Disabilities  | >95%               | <5%                              | 16.67                 | 23.33         | 25.00             | 35.00     | 60.00                 | CV                    | CV    | CV    | CV        | CV                    | CV                                 | 31.58                 | 19.30 | 24.56 | 24.56     | 49.12                 | 41.01                              |
| Students with the<br>Number (Percent   | •                  | ant cogniti                      | ve disabilities       | who take an a | alternate asses   | ssment:   | RV (RV %)             |                       |       |       |           |                       | CV (CV %)                          |                       |       |       |           |                       | RV (RV %)                          |
| Current<br>English<br>Learners (EL)  |                    |                                  | N<10                  | N<10          | N<10              | N<10      | N<10                  | CV                    | CV    | CV    | CV        | CV                    | CV                                 |                       |       |       |           |                       |                                    |
| Non-English<br>Learners<br>(includes<br>Former EL<br>Monitored 1-4<br>years) | >95%               | <5%                              | 24.29                 | 22.86         | 21.43             | 31.43     | 52.86                 | CV                    | CV    | CV    | CV        | CV                    | CV                                 | 35.00                 | 18.33 | 23.33 | 23.33     | 46.67                 | 38.69                              |
| Former<br>English<br>Learner<br>(Monitored 1-4<br>years)                     | N<10               | N<10                             |                       |               |                   |           |                       | CV                    | CV    | CV    | CV        | CV                    | CV                                 | N<10                  | N<10  | N<10  | N<10      | N<10                  | 43.73                              |
| Recently Arrived (Percent)   | English Lear       | ners (RAEI                       | L) Excluded fro       | m Accountab   | ility Indicators: | Number    | RV (RV %)             |                       |       |       |           |                       | ( %)                               |                       |       |       |           |                       | RV (RV %)                          |
| Homeless   | N<10               | N<10                             | N<10                  | N<10          | N<10              | N<10      | N<10                  | CV                    | CV    | CV    | CV        | CV                    | CV                                 | N<10                  | N<10  | N<10  | N<10      | N<10                  | 19.78                              |
| Children in<br>Foster Care   | N<10               | N<10                             |                       |               |                   |           |                       | CV                    | CV    | CV    | CV        | CV                    | CV                                 | N<10                  | N<10  | N<10  | N<10      | N<10                  | 17.86                              |
| Children with<br>Parent that is<br>Military<br>Connected                     |                    |                                  | N<10                  | N<10          | N<10              | N<10      | N<10                  | CV                    | CV    | CV    | CV        | CV                    | CV                                 |                       |       |       |           |                       |                                    |





|                        |                    |                                  |                       |       | 2018-2019 |           |                       |                       |       | 201   | 9-2020    |                       |                                    |                       |       | 202   | 0-2021    |                       |                                    |
|------------------------|--------------------|----------------------------------|-----------------------|-------|-----------|-----------|-----------------------|-----------------------|-------|-------|-----------|-----------------------|------------------------------------|-----------------------|-------|-------|-----------|-----------------------|------------------------------------|
|                        | % Tested 2020-2021 | % Not<br>Tested<br>2020-<br>2021 | In Need<br>of Support | Close | Ready     | Exceeding | Ready or<br>Exceeding | In Need<br>of Support | Close | Ready | Exceeding | Ready or<br>Exceeding | State Avg<br>Ready or<br>Exceeding | In Need<br>of Support | Close | Ready | Exceeding | Ready or<br>Exceeding | State Avg<br>Ready or<br>Exceeding |
| Gifted and<br>Talented | N<10               | N<10                             | N<10                  | N<10  | N<10      | N<10      | N<10                  | CV                    | CV    | CV    | CV        | CV                    | CV                                 | N<10                  | N<10  | N<10  | N<10      | N<10                  | 81.59                              |
| Female<br>Students     | >95%               | <5%                              | RV                    | RV    | 21.21     | 45.45     | 66.67                 | CV                    | CV    | CV    | CV        | CV                    | CV                                 | RV                    | RV    | 28.00 | 24.00     | 52.00                 | 43.52                              |
| Male Students          | >95%               | <5%                              | 34.21                 | RV    | RV        | 21.05     | 42.11                 | CV                    | CV    | CV    | CV        | CV                    | CV                                 | 39.47                 | RV    | RV    | 21.05     | 39.47                 | 29.81                              |
| Migrant                |                    |                                  |                       |       |           |           |                       | CV                    | CV    | CV    | CV        | CV                    | CV                                 |                       |       |       |           |                       |                                    |




| MODULE: Act  | nevement           |                                  |                       |               |                   |           |                       |                       |       |       |           |                       |                                    |                       |       |       |           |                       |                                    |
|--|--------------------|----------------------------------|-----------------------|---------------|-------------------|-----------|-----------------------|-----------------------|-------|-------|-----------|-----------------------|------------------------------------|-----------------------|-------|-------|-----------|-----------------------|------------------------------------|
|  |                    |                                  |                       |               |                   |           |                       |                       |       | 201   | 9-2020    |                       |                                    |                       |       | 202   | 20-2021   |                       |                                    |
|  | % Tested 2020-2021 | % Not<br>Tested<br>2020-<br>2021 | In Need<br>of Support | Close         | Ready             | Exceeding | Ready or<br>Exceeding | In Need<br>of Support | Close | Ready | Exceeding | Ready or<br>Exceeding | State Avg<br>Ready or<br>Exceeding | In Need<br>of Support | Close | Ready | Exceeding | Ready or<br>Exceeding | State Avg<br>Ready or<br>Exceeding |
| 10th Grade Ma  | athematics         |                                  |                       |               |                   |           |                       |                       |       |       |           |                       |                                    |                       |       |       |           |                       |                                    |
| All Students<br>Percentage of<br>Students                                    | >95%               | <5%                              | 30.99                 | 38.03         | RV                | RV        | 30.99                 | CV                    | CV    | CV    | CV        | CV                    | CV                                 | 42.86                 | 26.98 | RV    | RV        | 30.16                 | 21.56                              |
| All Students Nun   | nber of Studer     | nts                              | 22                    | 27            | RV                | RV        | 22                    | CV                    | CV    | CV    | CV        | CV                    |                                    | 27                    | 17    | RV    | RV        | 19                    |                                    |
| African<br>American  |                    |                                  | N<10                  | N<10          | N<10              | N<10      | N<10                  | CV                    | CV    | CV    | CV        | CV                    | CV                                 |                       |       |       |           |                       |                                    |
| Hispanic   | N<10               | N<10                             | N<10                  | N<10          | N<10              | N<10      | N<10                  | CV                    | CV    | CV    | CV        | CV                    | CV                                 | N<10                  | N<10  | N<10  | N<10      | N<10                  | 14.60                              |
| Caucasian  | >95%               | <5%                              | 31.82                 | 36.36         | RV                | RV        | 31.82                 | CV                    | CV    | CV    | CV        | CV                    | CV                                 | 40.35                 | 28.07 | RV    | RV        | 31.58                 | 27.35                              |
| Economically<br>Disadvantaged  | >95%               | <5%                              | 37.21                 | 39.53         | RV                | RV        | 23.26                 | CV                    | CV    | CV    | CV        | CV                    | CV                                 | 50.00                 | 38.24 | RV    | RV        | 11.76                 | 12.75                              |
| Non-<br>Economically<br>Disadvantaged  | >95%               | <5%                              | RV                    | 35.71         | RV                | 10.71     | 42.86                 | CV                    | CV    | CV    | CV        | CV                    | CV                                 | 34.48                 | RV    | 41.38 | RV        | 51.72                 | 33.44                              |
| Students with<br>Disabilities  | N<10               | N<10                             | RV                    | RV            | <5%               | <5%       | <5%                   | CV                    | CV    | CV    | CV        | CV                    | CV                                 | N<10                  | N<10  | N<10  | N<10      | N<10                  | 2.73                               |
| Students<br>without<br>Disabilities  | >95%               | <5%                              | RV                    | 41.67         | 26.67             | RV        | 36.67                 | CV                    | CV    | CV    | CV        | CV                    | CV                                 | 40.35                 | RV    | 26.32 | RV        | 33.33                 | 24.13                              |
| Students with the Number (Percen   | •                  | ant cogniti                      | ve disabilities       | who take an a | alternate asses   | ssment:   | RV (RV %)             |                       |       |       |           |                       | CV (CV %)                          |                       |       |       |           |                       | RV (RV %)                          |
| Current<br>English<br>Learners (EL)  |                    |                                  | N<10                  | N<10          | N<10              | N<10      | N<10                  | CV                    | CV    | CV    | CV        | CV                    | CV                                 |                       |       |       |           |                       |                                    |
| Non-English<br>Learners<br>(includes<br>Former EL<br>Monitored 1-4<br>years) | >95%               | <5%                              | 31.43                 | 38.57         | RV                | RV        | 30.00                 | CV                    | CV    | CV    | CV        | CV                    | CV                                 | 40.00                 | 28.33 | RV    | RV        | 31.67                 | 22.96                              |
| Former<br>English<br>Learner<br>(Monitored 1-4<br>years)                     | N<10               | N<10                             |                       |               |                   |           |                       | CV                    | CV    | CV    | CV        | CV                    | CV                                 | N<10                  | N<10  | N<10  | N<10      | N<10                  | 22.49                              |
| Recently Arrived (Percent)   | English Lear       | ners (RAEI                       | _) Excluded fro       | m Accountab   | ility Indicators: | Number    | RV (RV %)             |                       |       |       |           |                       | ( %)                               |                       |       |       |           |                       | RV (RV %)                          |
| Homeless   | N<10               | N<10                             | N<10                  | N<10          | N<10              | N<10      | N<10                  | CV                    | CV    | CV    | CV        | CV                    | CV                                 | N<10                  | N<10  | N<10  | N<10      | N<10                  | 8.83                               |
| Children in<br>Foster Care   | N<10               | N<10                             |                       |               |                   |           |                       | CV                    | CV    | CV    | CV        | CV                    | CV                                 | N<10                  | N<10  | N<10  | N<10      | N<10                  | 4.76                               |
| Children with<br>Parent that is<br>Military<br>Connected                     |                    |                                  | N<10                  | N<10          | N<10              | N<10      | N<10                  | CV                    | CV    | CV    | CV        | CV                    | CV                                 |                       |       |       |           |                       |                                    |



|                        |                    |                                  |                       |       | 2018-2019 |           |                       |                       |       | 201   | 9-2020    |                       |                                    |                       |       | 202   | 0-2021    |                       |                                    |
|------------------------|--------------------|----------------------------------|-----------------------|-------|-----------|-----------|-----------------------|-----------------------|-------|-------|-----------|-----------------------|------------------------------------|-----------------------|-------|-------|-----------|-----------------------|------------------------------------|
|                        | % Tested 2020-2021 | % Not<br>Tested<br>2020-<br>2021 | In Need<br>of Support | Close | Ready     | Exceeding | Ready or<br>Exceeding | In Need<br>of Support | Close | Ready | Exceeding | Ready or<br>Exceeding | State Avg<br>Ready or<br>Exceeding | In Need<br>of Support | Close | Ready | Exceeding | Ready or<br>Exceeding | State Avg<br>Ready or<br>Exceeding |
| Gifted and<br>Talented | N<10               | N<10                             | N<10                  | N<10  | N<10      | N<10      | N<10                  | CV                    | CV    | CV    | CV        | CV                    | CV                                 | N<10                  | N<10  | N<10  | N<10      | N<10                  | 61.05                              |
| Female<br>Students     | >95%               | <5%                              | RV                    | 36.36 | RV        | 15.15     | 36.36                 | CV                    | CV    | CV    | CV        | CV                    | CV                                 | 60.00                 | RV    | RV    | <5%       | 24.00                 | 21.18                              |
| Male Students          | >95%               | <5%                              | 34.21                 | 39.47 | RV        | RV        | 26.32                 | CV                    | CV    | CV    | CV        | CV                    | CV                                 | 31.58                 | 34.21 | RV    | RV        | 34.21                 | 21.93                              |
| Migrant                |                    |                                  |                       |       |           |           |                       | CV                    | CV    | CV    | CV        | CV                    | CV                                 |                       |       |       |           |                       |                                    |



| MODULE: Act  | nievement             |                                  |                       |               |                   |           |                       |                       |       |       |           |                       |                                    | r                     |       |       |           |                       |                                    |
|--|-----------------------|----------------------------------|-----------------------|---------------|-------------------|-----------|-----------------------|-----------------------|-------|-------|-----------|-----------------------|------------------------------------|-----------------------|-------|-------|-----------|-----------------------|------------------------------------|
|  |                       |                                  |                       |               |                   |           |                       |                       |       | 201   | 19-2020   |                       |                                    |                       |       | 202   | 20-2021   |                       |                                    |
|  | % Tested<br>2020-2021 | % Not<br>Tested<br>2020-<br>2021 | In Need<br>of Support | Close         | Ready             | Exceeding | Ready or<br>Exceeding | In Need<br>of Support | Close | Ready | Exceeding | Ready or<br>Exceeding | State Avg<br>Ready or<br>Exceeding | In Need<br>of Support | Close | Ready | Exceeding | Ready or<br>Exceeding | State Avg<br>Ready or<br>Exceeding |
| 10th Grade Sc  | cience                |                                  |                       |               |                   |           |                       |                       |       |       |           |                       |                                    |                       |       |       |           |                       |                                    |
| All Students Percentage of Students  | >95%                  | <5%                              | 24.29                 | 35.71         | 18.57             | 21.43     | 40.00                 | CV                    | CV    | CV    | CV        | CV                    | CV                                 | 34.92                 | 34.92 | RV    | RV        | 30.16                 | 28.36                              |
| All Students Num   | nber of Stude         | nts                              | 17                    | 25            | 13                | 15        | 28                    | CV                    | CV    | CV    | CV        | CV                    |                                    | 22                    | 22    | RV    | RV        | 19                    |                                    |
| African<br>American  |                       |                                  | N<10                  | N<10          | N<10              | N<10      | N<10                  | CV                    | CV    | CV    | CV        | CV                    | CV                                 |                       |       |       |           |                       |                                    |
| Hispanic   | N<10                  | N<10                             | N<10                  | N<10          | N<10              | N<10      | N<10                  | CV                    | CV    | CV    | CV        | CV                    | CV                                 | N<10                  | N<10  | N<10  | N<10      | N<10                  | 20.09                              |
| Caucasian  | >95%                  | <5%                              | 24.24                 | 36.36         | 16.67             | 22.73     | 39.39                 | CV                    | CV    | CV    | CV        | CV                    | CV                                 | 33.33                 | 33.33 | RV    | RV        | 33.33                 | 35.50                              |
| Economically<br>Disadvantaged  | >95%                  | <5%                              | 28.57                 | 42.86         | RV                | RV        | 28.57                 | CV                    | CV    | CV    | CV        | CV                    | CV                                 | 47.06                 | 35.29 | RV    | RV        | 17.65                 | 19.19                              |
| Non-<br>Economically<br>Disadvantaged  | >95%                  | <5%                              | RV                    | RV            | 21.43             | 35.71     | 57.14                 | CV                    | CV    | CV    | CV        | CV                    | CV                                 | RV                    | 34.48 | RV    | 20.69     | 44.83                 | 40.73                              |
| Students with<br>Disabilities  | N<10                  | N<10                             | RV                    | RV            | <5%               | <5%       | <5%                   | CV                    | CV    | CV    | CV        | CV                    | CV                                 | N<10                  | N<10  | N<10  | N<10      | N<10                  | 4.11                               |
| Students<br>without<br>Disabilities  | >95%                  | <5%                              | RV                    | 40.00         | RV                | 25.00     | 46.67                 | CV                    | CV    | CV    | CV        | CV                    | CV                                 | 31.58                 | 35.09 | RV    | RV        | 33.33                 | 31.66                              |
| Students with the<br>Number (Percent   | -                     | ant cogniti                      | ve disabilities v     | who take an a | alternate asses   | ssment:   | RV (RV %)             |                       |       |       |           |                       | CV (CV %)                          |                       |       |       |           |                       | RV (RV %)                          |
| Current<br>English<br>Learners (EL)  |                       |                                  | N<10                  | N<10          | N<10              | N<10      | N<10                  | CV                    | CV    | CV    | CV        | CV                    | CV                                 |                       |       |       |           |                       |                                    |
| Non-English<br>Learners<br>(includes<br>Former EL<br>Monitored 1-4<br>years) | >95%                  | <5%                              | 24.64                 | 36.23         | 18.84             | 20.29     | 39.13                 | CV                    | CV    | CV    | CV        | CV                    | CV                                 | 35.00                 | 33.33 | RV    | RV        | 31.67                 | 30.22                              |
| Former<br>English<br>Learner<br>(Monitored 1-4<br>years)                     | N<10                  | N<10                             |                       |               |                   |           |                       | CV                    | CV    | CV    | CV        | CV                    | CV                                 | N<10                  | N<10  | N<10  | N<10      | N<10                  | 29.94                              |
| Recently Arrived (Percent)   | English Lear          | ners (RAEI                       | _) Excluded fro       | m Accountab   | ility Indicators: | Number    | RV (RV %)             |                       |       |       |           |                       | ( %)                               |                       |       |       |           |                       | RV (RV %)                          |
| Homeless   | N<10                  | N<10                             | N<10                  | N<10          | N<10              | N<10      | N<10                  | CV                    | CV    | CV    | CV        | CV                    | CV                                 | N<10                  | N<10  | N<10  | N<10      | N<10                  | 15.99                              |
| Children in<br>Foster Care   | N<10                  | N<10                             |                       |               |                   |           |                       | CV                    | CV    | CV    | CV        | CV                    | CV                                 | N<10                  | N<10  | N<10  | N<10      | N<10                  | 10.06                              |
| Children with<br>Parent that is<br>Military<br>Connected                     |                       |                                  | N<10                  | N<10          | N<10              | N<10      | N<10                  | CV                    | CV    | CV    | CV        | CV                    | CV                                 |                       |       |       |           |                       |                                    |





|                        |                    |                                  |                       |       | 2018-2019 |           |                       |                       |       | 201   | 9-2020    |                       |                                    |                       |       | 202   | 0-2021    |                       |                                    |
|------------------------|--------------------|----------------------------------|-----------------------|-------|-----------|-----------|-----------------------|-----------------------|-------|-------|-----------|-----------------------|------------------------------------|-----------------------|-------|-------|-----------|-----------------------|------------------------------------|
|                        | % Tested 2020-2021 | % Not<br>Tested<br>2020-<br>2021 | In Need<br>of Support | Close | Ready     | Exceeding | Ready or<br>Exceeding | In Need<br>of Support | Close | Ready | Exceeding | Ready or<br>Exceeding | State Avg<br>Ready or<br>Exceeding | In Need<br>of Support | Close | Ready | Exceeding | Ready or<br>Exceeding | State Avg<br>Ready or<br>Exceeding |
| Gifted and<br>Talented | N<10               | N<10                             | N<10                  | N<10  | N<10      | N<10      | N<10                  | CV                    | CV    | CV    | CV        | CV                    | CV                                 | N<10                  | N<10  | N<10  | N<10      | N<10                  | 71.19                              |
| Female<br>Students     | >95%               | <5%                              | RV                    | 37.50 | RV        | 18.75     | 40.63                 | CV                    | CV    | CV    | CV        | CV                    | CV                                 | RV                    | RV    | 28.00 | <5%       | 32.00                 | 29.37                              |
| Male Students          | >95%               | <5%                              | 26.32                 | 34.21 | RV        | RV        | 39.47                 | CV                    | CV    | CV    | CV        | CV                    | CV                                 | 36.84                 | 34.21 | RV    | RV        | 28.95                 | 27.39                              |
| Migrant                |                    |                                  |                       |       |           |           |                       | CV                    | CV    | CV    | CV        | CV                    | CV                                 |                       |       |       |           |                       |                                    |



# **MODULE:** Growth

|   |                                   |         |                                    |         |      |                       |                                   |      |                                    |         |      |                       |                                   |         | 2020-2                             |         |      |                       |
|---|-----------------------------------|---------|------------------------------------|---------|------|-----------------------|-----------------------------------|------|------------------------------------|---------|------|-----------------------|-----------------------------------|---------|------------------------------------|---------|------|-----------------------|
|   | English<br>Language<br>Arts (ELA) | Math    | Average ELA<br>+ Math<br>(Content) | Science | ELP* | Content**<br>with ELP | English<br>Language<br>Arts (ELA) | Math | Average ELA<br>+ Math<br>(Content) | Science | ELP* | Content**<br>with ELP | English<br>Language<br>Arts (ELA) | Math    | Average ELA<br>+ Math<br>(Content) | Science | ELP* | Content**<br>with ELP |
| Grade 3   |                                   |         |                                    |         |      |                       |                                   |      |                                    |         |      |                       |                                   |         |                                    |         |      |                       |
| All Students  | 85.6385                           | 82.9444 | 84.2929                            | N/A     | N<10 |                       | CV                                | CV   | CV                                 | N/A     | CV   | CV                    | 84.0478                           | 77.4381 | 80.6418                            | N<10    | N<10 |                       |
| African-American  |                                   |         |                                    | N/A     |      |                       | CV                                | CV   | CV                                 | N/A     | CV   | CV                    |                                   |         |                                    |         |      |                       |
| Hispanic  | N<10                              | N<10    | N<10                               | N/A     | N<10 |                       | CV                                | CV   | CV                                 | N/A     | CV   | CV                    | N<10                              | N<10    | N<10                               | N<10    | N<10 |                       |
| Caucasian   | 84.9017                           | 83.1797 | 84.0484                            | N/A     | N<10 |                       | CV                                | CV   | CV                                 | N/A     | CV   | CV                    | 84.9624                           | 78.6937 | 81.8713                            | N<10    | N<10 |                       |
| Economically Disadvantaged                                    | 83.2779                           | 81.6213 | 82.4815                            | N/A     | N<10 |                       | CV                                | CV   | CV                                 | N/A     | CV   | CV                    | 82.5422                           | 76.1515 | 79.2631                            | N<10    | N<10 |                       |
| Non-Economically Disadvantaged                                | 89.3209                           | 85.0614 | 87.1911                            | N/A     | N<10 |                       | CV                                | CV   | CV                                 | N/A     | CV   | CV                    | 86.9586                           | 79.8396 | 83.3991                            | N<10    | N<10 |                       |
| Students with Disabilities                                    | 70.0989                           | 76.9675 | 73.5332                            | N/A     | N<10 |                       | CV                                | CV   | CV                                 | N/A     | CV   | CV                    | 83.0816                           | 77.6950 | 80.3647                            | N<10    | N<10 |                       |
| Students without Disabilities                                 | 89.2245                           | 84.2977 | 86.7291                            | N/A     | N<10 |                       | CV                                | CV   | CV                                 | N/A     | CV   | CV                    | 84.4987                           | 77.3267 | 80.7669                            | N<10    | N<10 |                       |
| Current English Learners (EL)                                 |                                   |         |                                    | N/A     |      |                       | CV                                | CV   | CV                                 | N/A     | CV   | CV                    |                                   |         |                                    |         |      |                       |
| Non-English Learners (includes Former EL Monitored 1-4 years) | 85.6385                           | 82.9444 | 84.2929                            | N/A     | N<10 |                       | CV                                | CV   | CV                                 | N/A     | CV   | CV                    | 84.0478                           | 77.4381 | 80.6418                            | N<10    | N<10 |                       |
| Former English Learner (Monitored 1-4 years)                  |                                   |         |                                    | N/A     |      |                       | CV                                | CV   | CV                                 | N/A     | CV   | CV                    | 84.0478                           | 77.4381 | 80.6418                            | N<10    | N<10 |                       |
| Homeless  | N<10                              | N<10    | N<10                               | N/A     | N<10 |                       | CV                                | CV   | CV                                 | N/A     | CV   | CV                    |                                   |         |                                    |         |      |                       |
| Children in Foster Care                                       | N<10                              | N<10    | N<10                               | N/A     | N<10 |                       | CV                                | CV   | CV                                 | N/A     | CV   | CV                    | N<10                              | N<10    | N<10                               | N<10    | N<10 |                       |
| Children with Parent that is Military Connected               | N<10                              | N<10    | N<10                               | N/A     | N<10 |                       | CV                                | CV   | CV                                 | N/A     | CV   | CV                    | N<10                              | N<10    | N<10                               | N<10    | N<10 |                       |
| Gifted and Talented   | N<10                              | N<10    | N<10                               | N/A     | N<10 |                       | CV                                | CV   | CV                                 | N/A     | CV   | CV                    | N<10                              | N<10    | N<10                               | N<10    | N<10 |                       |
| Female Students   | 90.1363                           | 84.7861 | 87.3960                            | N/A     | N<10 |                       | CV                                | CV   | CV                                 | N/A     | CV   | CV                    | 87.4600                           | 76.6228 | 81.4927                            | N<10    | N<10 |                       |
| Male Students   | 81.1407                           | 81.0451 | 81.0929                            | N/A     | N<10 |                       | CV                                | CV   | CV                                 | N/A     | CV   | CV                    | 82.0980                           | 77.9711 | 80.1252                            | N<10    | N<10 |                       |
| Migrant   |                                   |         |                                    | N/A     |      |                       | CV                                | CV   | CV                                 | N/A     | CV   | CV                    |                                   |         |                                    |         |      |                       |

CV is shown instead of a value because the ACT Aspire assessment was not given in school year 2019-2020 due to the COVID-19 outbreak.

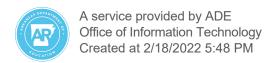
\*ELP is English Learner Progress toward English language proficiency from ELPA21. Content with ELP is the school growth score. ELP is proportionately weighted in school growth depending on the percentage of students with ELP growth. Schools without a tested grade get growth from their paired school.

|   |                                   |         |                                    |         |      |                       |                                   |      |                                    |         |      |                       |                                   |         | 2020-2                             |         |      |                       |
|---|-----------------------------------|---------|------------------------------------|---------|------|-----------------------|-----------------------------------|------|------------------------------------|---------|------|-----------------------|-----------------------------------|---------|------------------------------------|---------|------|-----------------------|
|   | English<br>Language<br>Arts (ELA) | Math    | Average ELA<br>+ Math<br>(Content) | Science | ELP* | Content**<br>with ELP | English<br>Language<br>Arts (ELA) | Math | Average ELA<br>+ Math<br>(Content) | Science | ELP* | Content**<br>with ELP | English<br>Language<br>Arts (ELA) | Math    | Average ELA<br>+ Math<br>(Content) | Science | ELP* | Content**<br>with ELP |
| Grade 4   |                                   |         |                                    |         |      |                       |                                   |      |                                    |         |      |                       |                                   |         |                                    |         |      |                       |
| All Students  | 83.4851                           | 82.8915 | 83.1883                            | 80.0070 | N<10 |                       | CV                                | CV   | CV                                 | CV      | CV   | CV                    | 80.7972                           | 88.3207 | 84.8146                            | N<10    | N<10 |                       |
| African-American  |                                   |         |                                    |         |      |                       | CV                                | CV   | CV                                 | CV      | CV   | CV                    |                                   |         |                                    |         |      |                       |
| Hispanic  |                                   |         |                                    |         |      |                       | CV                                | CV   | CV                                 | CV      | CV   | CV                    | N<10                              | N<10    | N<10                               | N<10    | N<10 |                       |
| Caucasian   | 83.3522                           | 83.1399 | 83.2461                            | 79.9765 | N<10 |                       | CV                                | CV   | CV                                 | CV      | CV   | CV                    | 80.7503                           | 88.1779 | 84.7356                            | N<10    | N<10 |                       |
| Economically Disadvantaged                                    | 83.7699                           | 83.1507 | 83.4603                            | 78.7144 | N<10 |                       | CV                                | CV   | CV                                 | CV      | CV   | CV                    | 80.2949                           | 86.6387 | 83.8634                            | N<10    | N<10 |                       |
| Non-Economically Disadvantaged                                | 82.7376                           | 82.2110 | 82.4743                            | 83.1578 | N<10 |                       | CV                                | CV   | CV                                 | CV      | CV   | CV                    | 81.7738                           | 91.8717 | 86.8227                            | N<10    | N<10 |                       |
| Students with Disabilities                                    | N<10                              | N<10    | N<10                               | N<10    | N<10 |                       | CV                                | CV   | CV                                 | CV      | CV   | CV                    | 79.1422                           | 82.9585 | 80.3340                            | N<10    | N<10 |                       |
| Students without Disabilities                                 | 84.2793                           | 83.3363 | 83.8078                            | 80.7957 | N<10 |                       | CV                                | CV   | CV                                 | CV      | CV   | CV                    | 81.1820                           | 89.6315 | 85.9099                            | N<10    | N<10 |                       |
| Current English Learners (EL)                                 |                                   |         |                                    |         |      |                       | CV                                | CV   | CV                                 | CV      | CV   | CV                    |                                   |         |                                    |         |      |                       |
| Non-English Learners (includes Former EL Monitored 1-4 years) | 83.4851                           | 82.8915 | 83.1883                            | 80.0070 | N<10 |                       | CV                                | CV   | CV                                 | CV      | CV   | CV                    | 80.7972                           | 88.3207 | 84.8146                            | N<10    | N<10 |                       |
| Former English Learner (Monitored 1-4 years)                  |                                   |         |                                    |         |      |                       | CV                                | CV   | CV                                 | CV      | CV   | CV                    | 80.7972                           | 88.3207 | 84.8146                            | N<10    | N<10 |                       |
| Homeless  | N<10                              | N<10    | N<10                               | N<10    | N<10 |                       | CV                                | CV   | CV                                 | CV      | CV   | CV                    | N<10                              | N<10    | N<10                               | N<10    | N<10 |                       |
| Children in Foster Care                                       | N<10                              | N<10    | N<10                               | N<10    | N<10 |                       | CV                                | CV   | CV                                 | CV      | CV   | CV                    |                                   |         |                                    |         |      |                       |
| Children with Parent that is Military Connected               |                                   |         |                                    |         |      |                       | CV                                | CV   | CV                                 | CV      | CV   | CV                    |                                   |         |                                    |         |      |                       |
| Gifted and Talented   | N<10                              | N<10    | N<10                               | N<10    | N<10 |                       | CV                                | CV   | CV                                 | CV      | CV   | CV                    | N<10                              | N<10    | N<10                               | N<10    | N<10 |                       |
| Female Students   | 84.7179                           | 84.6826 | 84.7003                            | 84.5207 | N<10 |                       | CV                                | CV   | CV                                 | CV      | CV   | CV                    | 81.3539                           | 88.6038 | 84.9189                            | N<10    | N<10 |                       |
| Male Students   | 82.6750                           | 81.7145 | 82.1948                            | 76.9978 | N<10 |                       | CV                                | CV   | CV                                 | CV      | CV   | CV                    | 80.1736                           | 87.9941 | 84.6943                            | N<10    | N<10 |                       |
| Migrant   |                                   |         |                                    |         |      |                       | CV                                | CV   | CV                                 | CV      | CV   | CV                    |                                   |         |                                    |         |      |                       |

CV is shown instead of a value because the ACT Aspire assessment was not given in school year 2019-2020 due to the COVID-19 outbreak.



\*ELP is English Learner Progress toward English language proficiency from ELPA21. Content with ELP is the school growth score. ELP is proportionately weighted in school growth depending on the percentage of students with ELP growth. Schools without a tested grade get growth from their paired school.





# **MODULE:** Growth

|   |                                   |          |                                    |         |      |                       |                                   |      |                                    |         |      |                       |                                   |          | 2020-20                            |         |      |                       |
|---|-----------------------------------|----------|------------------------------------|---------|------|-----------------------|-----------------------------------|------|------------------------------------|---------|------|-----------------------|-----------------------------------|----------|------------------------------------|---------|------|-----------------------|
|   | English<br>Language<br>Arts (ELA) | Math     | Average ELA<br>+ Math<br>(Content) | Science | ELP* | Content**<br>with ELP | English<br>Language<br>Arts (ELA) | Math | Average ELA<br>+ Math<br>(Content) | Science | ELP* | Content**<br>with ELP | English<br>Language<br>Arts (ELA) | Math     | Average ELA<br>+ Math<br>(Content) | Science | ELP* | Content**<br>with ELP |
| Grade 5   |                                   |          |                                    |         |      |                       |                                   |      |                                    |         |      |                       |                                   |          |                                    |         |      |                       |
| All Students  | 89.8747                           | 98.2110  | 94.0428                            | 89.5446 | N<10 |                       | CV                                | CV   | CV                                 | CV      | CV   | CV                    | 88.8877                           | 95.3867  | 92.1372                            | 87.8014 | N<10 |                       |
| African-American  |                                   |          |                                    |         |      |                       | CV                                | CV   | CV                                 | CV      | CV   | CV                    |                                   |          |                                    |         |      |                       |
| Hispanic  | N<10                              | N<10     | N<10                               | N<10    | N<10 |                       | CV                                | CV   | CV                                 | CV      | CV   | CV                    | N<10                              | N<10     | N<10                               | N<10    | N<10 |                       |
| Caucasian   | 90.1331                           | 98.2222  | 94.1776                            | 90.1016 | N<10 |                       | CV                                | CV   | CV                                 | CV      | CV   | CV                    | 88.4823                           | 95.2607  | 91.8715                            | 87.7533 | N<10 |                       |
| Economically Disadvantaged                                    | 90.3623                           | 96.0950  | 93.2287                            | 88.3360 | N<10 |                       | CV                                | CV   | CV                                 | CV      | CV   | CV                    | 88.8276                           | 90.1464  | 89.4870                            | 85.6845 | N<10 |                       |
| Non-Economically Disadvantaged                                | 89.1654                           | 101.2889 | 95.2271                            | 91.3576 | N<10 |                       | CV                                | CV   | CV                                 | CV      | CV   | CV                    | 88.9904                           | 104.3389 | 96.6646                            | 91.3296 | N<10 |                       |
| Students with Disabilities                                    | N<10                              | N<10     | N<10                               | N<10    | N<10 |                       | CV                                | CV   | CV                                 | CV      | CV   | CV                    | 79.8987                           | 91.1500  | 85.5243                            | 77.3019 | N<10 |                       |
| Students without Disabilities                                 | 90.0247                           | 99.0702  | 94.5474                            | 89.1091 | N<10 |                       | CV                                | CV   | CV                                 | CV      | CV   | CV                    | 90.9230                           | 96.3460  | 93.6345                            | 89.9806 | N<10 |                       |
| Current English Learners (EL)                                 |                                   |          |                                    |         |      |                       | CV                                | CV   | CV                                 | CV      | CV   | CV                    |                                   |          |                                    |         |      |                       |
| Non-English Learners (includes Former EL Monitored 1-4 years) | 89.8747                           | 98.2110  | 94.0428                            | 89.5446 | N<10 |                       | CV                                | CV   | CV                                 | CV      | CV   | CV                    | 88.8877                           | 95.3867  | 92.1372                            | 87.8014 | N<10 |                       |
| Former English Learner (Monitored 1-4 years)                  |                                   |          |                                    |         |      |                       | CV                                | CV   | CV                                 | CV      | CV   | CV                    | 88.8877                           | 95.3867  | 92.1372                            | 87.8014 | N<10 |                       |
| Homeless  | N<10                              | N<10     | N<10                               | N<10    | N<10 |                       | CV                                | CV   | CV                                 | CV      | CV   | CV                    | N<10                              | N<10     | N<10                               | N<10    | N<10 |                       |
| Children in Foster Care                                       |                                   |          |                                    |         |      |                       | CV                                | CV   | CV                                 | CV      | CV   | CV                    |                                   |          |                                    |         |      |                       |
| Children with Parent that is Military Connected               | N<10                              | N<10     | N<10                               | N<10    | N<10 |                       | CV                                | CV   | CV                                 | CV      | CV   | CV                    | N<10                              | N<10     | N<10                               | N<10    | N<10 |                       |
| Gifted and Talented   | N<10                              | N<10     | N<10                               | N<10    | N<10 |                       | CV                                | CV   | CV                                 | CV      | CV   | CV                    | N<10                              | N<10     | N<10                               | N<10    | N<10 |                       |
| Female Students   | 90.5672                           | 101.3519 | 95.9596                            | 87.1474 | N<10 |                       | CV                                | CV   | CV                                 | CV      | CV   | CV                    | 89.9704                           | 96.4399  | 93.2051                            | 86.2786 | N<10 |                       |
| Male Students   | 89.3986                           | 96.0516  | 92.7251                            | 91.2278 | N<10 |                       | CV                                | CV   | CV                                 | CV      | CV   | CV                    | 87.6246                           | 94.1580  | 90.8913                            | 89.6393 | N<10 |                       |
| Migrant   |                                   |          |                                    |         |      |                       | CV                                | CV   | CV                                 | CV      | CV   | CV                    |                                   |          |                                    |         |      |                       |

CV is shown instead of a value because the ACT Aspire assessment was not given in school year 2019-2020 due to the COVID-19 outbreak.


\*ELP is English Learner Progress toward English language proficiency from ELPA21. Content with ELP is the school growth score. ELP is proportionately weighted in school growth depending on the percentage of students with ELP growth. Schools without a tested grade get growth from their paired school.

|   |                                   |         |                                    |         |      |                       |                                   |      |                                    |         |      |                       |                                   |         | 2020-2                             |         |      |                    |
|---|-----------------------------------|---------|------------------------------------|---------|------|-----------------------|-----------------------------------|------|------------------------------------|---------|------|-----------------------|-----------------------------------|---------|------------------------------------|---------|------|--------------------|
|   | English<br>Language<br>Arts (ELA) | Math    | Average ELA<br>+ Math<br>(Content) | Science | ELP* | Content**<br>with ELP | English<br>Language<br>Arts (ELA) | Math | Average ELA<br>+ Math<br>(Content) | Science | ELP* | Content**<br>with ELP | English<br>Language<br>Arts (ELA) | Math    | Average ELA<br>+ Math<br>(Content) | Science | ELP* | Content** with ELP |
| Grade 6   |                                   |         |                                    |         |      |                       |                                   |      |                                    |         |      |                       |                                   |         |                                    |         |      |                    |
| All Students  | 83.7176                           | 89.3724 | 86.5450                            | 85.7496 | N<10 |                       | CV                                | CV   | CV                                 | CV      | CV   | CV                    | 85.5635                           | 90.4641 | 88.0138                            | 86.4836 | N<10 |                    |
| African-American  |                                   |         |                                    |         |      |                       | CV                                | CV   | CV                                 | CV      | CV   | CV                    |                                   |         |                                    |         |      |                    |
| Hispanic  | N<10                              | N<10    | N<10                               | N<10    | N<10 |                       | CV                                | CV   | CV                                 | CV      | CV   | CV                    |                                   |         |                                    |         |      |                    |
| Caucasian   | 83.3053                           | 90.2734 | 86.7894                            | 86.5461 | N<10 |                       | CV                                | CV   | CV                                 | CV      | CV   | CV                    | 85.5635                           | 90.4641 | 88.0138                            | 86.4836 | N<10 |                    |
| Economically Disadvantaged                                    | 84.1642                           | 88.4691 | 86.3166                            | 85.7663 | N<10 |                       | CV                                | CV   | CV                                 | CV      | CV   | CV                    | 85.0567                           | 87.4468 | 86.2517                            | 86.0050 | N<10 |                    |
| Non-Economically Disadvantaged                                | 82.6507                           | 91.5302 | 87.0905                            | 85.7107 | N<10 |                       | CV                                | CV   | CV                                 | CV      | CV   | CV                    | 86.5264                           | 96.1971 | 91.3618                            | 87.4409 | N<10 |                    |
| Students with Disabilities                                    | N<10                              | N<10    | N<10                               | N<10    | N<10 |                       | CV                                | CV   | CV                                 | CV      | CV   | CV                    | N<10                              | N<10    | N<10                               | N<10    | N<10 |                    |
| Students without Disabilities                                 | 83.4380                           | 89.5344 | 86.4862                            | 85.9950 | N<10 |                       | CV                                | CV   | CV                                 | CV      | CV   | CV                    | 86.4718                           | 90.6476 | 88.5597                            | 88.0009 | N<10 |                    |
| Current English Learners (EL)                                 |                                   |         |                                    |         |      |                       | CV                                | CV   | CV                                 | CV      | CV   | CV                    |                                   |         |                                    |         |      |                    |
| Non-English Learners (includes Former EL Monitored 1-4 years) | 83.7176                           | 89.3724 | 86.5450                            | 85.7496 | N<10 |                       | CV                                | CV   | CV                                 | CV      | CV   | CV                    | 85.5635                           | 90.4641 | 88.0138                            | 86.4836 | N<10 |                    |
| Former English Learner (Monitored 1-4 years)                  |                                   |         |                                    |         |      |                       | CV                                | CV   | CV                                 | CV      | CV   | CV                    | 85.5635                           | 90.4641 | 88.0138                            | 86.4836 | N<10 |                    |
| Homeless  | N<10                              | N<10    | N<10                               | N<10    | N<10 |                       | CV                                | CV   | CV                                 | CV      | CV   | CV                    | N<10                              | N<10    | N<10                               | N<10    | N<10 |                    |
| Children in Foster Care                                       | N<10                              | N<10    | N<10                               | N<10    | N<10 |                       | CV                                | CV   | CV                                 | CV      | CV   | CV                    |                                   |         |                                    |         |      |                    |
| Children with Parent that is Military Connected               | N<10                              | N<10    | N<10                               | N<10    | N<10 |                       | CV                                | CV   | CV                                 | CV      | CV   | CV                    | N<10                              | N<10    | N<10                               | N<10    | N<10 |                    |
| Gifted and Talented   | N<10                              | N<10    | N<10                               | N<10    | N<10 |                       | CV                                | CV   | CV                                 | CV      | CV   | CV                    | N<10                              | N<10    | N<10                               | N<10    | N<10 |                    |
| Female Students   | 85.6433                           | 92.4660 | 89.0546                            | 87.0904 | N<10 |                       | CV                                | CV   | CV                                 | CV      | CV   | CV                    | 86.5322                           | 91.0145 | 88.7734                            | 84.7240 | N<10 |                    |
| Male Students   | 81.8540                           | 86.3785 | 84.1163                            | 84.4089 | N<10 |                       | CV                                | CV   | CV                                 | CV      | CV   | CV                    | 84.6593                           | 89.9504 | 87.3049                            | 88.0673 | N<10 |                    |
| Migrant   |                                   |         |                                    |         |      |                       | CV                                | CV   | CV                                 | CV      | CV   | CV                    |                                   |         |                                    |         |      |                    |

CV is shown instead of a value because the ACT Aspire assessment was not given in school year 2019-2020 due to the COVID-19 outbreak.



\*ELP is English Learner Progress toward English language proficiency from ELPA21. Content with ELP is the school growth score. ELP is proportionately weighted in school growth depending on the percentage of students with ELP growth. Schools without a tested grade get growth from their paired school.





# **MODULE:** Growth

|   |                                   |         |                                    |         |      |                       |                                   |      |                                    |         |      |                       | ,                                 |         |                                    |         |      |                       |
|---|-----------------------------------|---------|------------------------------------|---------|------|-----------------------|-----------------------------------|------|------------------------------------|---------|------|-----------------------|-----------------------------------|---------|------------------------------------|---------|------|-----------------------|
|   |                                   |         |                                    |         |      |                       |                                   |      |                                    |         |      |                       |                                   |         | 2020-2                             |         |      |                       |
|   | English<br>Language<br>Arts (ELA) | Math    | Average ELA<br>+ Math<br>(Content) | Science | ELP* | Content**<br>with ELP | English<br>Language<br>Arts (ELA) | Math | Average ELA<br>+ Math<br>(Content) | Science | ELP* | Content**<br>with ELP | English<br>Language<br>Arts (ELA) | Math    | Average ELA<br>+ Math<br>(Content) | Science | ELP* | Content**<br>with ELP |
| Grade 7   |                                   |         |                                    |         |      |                       |                                   |      |                                    |         |      |                       |                                   |         |                                    |         |      |                       |
| All Students  | 76.7863                           | 69.3722 | 73.0792                            | 74.5698 | N<10 |                       | CV                                | CV   | CV                                 | CV      | CV   | CV                    | 76.5405                           | 78.4663 | 77.5034                            | 79.3707 | N<10 |                       |
| African-American  |                                   |         |                                    |         |      |                       | CV                                | CV   | CV                                 | CV      | CV   | CV                    |                                   |         |                                    |         |      |                       |
| Hispanic  | N<10                              | N<10    | N<10                               | N<10    | N<10 |                       | CV                                | CV   | CV                                 | CV      | CV   | CV                    | N<10                              | N<10    | N<10                               | N<10    | N<10 |                       |
| Caucasian   | 76.9908                           | 69.2384 | 73.1146                            | 74.5313 | N<10 |                       | CV                                | CV   | CV                                 | CV      | CV   | CV                    | 76.4935                           | 78.3859 | 77.4397                            | 79.0227 | N<10 |                       |
| Economically Disadvantaged                                    | 75.8474                           | 70.2778 | 73.0626                            | 74.1251 | N<10 |                       | CV                                | CV   | CV                                 | CV      | CV   | CV                    | 75.0594                           | 76.4772 | 75.7683                            | 77.5875 | N<10 |                       |
| Non-Economically Disadvantaged                                | 78.8989                           | 67.3345 | 73.1167                            | 75.5705 | N<10 |                       | CV                                | CV   | CV                                 | CV      | CV   | CV                    | 78.0997                           | 80.5601 | 79.3299                            | 81.2477 | N<10 |                       |
| Students with Disabilities                                    | N<10                              | N<10    | N<10                               | N<10    | N<10 |                       | CV                                | CV   | CV                                 | CV      | CV   | CV                    | N<10                              | N<10    | N<10                               | N<10    | N<10 |                       |
| Students without Disabilities                                 | 78.0144                           | 68.8239 | 73.4191                            | 75.1377 | N<10 |                       | CV                                | CV   | CV                                 | CV      | CV   | CV                    | 76.6915                           | 79.1311 | 77.9113                            | 80.6469 | N<10 |                       |
| Current English Learners (EL)                                 |                                   |         |                                    |         |      |                       | CV                                | CV   | CV                                 | CV      | CV   | CV                    |                                   |         |                                    |         |      |                       |
| Non-English Learners (includes Former EL Monitored 1-4 years) | 76.7863                           | 69.3722 | 73.0792                            | 74.5698 | N<10 |                       | CV                                | CV   | CV                                 | CV      | CV   | CV                    | 76.5405                           | 78.4663 | 77.5034                            | 79.3707 | N<10 |                       |
| Former English Learner (Monitored 1-4 years)                  |                                   |         |                                    |         |      |                       | CV                                | CV   | CV                                 | CV      | CV   | CV                    | 76.5405                           | 78.4663 | 77.5034                            | 79.3707 | N<10 |                       |
| Homeless  | N<10                              | N<10    | N<10                               | N<10    | N<10 |                       | CV                                | CV   | CV                                 | CV      | CV   | CV                    | N<10                              | N<10    | N<10                               | N<10    | N<10 |                       |
| Children in Foster Care                                       | N<10                              | N<10    | N<10                               | N<10    | N<10 |                       | CV                                | CV   | CV                                 | CV      | CV   | CV                    | N<10                              | N<10    | N<10                               | N<10    | N<10 |                       |
| Children with Parent that is Military Connected               |                                   |         |                                    |         |      |                       | CV                                | CV   | CV                                 | CV      | CV   | CV                    | N<10                              | N<10    | N<10                               | N<10    | N<10 |                       |
| Gifted and Talented   | N<10                              | N<10    | N<10                               | N<10    | N<10 |                       | CV                                | CV   | CV                                 | CV      | CV   | CV                    | N<10                              | N<10    | N<10                               | N<10    | N<10 |                       |
| Female Students   | 77.9714                           | 67.3111 | 72.6412                            | 75.1192 | N<10 |                       | CV                                | CV   | CV                                 | CV      | CV   | CV                    | 78.6054                           | 81.5129 | 80.0592                            | 82.2150 | N<10 |                       |
| Male Students   | 75.5642                           | 71.4977 | 73.5309                            | 74.0032 | N<10 |                       | CV                                | CV   | CV                                 | CV      | CV   | CV                    | 75.1041                           | 76.3470 | 75.7256                            | 77.3920 | N<10 |                       |
| Migrant   |                                   |         |                                    |         |      |                       | CV                                | CV   | CV                                 | CV      | CV   | CV                    |                                   |         |                                    |         |      |                       |

CV is shown instead of a value because the ACT Aspire assessment was not given in school year 2019-2020 due to the COVID-19 outbreak.

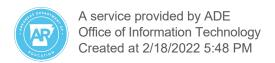
\*ELP is English Learner Progress toward English language proficiency from ELPA21. Content with ELP is the school growth score. ELP is proportionately weighted in school growth depending on the percentage of students with ELP growth. Schools without a tested grade get growth from their paired school.

|   |                                   |         |                                    |         |      |                       |                                   |      |                                    |         |      |                       |                                   |         | 2020-2                             |         |      |                       |
|---|-----------------------------------|---------|------------------------------------|---------|------|-----------------------|-----------------------------------|------|------------------------------------|---------|------|-----------------------|-----------------------------------|---------|------------------------------------|---------|------|-----------------------|
|   | English<br>Language<br>Arts (ELA) | Math    | Average ELA<br>+ Math<br>(Content) | Science | ELP* | Content**<br>with ELP | English<br>Language<br>Arts (ELA) | Math | Average ELA<br>+ Math<br>(Content) | Science | ELP* | Content**<br>with ELP | English<br>Language<br>Arts (ELA) | Math    | Average ELA<br>+ Math<br>(Content) | Science | ELP* | Content**<br>with ELP |
| Grade 8   |                                   |         |                                    |         |      |                       |                                   |      |                                    |         |      |                       |                                   |         |                                    |         |      |                       |
| All Students  | 79.8573                           | 77.7865 | 78.8219                            | 78.7898 | N<10 | 79.1473               | CV                                | CV   | CV                                 | CV      | CV   | CV                    | 77.1492                           | 76.1308 | 76.6400                            | 76.5901 | N<10 |                       |
| African-American  |                                   |         |                                    |         |      |                       | CV                                | CV   | CV                                 | CV      | CV   | CV                    |                                   |         |                                    |         |      |                       |
| Hispanic  | N<10                              | N<10    | N<10                               | N<10    | N<10 |                       | CV                                | CV   | CV                                 | CV      | CV   | CV                    | N<10                              | N<10    | N<10                               | N<10    | N<10 |                       |
| Caucasian   | 79.6506                           | 77.6782 | 78.6644                            | 78.5704 | N<10 |                       | CV                                | CV   | CV                                 | CV      | CV   | CV                    | 76.3446                           | 75.2629 | 75.8037                            | 76.0335 | N<10 |                       |
| Economically Disadvantaged                                    | 78.9748                           | 78.0473 | 78.5111                            | 79.2910 | N<10 | 78.6799               | CV                                | CV   | CV                                 | CV      | CV   | CV                    | 75.9412                           | 75.9244 | 75.9328                            | 76.5347 | N<10 |                       |
| Non-Economically Disadvantaged                                | 81.4688                           | 77.3102 | 79.3895                            | 77.8746 | N<10 | 79.9849               | CV                                | CV   | CV                                 | CV      | CV   | CV                    | 78.8887                           | 76.4280 | 77.6583                            | 76.6700 | N<10 |                       |
| Students with Disabilities                                    | N<10                              | N<10    | N<10                               | N<10    | N<10 |                       | CV                                | CV   | CV                                 | CV      | CV   | CV                    | N<10                              | N<10    | N<10                               | N<10    | N<10 |                       |
| Students without Disabilities                                 | 79.0141                           | 77.9000 | 78.4571                            | 78.3204 | N<10 | 78.8326               | CV                                | CV   | CV                                 | CV      | CV   | CV                    | 76.5622                           | 75.8713 | 76.2167                            | 75.6958 | N<10 |                       |
| Current English Learners (EL)                                 | N<10                              | N<10    | N<10                               | N<10    | N<10 | N<10                  | CV                                | CV   | CV                                 | CV      | CV   | CV                    |                                   |         |                                    |         |      |                       |
| Non-English Learners (includes Former EL Monitored 1-4 years) | 79.6558                           | 77.6997 | 78.6778                            | 78.5626 | N<10 |                       | CV                                | CV   | CV                                 | CV      | CV   | CV                    | 77.1492                           | 76.1308 | 76.6400                            | 76.5901 | N<10 |                       |
| Former English Learner (Monitored 1-4 years)                  |                                   |         |                                    |         |      |                       | CV                                | CV   | CV                                 | CV      | CV   | CV                    | 77.1492                           | 76.1308 | 76.6400                            | 76.5901 | N<10 |                       |
| Homeless  | N<10                              | N<10    | N<10                               | N<10    | N<10 |                       | CV                                | CV   | CV                                 | CV      | CV   | CV                    | N<10                              | N<10    | N<10                               | N<10    | N<10 |                       |
| Children in Foster Care                                       | N<10                              | N<10    | N<10                               | N<10    | N<10 |                       | CV                                | CV   | CV                                 | CV      | CV   | CV                    | N<10                              | N<10    | N<10                               | N<10    | N<10 |                       |
| Children with Parent that is Military Connected               |                                   |         |                                    |         |      |                       | CV                                | CV   | CV                                 | CV      | CV   | CV                    | N<10                              | N<10    | N<10                               | N<10    | N<10 |                       |
| Gifted and Talented   | N<10                              | N<10    | N<10                               | N<10    | N<10 |                       | CV                                | CV   | CV                                 | CV      | CV   | CV                    | N<10                              | N<10    | N<10                               | N<10    | N<10 |                       |
| Female Students   | 81.3024                           | 75.5766 | 78.4395                            | 79.8537 | N<10 | 78.9311               | CV                                | CV   | CV                                 | CV      | CV   | CV                    | 76.6461                           | 73.4499 | 75.0480                            | 72.7452 | N<10 |                       |
| Male Students   | 78.6186                           | 79.6807 | 79.1497                            | 77.8779 | N<10 | 79.3335               | CV                                | CV   | CV                                 | CV      | CV   | CV                    | 77.6691                           | 78.9010 | 78.2850                            | 80.5633 | N<10 |                       |
| Migrant   |                                   |         |                                    |         |      |                       | CV                                | CV   | CV                                 | CV      | CV   | CV                    |                                   |         |                                    |         |      |                       |

CV is shown instead of a value because the ACT Aspire assessment was not given in school year 2019-2020 due to the COVID-19 outbreak.



\*ELP is English Learner Progress toward English language proficiency from ELPA21. Content with ELP is the school growth score. ELP is proportionately weighted in school growth depending on the percentage of students with ELP growth. Schools without a tested grade get growth from their paired school.





# **MODULE:** Growth

|   |                                   |         |                                    |         |      |                       |                                   |      |                                    |         |      |                       |                                   |         | 2020-2                             |         |      |                       |
|---|-----------------------------------|---------|------------------------------------|---------|------|-----------------------|-----------------------------------|------|------------------------------------|---------|------|-----------------------|-----------------------------------|---------|------------------------------------|---------|------|-----------------------|
|   | English<br>Language<br>Arts (ELA) | Math    | Average ELA<br>+ Math<br>(Content) | Science | ELP* | Content**<br>with ELP | English<br>Language<br>Arts (ELA) | Math | Average ELA<br>+ Math<br>(Content) | Science | ELP* | Content**<br>with ELP | English<br>Language<br>Arts (ELA) | Math    | Average ELA<br>+ Math<br>(Content) | Science | ELP* | Content**<br>with ELP |
| Grade 9   |                                   |         |                                    |         |      |                       |                                   |      |                                    |         |      |                       |                                   |         |                                    |         |      |                       |
| All Students  | 83.0447                           | 81.8954 | 82.4700                            | 82.7765 | N<10 | 83.1128               | CV                                | CV   | CV                                 | CV      | CV   | CV                    | 76.5448                           | 77.7572 | 77.1510                            | 77.4429 | N<10 |                       |
| African-American  |                                   |         |                                    |         |      |                       | CV                                | CV   | CV                                 | CV      | CV   | CV                    |                                   |         |                                    |         |      |                       |
| Hispanic  | N<10                              | N<10    | N<10                               | N<10    | N<10 |                       | CV                                | CV   | CV                                 | CV      | CV   | CV                    | N<10                              | N<10    | N<10                               | N<10    | N<10 |                       |
| Caucasian   | 82.8293                           | 81.5232 | 82.1763                            | 82.8891 | N<10 |                       | CV                                | CV   | CV                                 | CV      | CV   | CV                    | 77.0656                           | 78.2529 | 77.6592                            | 77.7564 | N<10 |                       |
| Economically Disadvantaged                                    | 84.7061                           | 84.0696 | 84.3878                            | 83.3164 | N<10 |                       | CV                                | CV   | CV                                 | CV      | CV   | CV                    | 76.4051                           | 76.0984 | 76.2517                            | 76.2691 | N<10 |                       |
| Non-Economically Disadvantaged                                | 80.5194                           | 78.5906 | 79.5550                            | 81.9559 | N<10 | 81.2494               | CV                                | CV   | CV                                 | CV      | CV   | CV                    | 76.6887                           | 79.4649 | 78.0768                            | 78.6512 | N<10 |                       |
| Students with Disabilities                                    | N<10                              | N<10    | N<10                               | N<10    | N<10 |                       | CV                                | CV   | CV                                 | CV      | CV   | CV                    | N<10                              | N<10    | N<10                               | N<10    | N<10 |                       |
| Students without Disabilities                                 | 83.4182                           | 81.9713 | 82.6947                            | 82.9439 | N<10 | 83.4254               | CV                                | CV   | CV                                 | CV      | CV   | CV                    | 75.8974                           | 77.6590 | 76.7782                            | 76.5128 | N<10 |                       |
| Current English Learners (EL)                                 | N<10                              | N<10    | N<10                               | N<10    | N<10 | N<10                  | CV                                | CV   | CV                                 | CV      | CV   | CV                    |                                   |         |                                    |         |      |                       |
| Non-English Learners (includes Former EL Monitored 1-4 years) | 82.9074                           | 81.8621 | 82.3848                            | 82.4949 | N<10 |                       | CV                                | CV   | CV                                 | CV      | CV   | CV                    | 76.5448                           | 77.7572 | 77.1510                            | 77.4429 | N<10 |                       |
| Former English Learner (Monitored 1-4 years)                  |                                   |         |                                    |         |      |                       | CV                                | CV   | CV                                 | CV      | CV   | CV                    | 76.5448                           | 77.7572 | 77.1510                            | 77.4429 | N<10 |                       |
| Homeless  | N<10                              | N<10    | N<10                               | N<10    | N<10 |                       | CV                                | CV   | CV                                 | CV      | CV   | CV                    | N<10                              | N<10    | N<10                               | N<10    | N<10 |                       |
| Children in Foster Care                                       |                                   |         |                                    |         |      |                       | CV                                | CV   | CV                                 | CV      | CV   | CV                    | N<10                              | N<10    | N<10                               | N<10    | N<10 |                       |
| Children with Parent that is Military Connected               | N<10                              | N<10    | N<10                               | N<10    | N<10 |                       | CV                                | CV   | CV                                 | CV      | CV   | CV                    | N<10                              | N<10    | N<10                               | N<10    | N<10 |                       |
| Gifted and Talented   | N<10                              | N<10    | N<10                               | N<10    | N<10 |                       | CV                                | CV   | CV                                 | CV      | CV   | CV                    | N<10                              | N<10    | N<10                               | N<10    | N<10 |                       |
| Female Students   | 82.3131                           | 81.8107 | 82.0619                            | 83.7004 | N<10 |                       | CV                                | CV   | CV                                 | CV      | CV   | CV                    | 75.3829                           | 75.9802 | 75.6816                            | 79.7086 | N<10 |                       |
| Male Students   | 83.7534                           | 81.9773 | 82.8654                            | 81.8815 | N<10 | 84.1001               | CV                                | CV   | CV                                 | CV      | CV   | CV                    | 77.6100                           | 79.3862 | 78.4981                            | 75.3660 | N<10 |                       |
| Migrant   |                                   |         |                                    |         |      |                       | CV                                | CV   | CV                                 | CV      | CV   | CV                    |                                   |         |                                    |         |      |                       |
|   |                                   |         |                                    |         |      |                       |                                   |      |                                    |         |      |                       |                                   |         |                                    |         |      |                       |

CV is shown instead of a value because the ACT Aspire assessment was not given in school year 2019-2020 due to the COVID-19 outbreak.

\*ELP is English Learner Progress toward English language proficiency from ELPA21. Content with ELP is the school growth score. ELP is proportionately weighted in school growth depending on the percentage of students with ELP growth. Schools without a tested grade get growth from their paired school.

|   |                                   |         |                                    |         |      |                       |                                   |      |                                    |         |      |                       | ,                                 |         |                                    |         |      |                       |
|---|-----------------------------------|---------|------------------------------------|---------|------|-----------------------|-----------------------------------|------|------------------------------------|---------|------|-----------------------|-----------------------------------|---------|------------------------------------|---------|------|-----------------------|
|   |                                   |         |                                    |         |      |                       |                                   |      |                                    |         |      |                       |                                   |         | 2020-2                             |         |      |                       |
|   | English<br>Language<br>Arts (ELA) | Math    | Average ELA<br>+ Math<br>(Content) | Science | ELP* | Content**<br>with ELP | English<br>Language<br>Arts (ELA) | Math | Average ELA<br>+ Math<br>(Content) | Science | ELP* | Content**<br>with ELP | English<br>Language<br>Arts (ELA) | Math    | Average ELA<br>+ Math<br>(Content) | Science | ELP* | Content**<br>with ELP |
| Grade 10  |                                   |         |                                    |         |      |                       |                                   |      |                                    |         |      |                       |                                   |         |                                    |         |      |                       |
| All Students  | 81.2981                           | 77.3941 | 79.3812                            | 81.5935 | N<10 |                       | CV                                | CV   | CV                                 | CV      | CV   | CV                    | 77.7104                           | 78.8036 | 78.2570                            | 77.1515 | N<10 |                       |
| African-American  | N<10                              | N<10    | N<10                               | N<10    | N<10 |                       | CV                                | CV   | CV                                 | CV      | CV   | CV                    |                                   |         |                                    |         |      |                       |
| Hispanic  | N<10                              | N<10    | N<10                               | N<10    | N<10 |                       | CV                                | CV   | CV                                 | CV      | CV   | CV                    | N<10                              | N<10    | N<10                               | N<10    | N<10 |                       |
| Caucasian   | 81.3782                           | 77.8747 | 79.6632                            | 82.0226 | N<10 |                       | CV                                | CV   | CV                                 | CV      | CV   | CV                    | 77.4661                           | 78.8826 | 78.1744                            | 77.1541 | N<10 |                       |
| Economically Disadvantaged                                    | 80.3155                           | 77.4128 | 78.9345                            | 81.4278 | N<10 |                       | CV                                | CV   | CV                                 | CV      | CV   | CV                    | 77.3249                           | 80.3090 | 78.8170                            | 75.9001 | N<10 |                       |
| Non-Economically Disadvantaged                                | 82.7539                           | 77.3656 | 80.0597                            | 81.8452 | N<10 |                       | CV                                | CV   | CV                                 | CV      | CV   | CV                    | 78.1529                           | 77.0750 | 77.6140                            | 78.5883 | N<10 |                       |
| Students with Disabilities                                    | 81.7000                           | 77.0649 | 79.3824                            | 81.0815 | N<10 |                       | CV                                | CV   | CV                                 | CV      | CV   | CV                    | N<10                              | N<10    | N<10                               | N<10    | N<10 |                       |
| Students without Disabilities                                 | 81.2277                           | 77.4508 | 79.3810                            | 81.6818 | N<10 |                       | CV                                | CV   | CV                                 | CV      | CV   | CV                    | 77.2969                           | 78.5324 | 77.9146                            | 77.4335 | N<10 |                       |
| Current English Learners (EL)                                 |                                   |         |                                    |         |      |                       | CV                                | CV   | CV                                 | CV      | CV   | CV                    | N<10                              | N<10    | N<10                               | N<10    | N<10 |                       |
| Non-English Learners (includes Former EL Monitored 1-4 years) | 81.2981                           | 77.3941 | 79.3812                            | 81.5935 | N<10 |                       | CV                                | CV   | CV                                 | CV      | CV   | CV                    | 77.6594                           | 78.8405 | 78.2500                            | 77.0343 | N<10 |                       |
| Former English Learner (Monitored 1-4 years)                  |                                   |         |                                    |         |      |                       | CV                                | CV   | CV                                 | CV      | CV   | CV                    | 77.7104                           | 78.8036 | 78.2570                            | 77.1515 | N<10 |                       |
| Homeless  | N<10                              | N<10    | N<10                               | N<10    | N<10 |                       | CV                                | CV   | CV                                 | CV      | CV   | CV                    | N<10                              | N<10    | N<10                               | N<10    | N<10 |                       |
| Children in Foster Care                                       |                                   |         |                                    |         |      |                       | CV                                | CV   | CV                                 | CV      | CV   | CV                    | N<10                              | N<10    | N<10                               | N<10    | N<10 |                       |
| Children with Parent that is Military Connected               | N<10                              | N<10    | N<10                               | N<10    | N<10 |                       | CV                                | CV   | CV                                 | CV      | CV   | CV                    |                                   |         |                                    |         |      |                       |
| Gifted and Talented   | N<10                              | N<10    | N<10                               | N<10    | N<10 |                       | CV                                | CV   | CV                                 | CV      | CV   | CV                    | N<10                              | N<10    | N<10                               | N<10    | N<10 |                       |
| Female Students   | 81.4151                           | 77.0643 | 79.2397                            | 80.2700 | N<10 |                       | CV                                | CV   | CV                                 | CV      | CV   | CV                    | 79.4045                           | 78.9170 | 79.1608                            | 78.2135 | N<10 |                       |
| Male Students   | 81.1974                           | 77.6703 | 79.4998                            | 82.7024 | N<10 |                       | CV                                | CV   | CV                                 | CV      | CV   | CV                    | 76.7489                           | 78.7392 | 77.7440                            | 76.5487 | N<10 |                       |
| Migrant   |                                   |         |                                    |         |      |                       | CV                                | CV   | CV                                 | CV      | CV   | CV                    |                                   |         |                                    |         |      |                       |

CV is shown instead of a value because the ACT Aspire assessment was not given in school year 2019-2020 due to the COVID-19 outbreak.



\*ELP is English Learner Progress toward English language proficiency from ELPA21. Content with ELP is the school growth score. ELP is proportionately weighted in school growth depending on the percentage of students with ELP growth. Schools without a tested grade get growth from their paired school.



# **MODULE:** Growth

|                                   |   |                                    |                             |   |                       |                                   |                  |                                    |   |  |   |  |                                 | 2020-2   |   |  |  |
|-----------------------------------|---|------------------------------------|-----------------------------|---|-----------------------|-----------------------------------|------------------|------------------------------------|---|--|---|--|---------------------------------|--|---|--|--|
| English<br>Language<br>Arts (ELA) | Math  | Average ELA<br>+ Math<br>(Content) | Science                     | ELP*  | Content**<br>with ELP | English<br>Language<br>Arts (ELA) | Math             | Average ELA<br>+ Math<br>(Content) | Science   | ELP*   | Content**<br>with ELP   | English<br>Language<br>Arts (ELA)  | Math                            | Average ELA<br>+ Math<br>(Content)   | Science   | ELP*   | Content**<br>with ELP  |
|                                   |   |                                    |                             |   |                       |                                   |                  |                                    |   |  |   |  |                                 |  |   |  |  |
| N/A                               | N/A   | N/A                                | N/A                         | N<10  |                       | N/A                               | N/A              | N/A                                | N/A   | CV   | N/A   |  |                                 |  |   |  |  |
| N/A                               | N/A   | N/A                                | N/A                         |   |                       | N/A                               | N/A              | N/A                                | N/A   | CV   | N/A   |  |                                 |  |   |  |  |
| N/A                               | N/A   | N/A                                | N/A                         | N<10  |                       | N/A                               | N/A              | N/A                                | N/A   | CV   | N/A   |  |                                 |  |   |  |  |
| N/A                               | N/A   | N/A                                | N/A                         |   |                       | N/A                               | N/A              | N/A                                | N/A   | CV   | N/A   |  |                                 |  |   |  |  |
| N/A                               | N/A   | N/A                                | N/A                         |   |                       | N/A                               | N/A              | N/A                                | N/A   | CV   | N/A   |  |                                 |  |   |  |  |
| N/A                               | N/A   | N/A                                | N/A                         | N<10  |                       | N/A                               | N/A              | N/A                                | N/A   | CV   | N/A   |  |                                 |  |   |  |  |
| N/A                               | N/A   | N/A                                | N/A                         |   |                       | N/A                               | N/A              | N/A                                | N/A   | CV   | N/A   |  |                                 |  |   |  |  |
| N/A                               | N/A   | N/A                                | N/A                         | N<10  |                       | N/A                               | N/A              | N/A                                | N/A   | CV   | N/A   |  |                                 |  |   |  |  |
| N/A                               | N/A   | N/A                                | N/A                         | N<10  |                       | N/A                               | N/A              | N/A                                | N/A   | CV   | N/A   |  |                                 |  |   |  |  |
| N/A                               | N/A   | N/A                                | N/A                         |   |                       | N/A                               | N/A              | N/A                                | N/A   | CV   | N/A   |  |                                 |  |   |  |  |
| N/A                               | N/A   | N/A                                | N/A                         |   |                       | N/A                               | N/A              | N/A                                | N/A   | CV   | N/A   |  |                                 |  |   |  |  |
| N/A                               | N/A   | N/A                                | N/A                         |   |                       | N/A                               | N/A              | N/A                                | N/A   | CV   | N/A   |  |                                 |  |   |  |  |
| N/A                               | N/A   | N/A                                | N/A                         |   |                       | N/A                               | N/A              | N/A                                | N/A   | CV   | N/A   |  |                                 |  |   |  |  |
| N/A                               | N/A   | N/A                                | N/A                         |   |                       | N/A                               | N/A              | N/A                                | N/A   | CV   | N/A   |  |                                 |  |   |  |  |
| N/A                               | N/A   | N/A                                | N/A                         |   |                       | N/A                               | N/A              | N/A                                | N/A   | CV   | N/A   |  |                                 |  |   |  |  |
| N/A                               | N/A   | N/A                                | N/A                         | N<10  |                       | N/A                               | N/A              | N/A                                | N/A   | CV   | N/A   |  |                                 |  |   |  |  |
| N/A                               | N/A   | N/A                                | N/A                         |   |                       | N/A                               | N/A              | N/A                                | N/A   | CV   | N/A   |  |                                 |  |   |  |  |
| N/A                               | N/A   | N/A                                | N/A                         |   |                       | N/A                               | N/A              | N/A                                | N/A   | CV   | N/A   |  |                                 |  |   |  |  |
|                                   | Language Arts (ELA)  N/A  N/A  N/A  N/A  N/A  N/A  N/A  N | Language Arts (ELA)                | English Language Arts (ELA) | Language Arts (ELA)  N/A  N/A  N/A  N/A  N/A  N/A  N/A  N | English Language      | English Language Arts (ELA)       | English Language | English Language                   | English Language Arts (ELA)         Math (Content)         Science + Math (Content)         ELP*         Content** with ELP Language Arts (ELA)         Math (Content)         Average ELA + Math (Content)           N/A         N/A         N/A         N/A         N         N         N/A         N/A | English Language Arts (ELA)         Average ELA (Content)         Science + Math (Content)         ELP* with ELP with ELP Language Arts (ELA)         Math + Math (Content)         Science + Math (Content)           N/A         N/A | English   Math   Average ELA   Science   ELP* | English Language   Average ELA   Science   Average ELA   Avera | English   Language   Arts (ELA) | English   Language   Arts (ELA)   Science   ELP*   Scie | English   Math   Average ELA   Science   ELP*   Content**   English   Math   Average ELA   Science   ELP*   Content**   English   Math   Average ELA   Science   ELP*   With ELP   Aris (ELA)   Wit | English   Math   Average ELA   Science   ELP   Content*   English   Math   Content*   English   Content*   English   Content*   English   Math   Content*   Math   Math | Figlish   Math   Average ELA   Science   ELP   Content*   Language   Arts (ELA)   Math   Content*   Content*   Math   Content*   Math   Content*   Math   Content*   Math   Content*   Math   Content*   Math   Content*   Content*   Content*   Math   Content*   Con |

CV is shown instead of a value because the ACT Aspire assessment was not given in school year 2019-2020 due to the COVID-19 outbreak.

\*ELP is English Learner Progress toward English language proficiency from ELPA21. Content with ELP is the school growth score. ELP is proportionately weighted in school growth depending on the percentage of students with ELP growth. Schools without a tested grade get growth from their paired school.

|   |                                   |         |                                    |         |      |                       |                                   |      |                                    |         |      |                    |                                   |         | 2020-2                             | 021     |      |                       |
|---|-----------------------------------|---------|------------------------------------|---------|------|-----------------------|-----------------------------------|------|------------------------------------|---------|------|--------------------|-----------------------------------|---------|------------------------------------|---------|------|-----------------------|
|   | English<br>Language<br>Arts (ELA) | Math    | Average ELA<br>+ Math<br>(Content) | Science | ELP* | Content**<br>with ELP | English<br>Language<br>Arts (ELA) | Math | Average ELA<br>+ Math<br>(Content) | Science | ELP* | Content** with ELP | English<br>Language<br>Arts (ELA) | Math    | Average ELA<br>+ Math<br>(Content) | Science | ELP* | Content**<br>with ELP |
| All Grades  |                                   |         |                                    |         |      |                       |                                   |      |                                    |         |      |                    |                                   |         |                                    |         |      |                       |
| All Students  | 83.1493                           | 82.8772 | 83.0186                            | 82.1066 | N<10 | 83.1368               | CV                                | CV   | CV                                 | CV      | CV   | CV                 | 80.6292                           | 82.8341 | 81.7446                            | 80.6980 | N<10 |                       |
| African-American  | N<10                              | N<10    | N<10                               | N<10    | N<10 |                       | CV                                | CV   | CV                                 | CV      | CV   | CV                 |                                   |         |                                    |         |      |                       |
| Hispanic  | 85.0569                           | 86.4339 | 85.7454                            | 77.7897 | N<10 | 86.0754               | CV                                | CV   | CV                                 | CV      | CV   | CV                 | 78.8741                           | 85.0546 | 81.9643                            | 79.6451 | N<10 |                       |
| Caucasian   | 83.0703                           | 83.0464 | 83.0643                            | 82.3411 | N<10 |                       | CV                                | CV   | CV                                 | CV      | CV   | CV                 | 80.6888                           | 83.0239 | 81.8827                            | 80.7209 | N<10 |                       |
| Economically Disadvantaged                                    | 82.7423                           | 82.5456 | 82.6534                            | 81.6359 | N<10 | 82.6626               | CV                                | CV   | CV                                 | CV      | CV   | CV                 | 80.3005                           | 81.4944 | 80.9262                            | 79.8938 | N<10 |                       |
| Non-Economically Disadvantaged                                | 83.8828                           | 83.4783 | 83.6806                            | 82.9690 | N<10 | 83.9855               | CV                                | CV   | CV                                 | CV      | CV   | CV                 | 81.0953                           | 84.7471 | 82.9212                            | 81.7573 | N<10 |                       |
| Students with Disabilities                                    | 78.9916                           | 79.9113 | 79.4514                            | 80.9965 | N<10 |                       | CV                                | CV   | CV                                 | CV      | CV   | CV                 | 80.5354                           | 81.9193 | 81.0653                            | 77.1650 | N<10 |                       |
| Students without Disabilities                                 | 83.7278                           | 83.2881 | 83.5128                            | 82.2372 | N<10 | 83.6430               | CV                                | CV   | CV                                 | CV      | CV   | CV                 | 80.6442                           | 82.9797 | 81.8540                            | 81.1281 | N<10 |                       |
| Current English Learners (EL)                                 | N<10                              | N<10    | N<10                               | N<10    | N<10 | N<10                  | CV                                | CV   | CV                                 | CV      | CV   | CV                 | N<10                              | N<10    | N<10                               | N<10    | N<10 |                       |
| Non-English Learners (includes Former EL Monitored 1-4 years) | 83.1215                           | 82.8842 | 83.0082                            | 82.0496 | N<10 |                       | CV                                | CV   | CV                                 | CV      | CV   | CV                 | 80.6292                           | 82.8467 | 81.7509                            | 80.6899 | N<10 |                       |
| Former English Learner (Monitored 1-4 years)                  |                                   |         |                                    |         |      |                       | CV                                | CV   | CV                                 | CV      | CV   | CV                 | 80.6292                           | 82.8341 | 81.7446                            | 80.6980 | N<10 |                       |
| Homeless  | 82.4577                           | 84.4971 | 83.4774                            | 84.5133 | N<10 |                       | CV                                | CV   | CV                                 | CV      | CV   | CV                 | 78.7476                           | 80.2117 | 79.4796                            | 77.6339 | N<10 |                       |
| Children in Foster Care                                       | N<10                              | N<10    | N<10                               | N<10    | N<10 |                       | CV                                | CV   | CV                                 | CV      | CV   | CV                 | N<10                              | N<10    | N<10                               | N<10    | N<10 |                       |
| Children with Parent that is Military Connected               | N<10                              | N<10    | N<10                               | N<10    | N<10 |                       | CV                                | CV   | CV                                 | CV      | CV   | CV                 | N<10                              | N<10    | N<10                               | N<10    | N<10 |                       |
| Gifted and Talented   | 83.1172                           | 84.4680 | 83.7926                            | 83.3881 | N<10 |                       | CV                                | CV   | CV                                 | CV      | CV   | CV                 | 78.9688                           | 88.5890 | 83.7789                            | 84.9665 | N<10 |                       |
| Female Students   | 84.2740                           | 83.1063 | 83.6933                            | 82.4079 | N<10 | 83.7664               | CV                                | CV   | CV                                 | CV      | CV   | CV                 | 81.6771                           | 83.4118 | 82.5067                            | 80.8165 | N<10 |                       |
| Male Students   | 82.1767                           | 82.6790 | 82.4348                            | 81.8493 | N<10 | 82.5915               | CV                                | CV   | CV                                 | CV      | CV   | CV                 | 79.7333                           | 82.3318 | 81.0868                            | 80.5960 | N<10 |                       |
| Migrant   |                                   |         |                                    |         |      |                       | CV                                | CV   | CV                                 | CV      | CV   | CV                 |                                   |         |                                    |         |      |                       |

CV is shown instead of a value because the ACT Aspire assessment was not given in school year 2019-2020 due to the COVID-19 outbreak.



\*ELP is English Learner Progress toward English language proficiency from ELPA21. Content with ELP is the school growth score. ELP is proportionately weighted in school growth depending on the percentage of students with ELP growth. Schools without a tested grade get growth from their paired school.

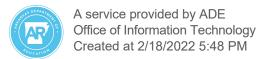


MODULE: English Language Proficiency of English Learners on English Language Proficiency Exam (ELPA21)

|           |                      |                          |                           |                      | 2019-2020                |                           |                      | 2020-2021                |                           |
|-----------|----------------------|--------------------------|---------------------------|----------------------|--------------------------|---------------------------|----------------------|--------------------------|---------------------------|
|           | Number ELs<br>Tested | Number ELs<br>Proficient | Percent ELs<br>Proficient | Number ELs<br>Tested | Number ELs<br>Proficient | Percent ELs<br>Proficient | Number ELs<br>Tested | Number ELs<br>Proficient | Percent ELs<br>Proficient |
| Grade All | N<10                 | N<10                     | N<10                      | N<10                 | N<10                     | N<10                      | N<10                 | N<10                     | N<10                      |
| Grade 07  |                      |                          |                           |                      |                          |                           |                      |                          |                           |
| Grade 08  | N<10                 | N<10                     | N<10                      | N<10                 | N<10                     | N<10                      | N<10                 | N<10                     | N<10                      |
| Grade 09  | N<10                 | N<10                     | N<10                      | N<10                 | N<10                     | N<10                      | N<10                 | N<10                     | N<10                      |
| Grade 10  | N<10                 | N<10                     | N<10                      | N<10                 | N<10                     | N<10                      | N<10                 | N<10                     | N<10                      |
| Grade 11  | N<10                 | N<10                     | N<10                      | N<10                 | N<10                     | N<10                      | N<10                 | N<10                     | N<10                      |
| Grade 12  | N<10                 | N<10                     | N<10                      | N<10                 | N<10                     | N<10                      | N<10                 | N<10                     | N<10                      |



| MODULE:  | sqss                  |                        |                                 |                   |                          |                       |                                  |                                |                        |                               |                            |       |                       |                        |                                 |                   |                          |                       |                                  |                                |                        |                               |                            |       |
|--|-----------------------|------------------------|---------------------------------|-------------------|--------------------------|-----------------------|----------------------------------|--------------------------------|------------------------|-------------------------------|----------------------------|-------|-----------------------|------------------------|---------------------------------|-------------------|--------------------------|-----------------------|----------------------------------|--------------------------------|------------------------|-------------------------------|----------------------------|-------|
|  |                       |                        |                                 |                   |                          | 2                     | 019-2020                         |                                |                        |                               |                            |       |                       |                        |                                 |                   |                          | 2                     | 020-2021                         |                                |                        |                               |                            |       |
|  | Student<br>Engagement | Science<br>Achievement | Reading<br>At<br>Grade<br>Level | Science<br>Growth | ACT<br>Composite<br>>=19 | Final<br>GPA<br>>=2.8 | Service                          | Computer<br>Science<br>Credits | On-<br>Time<br>Credits | ACT<br>Readiness<br>Benchmark | AP/IB/Concurrent<br>Credit | Total | Student<br>Engagement | Science<br>Achievement | Reading<br>At<br>Grade<br>Level | Science<br>Growth | ACT<br>Composite<br>>=19 | Final<br>GPA<br>>=2.8 | Community<br>Service<br>Learning | Computer<br>Science<br>Credits | On-<br>Time<br>Credits | ACT<br>Readiness<br>Benchmark | AP/IB/Concurrent<br>Credit | Tota  |
| Kindergarten   |                       |                        |                                 |                   |                          |                       |                                  |                                |                        |                               |                            |       |                       |                        |                                 |                   |                          |                       |                                  |                                |                        |                               |                            |       |
| All Students   | CV                    | N/A                    | N/A                             | N/A               | N/A                      | N/A                   | N/A                              | N/A                            | N/A                    | N/A                           | N/A                        | CV    | 76.92                 | N<10                   | N<10                            | N<10              | N<10                     | N<10                  | N<10                             | N<10                           | N<10                   | N<10                          | N<10                       | 76.9  |
| African-<br>American   | CV                    | N/A                    | N/A                             | N/A               | N/A                      | N/A                   | N/A                              | N/A                            | N/A                    | N/A                           | N/A                        | CV    |                       |                        |                                 |                   |                          |                       |                                  |                                |                        |                               |                            |       |
| Hispanic   | CV                    | N/A                    | N/A                             | N/A               | N/A                      | N/A                   | N/A                              | N/A                            | N/A                    | N/A                           | N/A                        | CV    |                       |                        |                                 |                   |                          |                       |                                  |                                |                        |                               |                            |       |
| Caucasian  | CV                    | N/A                    | N/A                             | N/A               | N/A                      | N/A                   | N/A                              | N/A                            | N/A                    | N/A                           | N/A                        | CV    | 76.19                 | N<10                   | N<10                            | N<10              | N<10                     | N<10                  | N<10                             | N<10                           | N<10                   | N<10                          | N<10                       | 76.1  |
| Economically<br>Disadvantaged  | CV                    | N/A                    | N/A                             | N/A               | N/A                      | N/A                   | N/A                              | N/A                            | N/A                    | N/A                           | N/A                        | CV    | 77.91                 | N<10                   | N<10                            | N<10              | N<10                     | N<10                  | N<10                             | N<10                           | N<10                   | N<10                          | N<10                       | 77.9  |
| Non-<br>Economically<br>Disadvantaged  | CV                    | N/A                    | N/A                             | N/A               | N/A                      | N/A                   | N/A                              | N/A                            | N/A                    | N/A                           | N/A                        | CV    | 75.00                 | N<10                   | N<10                            | N<10              | N<10                     | N<10                  | N<10                             | N<10                           | N<10                   | N<10                          | N<10                       | 75.0  |
| Students with<br>Disabilities  | CV                    | N/A                    | N/A                             | N/A               | N/A                      | N/A                   | N/A                              | N/A                            | N/A                    | N/A                           | N/A                        | CV    | N<10                  | N<10                   | N<10                            | N<10              | N<10                     | N<10                  | N<10                             | N<10                           | N<10                   | N<10                          | N<10                       | N<10  |
| Students<br>without<br>Disabilities  | CV                    | N/A                    | N/A                             | N/A               | N/A                      | N/A                   | N/A                              | N/A                            | N/A                    | N/A                           | N/A                        | CV    | 75.83                 | N<10                   | N<10                            | N<10              | N<10                     | N<10                  | N<10                             | N<10                           | N<10                   | N<10                          | N<10                       | 75.83 |
| Current<br>English<br>Learners (EL)  | CV                    | N/A                    | N/A                             | N/A               | N/A                      | N/A                   | N/A                              | N/A                            | N/A                    | N/A                           | N/A                        | CV    |                       |                        |                                 |                   |                          |                       |                                  |                                |                        |                               |                            |       |
| Non-English<br>Learners<br>(includes<br>Former EL<br>Monitored 1-4<br>(ears) | CV                    | N/A                    | N/A                             | N/A               | N/A                      | N/A                   | N/A                              | N/A                            | N/A                    | N/A                           | N/A                        | CV    | 76.92                 | N<10                   | N<10                            | N<10              | N<10                     | N<10                  | N<10                             | N<10                           | N<10                   | N<10                          | N<10                       | 76.9  |
| Former English<br>Learner<br>(Monitored 1-4<br>years)                        | CV                    | N/A                    | N/A                             | N/A               | N/A                      | N/A                   | N/A                              | N/A                            | N/A                    | N/A                           | N/A                        | CV    |                       |                        |                                 |                   |                          |                       |                                  |                                |                        |                               |                            |       |
| Homeless   | CV                    | N/A                    | N/A                             | N/A               | N/A                      | N/A                   | N/A                              | N/A                            | N/A                    | N/A                           | N/A                        | CV    | N<10                  | N<10                   | N<10                            | N<10              | N<10                     | N<10                  | N<10                             | N<10                           | N<10                   | N<10                          | N<10                       | N<10  |
| Children in<br>Foster Care   | CV                    | N/A                    | N/A                             | N/A               | N/A                      | N/A                   | N/A                              | N/A                            | N/A                    | N/A                           | N/A                        | CV    |                       |                        |                                 |                   |                          |                       |                                  |                                |                        |                               |                            |       |
| Children with<br>Parent that is<br>Military<br>Connected                     | CV                    | N/A                    | N/A                             | N/A               | N/A                      | N/A                   | N/A                              | N/A                            | N/A                    | N/A                           | N/A                        | CV    |                       |                        |                                 |                   |                          |                       |                                  |                                |                        |                               |                            |       |
| Gifted and<br>Talented   | CV                    | N/A                    | N/A                             | N/A               | N/A                      | N/A                   | N/A                              | N/A                            | N/A                    | N/A                           | N/A                        | CV    |                       |                        |                                 |                   |                          |                       |                                  |                                |                        |                               |                            |       |
| Female<br>Students   | CV                    | N/A                    | N/A                             | N/A               | N/A                      | N/A                   | N/A                              | N/A                            | N/A                    | N/A                           | N/A                        | CV    | 83.93                 | N<10                   | N<10                            | N<10              | N<10                     | N<10                  | N<10                             | N<10                           | N<10                   | N<10                          | N<10                       | 83.9  |
| Male Students  | CV                    | N/A                    | N/A                             | N/A               | N/A                      | N/A                   | N/A                              | N/A                            | N/A                    | N/A                           | N/A                        | CV    | 71.62                 | N<10                   | N<10                            | N<10              | N<10                     | N<10                  | N<10                             | N<10                           | N<10                   | N<10                          | N<10                       | 71.62 |
| Migrant  | CV                    | N/A                    | N/A                             | N/A               | N/A                      | N/A                   | N/A                              | N/A                            | N/A                    | N/A                           | N/A                        | CV    | N<10                  | N<10                   | N<10                            | N<10              | N<10                     | N<10                  | N<10                             | N<10                           | N<10                   | N<10                          | N<10                       | N<10  |
|  |                       |                        |                                 |                   |                          | 2                     | 019-2020                         |                                |                        |                               |                            |       |                       |                        |                                 |                   |                          | 2                     | 020-2021                         |                                |                        |                               |                            |       |
|  | Student<br>Engagement | Science<br>Achievement | Reading<br>At<br>Grade<br>Level | Science<br>Growth | ACT<br>Composite<br>>=19 | Final<br>GPA<br>>=2.8 | Community<br>Service<br>Learning | Computer<br>Science<br>Credits | On-<br>Time<br>Credits | ACT<br>Readiness<br>Benchmark | AP/IB/Concurrent<br>Credit | Total | Student<br>Engagement | Science<br>Achievement | Reading<br>At<br>Grade<br>Level | Science<br>Growth | ACT<br>Composite<br>>=19 | Final<br>GPA<br>>=2.8 | Community<br>Service<br>Learning | Computer<br>Science<br>Credits | On-<br>Time<br>Credits | ACT<br>Readiness<br>Benchmark | AP/IB/Concurrent<br>Credit | Tot   |
| Grade 1  |                       |                        |                                 |                   |                          |                       |                                  |                                |                        |                               |                            |       |                       |                        |                                 |                   |                          |                       |                                  |                                |                        |                               |                            |       |
| All Students<br>African-   | CV                    | N/A<br>N/A             | N/A<br>N/A                      | N/A<br>N/A        | N/A<br>N/A               | N/A<br>N/A            | N/A<br>N/A                       | N/A<br>N/A                     | N/A<br>N/A             | N/A<br>N/A                    | N/A<br>N/A                 | CV    | 80.00                 | N<10                   | N<10                            | N<10              | N<10                     | N<10                  | N<10                             | N<10                           | N<10                   | N<10                          | N<10                       | 80.0  |
| American   |                       |                        |                                 |                   |                          |                       |                                  |                                |                        |                               |                            |       |                       |                        |                                 |                   |                          |                       |                                  |                                |                        |                               |                            |       |
| Hispanic   | CV                    | N/A                    | N/A                             | N/A               | N/A                      | N/A                   | N/A                              | N/A                            | N/A                    | N/A                           | N/A                        | CV    |                       | <br>N-40               |                                 |                   |                          |                       | <br>N-40                         |                                |                        | <br>N-40                      |                            |       |
| aucasian   | CV                    | N/A                    | N/A                             | N/A               | N/A                      | N/A                   | N/A                              | N/A                            | N/A                    | N/A                           | N/A                        | CV    | 79.66                 | N<10                   | N<10                            | N<10              | N<10                     | N<10                  | N<10                             | N<10                           | N<10                   | N<10                          | N<10                       | 79.6  |

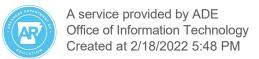




| Economically<br>Disadvantaged  | CV | N/A | CV | 78.21 | N<10 | 78.21 |
|--|----|-----|-----|-----|-----|-----|-----|-----|-----|-----|-----|----|-------|------|------|------|------|------|------|------|------|------|------|-------|
| Non-<br>Economically<br>Disadvantaged  | CV | N/A | CV | 83.33 | N<10 | 83.33 |
| Students with<br>Disabilities  | CV | N/A | CV | 70.00 | N<10 | 70.00 |
| Students<br>without<br>Disabilities  | CV | N/A | CV | 82.00 | N<10 | 82.00 |
| Current<br>English<br>Learners (EL)  | CV | N/A | CV |       |      |      |      |      |      |      |      |      |      |      |       |
| Non-English<br>Learners<br>(includes<br>Former EL<br>Monitored 1-4<br>years) | cv | N/A | CV | 80.00 | N<10 | 80.00 |
| Former English<br>Learner<br>(Monitored 1-4<br>years)                        | CV | N/A | CV |       |      |      |      |      |      |      |      |      |      |      |       |
| Homeless   | CV | N/A | CV | N<10  | N<10 | N<10 | N<10 | N<10 | N<10 | N<10 | N<10 | N<10 | N<10 | N<10 | N<10  |
| Children in<br>Foster Care   | CV | N/A | CV |       |      |      |      |      |      |      |      |      |      |      |       |
| Children with<br>Parent that is<br>Military<br>Connected                     | CV | N/A | CV | N<10  | N<10 | N<10 | N<10 | N<10 | N<10 | N<10 | N<10 | N<10 | N<10 | N<10 | N<10  |
| Gifted and<br>Talented   | CV | N/A | CV |       |      |      |      |      |      |      |      |      |      |      |       |
| Female<br>Students   | CV | N/A | CV | 74.32 | N<10 | 74.32 |
| Male Students  | CV | N/A | CV | 89.13 | N<10 | 89.13 |
| Migrant  | CV | N/A | CV | N<10  | N<10 | N<10 | N<10 | N<10 | N<10 | N<10 | N<10 | N<10 | N<10 | N<10 | N<10  |
|  |    |     |     |     |     |     |     |     |     |     |     |    |       |      |      |      |      |      |      |      |      |      |      |       |



| MODULE:  | sqss                  |                        |                                 |                   |                          |                       |                                  |                                |                        |                               |                            |       |                       |                        |                                 |                   |                          |                       |                                  |                                |                        |                               |                            |       |
|--|-----------------------|------------------------|---------------------------------|-------------------|--------------------------|-----------------------|----------------------------------|--------------------------------|------------------------|-------------------------------|----------------------------|-------|-----------------------|------------------------|---------------------------------|-------------------|--------------------------|-----------------------|----------------------------------|--------------------------------|------------------------|-------------------------------|----------------------------|-------|
|  |                       |                        |                                 |                   |                          | 2                     | 019-2020                         |                                |                        |                               |                            |       |                       |                        |                                 |                   |                          | 2                     | 020-2021                         |                                |                        |                               |                            |       |
|  | Student<br>Engagement | Science<br>Achievement | Reading<br>At<br>Grade<br>Level | Science<br>Growth | ACT<br>Composite<br>>=19 | Final<br>GPA<br>>=2.8 | Service                          | Computer<br>Science<br>Credits | On-<br>Time<br>Credits | ACT<br>Readiness<br>Benchmark | AP/IB/Concurrent<br>Credit | Total | Student<br>Engagement | Science<br>Achievement | Reading<br>At<br>Grade<br>Level | Science<br>Growth | ACT<br>Composite<br>>=19 | Final<br>GPA<br>>=2.8 | Community<br>Service<br>Learning | Computer<br>Science<br>Credits | On-<br>Time<br>Credits | ACT<br>Readiness<br>Benchmark | AP/IB/Concurrent<br>Credit | Tota  |
| Grade 2  |                       |                        |                                 |                   |                          |                       |                                  |                                |                        |                               |                            |       |                       |                        |                                 |                   |                          |                       |                                  |                                |                        |                               |                            |       |
| All Students   | CV                    | N/A                    | N/A                             | N/A               | N/A                      | N/A                   | N/A                              | N/A                            | N/A                    | N/A                           | N/A                        | CV    | 77.59                 | N<10                   | N<10                            | N<10              | N<10                     | N<10                  | N<10                             | N<10                           | N<10                   | N<10                          | N<10                       | 77.5  |
| African-<br>American   | CV                    | N/A                    | N/A                             | N/A               | N/A                      | N/A                   | N/A                              | N/A                            | N/A                    | N/A                           | N/A                        | CV    |                       |                        |                                 |                   |                          |                       |                                  |                                |                        |                               |                            |       |
| Hispanic   | CV                    | N/A                    | N/A                             | N/A               | N/A                      | N/A                   | N/A                              | N/A                            | N/A                    | N/A                           | N/A                        | CV    |                       |                        |                                 |                   |                          |                       |                                  |                                |                        |                               |                            |       |
| Caucasian  | CV                    | N/A                    | N/A                             | N/A               | N/A                      | N/A                   | N/A                              | N/A                            | N/A                    | N/A                           | N/A                        | CV    | 79.09                 | N<10                   | N<10                            | N<10              | N<10                     | N<10                  | N<10                             | N<10                           | N<10                   | N<10                          | N<10                       | 79.0  |
| Economically<br>Disadvantaged  | CV                    | N/A                    | N/A                             | N/A               | N/A                      | N/A                   | N/A                              | N/A                            | N/A                    | N/A                           | N/A                        | CV    | 76.19                 | N<10                   | N<10                            | N<10              | N<10                     | N<10                  | N<10                             | N<10                           | N<10                   | N<10                          | N<10                       | 76.1  |
| Non-<br>Economically<br>Disadvantaged  | CV                    | N/A                    | N/A                             | N/A               | N/A                      | N/A                   | N/A                              | N/A                            | N/A                    | N/A                           | N/A                        | CV    | 81.25                 | N<10                   | N<10                            | N<10              | N<10                     | N<10                  | N<10                             | N<10                           | N<10                   | N<10                          | N<10                       | 81.2  |
| Students with<br>Disabilities  | CV                    | N/A                    | N/A                             | N/A               | N/A                      | N/A                   | N/A                              | N/A                            | N/A                    | N/A                           | N/A                        | CV    | 71.88                 | N<10                   | N<10                            | N<10              | N<10                     | N<10                  | N<10                             | N<10                           | N<10                   | N<10                          | N<10                       | 71.88 |
| Students<br>without<br>Disabilities  | CV                    | N/A                    | N/A                             | N/A               | N/A                      | N/A                   | N/A                              | N/A                            | N/A                    | N/A                           | N/A                        | CV    | 79.76                 | N<10                   | N<10                            | N<10              | N<10                     | N<10                  | N<10                             | N<10                           | N<10                   | N<10                          | N<10                       | 79.76 |
| Current<br>English<br>Learners (EL)  | CV                    | N/A                    | N/A                             | N/A               | N/A                      | N/A                   | N/A                              | N/A                            | N/A                    | N/A                           | N/A                        | CV    |                       |                        |                                 |                   |                          |                       |                                  |                                |                        |                               |                            |       |
| Non-English<br>Learners<br>(includes<br>Former EL<br>Monitored 1-4<br>years) | CV                    | N/A                    | N/A                             | N/A               | N/A                      | N/A                   | N/A                              | N/A                            | N/A                    | N/A                           | N/A                        | CV    | 77.59                 | N<10                   | N<10                            | N<10              | N<10                     | N<10                  | N<10                             | N<10                           | N<10                   | N<10                          | N<10                       | 77.5  |
| Former English<br>Learner<br>(Monitored 1-4<br>years)                        | CV                    | N/A                    | N/A                             | N/A               | N/A                      | N/A                   | N/A                              | N/A                            | N/A                    | N/A                           | N/A                        | CV    |                       |                        |                                 |                   |                          |                       |                                  |                                |                        |                               |                            |       |
| Homeless   | CV                    | N/A                    | N/A                             | N/A               | N/A                      | N/A                   | N/A                              | N/A                            | N/A                    | N/A                           | N/A                        | CV    | N<10                  | N<10                   | N<10                            | N<10              | N<10                     | N<10                  | N<10                             | N<10                           | N<10                   | N<10                          | N<10                       | N<10  |
| Children in<br>Foster Care   | CV                    | N/A                    | N/A                             | N/A               | N/A                      | N/A                   | N/A                              | N/A                            | N/A                    | N/A                           | N/A                        | CV    |                       |                        |                                 |                   |                          |                       |                                  |                                |                        |                               |                            |       |
| Children with<br>Parent that is<br>Military<br>Connected                     | CV                    | N/A                    | N/A                             | N/A               | N/A                      | N/A                   | N/A                              | N/A                            | N/A                    | N/A                           | N/A                        | CV    |                       |                        |                                 |                   |                          |                       |                                  |                                |                        |                               |                            |       |
| Gifted and<br>Talented   | CV                    | N/A                    | N/A                             | N/A               | N/A                      | N/A                   | N/A                              | N/A                            | N/A                    | N/A                           | N/A                        | CV    |                       |                        |                                 |                   |                          |                       |                                  |                                |                        |                               |                            |       |
| Female<br>Students   | CV                    | N/A                    | N/A                             | N/A               | N/A                      | N/A                   | N/A                              | N/A                            | N/A                    | N/A                           | N/A                        | CV    | 77.78                 | N<10                   | N<10                            | N<10              | N<10                     | N<10                  | N<10                             | N<10                           | N<10                   | N<10                          | N<10                       | 77.7  |
| Male Students  | CV                    | N/A                    | N/A                             | N/A               | N/A                      | N/A                   | N/A                              | N/A                            | N/A                    | N/A                           | N/A                        | CV    | 77.42                 | N<10                   | N<10                            | N<10              | N<10                     | N<10                  | N<10                             | N<10                           | N<10                   | N<10                          | N<10                       | 77.42 |
| Migrant  | CV                    | N/A                    | N/A                             | N/A               | N/A                      | N/A                   | N/A                              | N/A                            | N/A                    | N/A                           | N/A                        | CV    |                       |                        |                                 |                   |                          |                       |                                  |                                |                        |                               |                            |       |
|  |                       |                        |                                 |                   |                          | 2                     | 019-2020                         |                                |                        |                               |                            |       |                       |                        |                                 |                   |                          | 2                     | 020-2021                         |                                |                        |                               |                            |       |
|  | Student<br>Engagement | Science<br>Achievement | Reading<br>At<br>Grade<br>Level | Science<br>Growth | ACT<br>Composite<br>>=19 | Final<br>GPA<br>>=2.8 | Community<br>Service<br>Learning | Computer<br>Science<br>Credits | On-<br>Time<br>Credits | ACT<br>Readiness<br>Benchmark | AP/IB/Concurrent<br>Credit | Total | Student<br>Engagement | Science<br>Achievement | Reading<br>At<br>Grade<br>Level | Science<br>Growth | ACT<br>Composite<br>>=19 | Final<br>GPA<br>>=2.8 | Community<br>Service<br>Learning | Computer<br>Science<br>Credits | On-<br>Time<br>Credits | ACT<br>Readiness<br>Benchmark | AP/IB/Concurrent<br>Credit | Tota  |
| Grade 3  | 011                   | 01/                    | 0)/                             | A1/A              | A.//A                    | A1112                 | N/A                              | N/A                            | N/A                    | NI/A                          | N/A                        | CV    | 76.95                 | 24.00                  | 24.00                           | Nedo              | Ne40                     | N40                   | Ne40                             | Nedo                           | Nedo                   | N=40                          | Nedo                       | 40.0  |
| All Students<br>African-   | CV                    | CV                     | CV                              | N/A<br>N/A        | N/A<br>N/A               | N/A<br>N/A            | N/A<br>N/A                       | N/A<br>N/A                     | N/A<br>N/A             | N/A<br>N/A                    | N/A<br>N/A                 | CV    | 76.85                 | 34.00                  | 34.69                           | N<10              | N<10                     | N<10                  | N<10                             | N<10                           | N<10                   | N<10                          | N<10                       | 49.35 |
| American   |                       |                        |                                 |                   |                          |                       |                                  |                                |                        |                               |                            |       | N -40                 | 11-40                  | 11-40                           | 11-40             | 11-40                    | Nude                  | 11-40                            | Nada                           | 11-40                  | 11-40                         | N -da                      | N -c- |
| Hispanic<br>Caucasian  | CV                    | CV                     | CV                              | N/A<br>N/A        | N/A<br>N/A               | N/A<br>N/A            | N/A<br>N/A                       | N/A<br>N/A                     | N/A<br>N/A             | N/A<br>N/A                    | N/A<br>N/A                 | CV    | N<10<br>76.47         | N<10<br>36.17          | N<10<br>36.96                   | N<10<br>N<10      | N<10<br>N<10             | N<10<br>N<10          | N<10<br>N<10                     | N<10<br>N<10                   | N<10<br>N<10           | N<10<br>N<10                  | N<10<br>N<10               | N<10  |
| √auCasidΠ  | CV                    | UV                     | CV                              | IN/A              | IN/A                     | IN/A                  | IN/A                             | IN/A                           | IN/A                   | IN/M                          | IN/A                       | UV    | 10.41                 | 30.17                  | 30.36                           | IN-10             | N-10                     | IN-TU                 | IN-10                            | IN- IU                         | IN~ IU                 | IN-IU                         | 14~10                      | DU.6  |

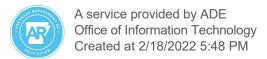




| Economically<br>Disadvantaged  | CV | CV   | CV | N/A | N/A | N/A | N/A | N/A     | N/A | N/A  | N/A   | CV  | 75.68 | 26.47 | 27.27 | N<10 | N<10 | N<10  | N<10  | N<10 | N<10  | N<10 | N<10 | 44.23 |
|--|----|------|----|-----|-----|-----|-----|---------|-----|------|-------|-----|-------|-------|-------|------|------|-------|-------|------|-------|------|------|-------|
| Non-<br>Economically<br>Disadvantaged  | CV | CV   | CV | N/A | N/A | N/A | N/A | N/A     | N/A | N/A  | N/A   | CV  | 79.41 | 50.00 | 50.00 | N<10 | N<10 | N<10  | N<10  | N<10 | N<10  | N<10 | N<10 | 60.20 |
| Students with<br>Disabilities  | CV | CV   | CV | N/A | N/A | N/A | N/A | N/A     | N/A | N/A  | N/A   | CV  | 86.67 | 20.00 | 21.43 | N<10 | N<10 | N<10  | N<10  | N<10 | N<10  | N<10 | N<10 | 43.18 |
| Students<br>without<br>Disabilities  | CV | CV   | CV | N/A | N/A | N/A | N/A | N/A     | N/A | N/A  | N/A   | CV  | 73.08 | 40.00 | 40.00 | N<10 | N<10 | N<10  | N<10  | N<10 | N<10  | N<10 | N<10 | 51.83 |
| Current<br>English<br>Learners (EL)  | CV | CV   | CV | N/A | N/A | N/A | N/A | N/A     | N/A | N/A  | N/A   | CV  |       |       |       |      |      |       |       |      |       |      |      |       |
| Non-English<br>Learners<br>(includes<br>Former EL<br>Monitored 1-4<br>years) | CV | CV   | CV | N/A | N/A | N/A | N/A | N/A     | N/A | N/A  | N/A   | CV  | 76.85 | 34.00 | 34.69 | N<10 | N<10 | N<10  | N<10  | N<10 | N<10  | N<10 | N<10 | 49.35 |
| Former English<br>Learner<br>(Monitored 1-4<br>years)                        | CV | CV   | CV | N/A | N/A | N/A | N/A | N/A     | N/A | N/A  | N/A   | CV  |       |       |       |      |      |       |       |      |       |      |      |       |
| Homeless   | CV | CV   | CV | N/A | N/A | N/A | N/A | N/A     | N/A | N/A  | N/A   | CV  | N<10  | N<10  | N<10  | N<10 | N<10 | N<10  | N<10  | N<10 | N<10  | N<10 | N<10 | N<10  |
| Children in<br>Foster Care   | CV | CV   | CV | N/A | N/A | N/A | N/A | N/A     | N/A | N/A  | N/A   | CV  | N<10  | N<10  | N<10  | N<10 | N<10 | N<10  | N<10  | N<10 | N<10  | N<10 | N<10 | N<10  |
| Children with<br>Parent that is<br>Military<br>Connected                     | CV | CV   | CV | N/A | N/A | N/A | N/A | N/A     | N/A | N/A  | N/A   | CV  | N<10  | N<10  | N<10  | N<10 | N<10 | N<10  | N<10  | N<10 | N<10  | N<10 | N<10 | N<10  |
| Gifted and<br>Talented   | CV | CV   | CV | N/A | N/A | N/A | N/A | N/A     | N/A | N/A  | N/A   | CV  | N<10  | N<10  | N<10  | N<10 | N<10 | N<10  | N<10  | N<10 | N<10  | N<10 | N<10 | N<10  |
| Female<br>Students   | CV | CV   | CV | N/A | N/A | N/A | N/A | N/A     | N/A | N/A  | N/A   | CV  | 72.50 | 36.84 | 31.58 | N<10 | N<10 | N<10  | N<10  | N<10 | N<10  | N<10 | N<10 | 47.41 |
|  |    | 01.1 |    |     |     |     |     | A I / A |     | ALIA | ALCA. | 011 | 79.41 |       |       |      |      | 11-40 | 11-40 | N<10 | 11.40 |      |      |       |
| Male Students  | CV | CV   | CV | N/A | N/A | N/A | N/A | N/A     | N/A | N/A  | N/A   | CV  | 79.41 | 32.26 | 36.67 | N<10 | N<10 | N<10  | N<10  | N<10 | N<10  | N<10 | N<10 | 50.53 |



| MODULE:  | sqss                  |                        |                                 |                   |                          |                       |                                  |                                |                        |                               |                            |       |                       |                        |                                 |                   |                          |                       |                                  |                                |                        |                               |                            |       |
|--|-----------------------|------------------------|---------------------------------|-------------------|--------------------------|-----------------------|----------------------------------|--------------------------------|------------------------|-------------------------------|----------------------------|-------|-----------------------|------------------------|---------------------------------|-------------------|--------------------------|-----------------------|----------------------------------|--------------------------------|------------------------|-------------------------------|----------------------------|-------|
|  |                       |                        |                                 |                   |                          | 2                     | 019-2020                         |                                |                        |                               |                            |       |                       |                        |                                 |                   |                          | 2                     | 020-2021                         |                                |                        |                               |                            |       |
|  | Student<br>Engagement | Science<br>Achievement | Reading<br>At<br>Grade<br>Level | Science<br>Growth | ACT<br>Composite<br>>=19 | Final<br>GPA<br>>=2.8 | Service                          | Computer<br>Science<br>Credits | On-<br>Time<br>Credits | ACT<br>Readiness<br>Benchmark | AP/IB/Concurrent<br>Credit | Total | Student<br>Engagement | Science<br>Achievement | Reading<br>At<br>Grade<br>Level | Science<br>Growth | ACT<br>Composite<br>>=19 | Final<br>GPA<br>>=2.8 | Community<br>Service<br>Learning | Computer<br>Science<br>Credits | On-<br>Time<br>Credits | ACT<br>Readiness<br>Benchmark | AP/IB/Concurrent<br>Credit | Tota  |
| Grade 4  |                       |                        |                                 |                   |                          |                       |                                  |                                |                        |                               |                            |       |                       |                        |                                 |                   |                          |                       |                                  |                                |                        |                               |                            |       |
| All Students   | CV                    | CV                     | CV                              | CV                | N/A                      | N/A                   | N/A                              | N/A                            | N/A                    | N/A                           | N/A                        | CV    | 75.81                 | 50.00                  | 53.45                           | N<10              | N<10                     | N<10                  | N<10                             | N<10                           | N<10                   | N<10                          | N<10                       | 60.1  |
| African-<br>American   | CV                    | CV                     | CV                              | CV                | N/A                      | N/A                   | N/A                              | N/A                            | N/A                    | N/A                           | N/A                        | CV    |                       |                        |                                 |                   |                          |                       |                                  |                                |                        |                               |                            |       |
| Hispanic   | CV                    | CV                     | CV                              | CV                | N/A                      | N/A                   | N/A                              | N/A                            | N/A                    | N/A                           | N/A                        | CV    | N<10                  | N<10                   | N<10                            | N<10              | N<10                     | N<10                  | N<10                             | N<10                           | N<10                   | N<10                          | N<10                       | N<1   |
| Caucasian  | CV                    | CV                     | CV                              | CV                | N/A                      | N/A                   | N/A                              | N/A                            | N/A                    | N/A                           | N/A                        | CV    | 76.27                 | 50.91                  | 54.55                           | N<10              | N<10                     | N<10                  | N<10                             | N<10                           | N<10                   | N<10                          | N<10                       | 60.9  |
| Economically<br>Disadvantaged  | CV                    | CV                     | CV                              | CV                | N/A                      | N/A                   | N/A                              | N/A                            | N/A                    | N/A                           | N/A                        | CV    | 68.75                 | 41.03                  | 41.03                           | N<10              | N<10                     | N<10                  | N<10                             | N<10                           | N<10                   | N<10                          | N<10                       | 50.4  |
| Non-<br>Economically<br>Disadvantaged  | CV                    | CV                     | CV                              | CV                | N/A                      | N/A                   | N/A                              | N/A                            | N/A                    | N/A                           | N/A                        | CV    | 88.64                 | 68.42                  | 78.95                           | N<10              | N<10                     | N<10                  | N<10                             | N<10                           | N<10                   | N<10                          | N<10                       | 79.1  |
| Students with<br>Disabilities  | CV                    | CV                     | CV                              | CV                | N/A                      | N/A                   | N/A                              | N/A                            | N/A                    | N/A                           | N/A                        | CV    | 66.67                 | 15.38                  | 23.08                           | N<10              | N<10                     | N<10                  | N<10                             | N<10                           | N<10                   | N<10                          | N<10                       | 34.2  |
| Students<br>without<br>Disabilities  | CV                    | CV                     | CV                              | CV                | N/A                      | N/A                   | N/A                              | N/A                            | N/A                    | N/A                           | N/A                        | CV    | 78.00                 | 60.00                  | 62.22                           | N<10              | N<10                     | N<10                  | N<10                             | N<10                           | N<10                   | N<10                          | N<10                       | 67.14 |
| Current<br>English<br>Learners (EL)  | CV                    | CV                     | CV                              | CV                | N/A                      | N/A                   | N/A                              | N/A                            | N/A                    | N/A                           | N/A                        | CV    |                       |                        |                                 |                   |                          |                       |                                  |                                |                        |                               |                            |       |
| Non-English<br>Learners<br>(includes<br>Former EL<br>Monitored 1-4<br>years) | CV                    | CV                     | CV                              | CV                | N/A                      | N/A                   | N/A                              | N/A                            | N/A                    | N/A                           | N/A                        | CV    | 75.81                 | 50.00                  | 53.45                           | N<10              | N<10                     | N<10                  | N<10                             | N<10                           | N<10                   | N<10                          | N<10                       | 60.1  |
| Former English<br>Learner<br>(Monitored 1-4<br>years)                        | CV                    | CV                     | CV                              | CV                | N/A                      | N/A                   | N/A                              | N/A                            | N/A                    | N/A                           | N/A                        | CV    |                       |                        |                                 |                   |                          |                       |                                  |                                |                        |                               |                            |       |
| Homeless   | CV                    | CV                     | CV                              | CV                | N/A                      | N/A                   | N/A                              | N/A                            | N/A                    | N/A                           | N/A                        | CV    | N<10                  | N<10                   | N<10                            | N<10              | N<10                     | N<10                  | N<10                             | N<10                           | N<10                   | N<10                          | N<10                       | N<10  |
| Children in<br>Foster Care   | CV                    | CV                     | CV                              | CV                | N/A                      | N/A                   | N/A                              | N/A                            | N/A                    | N/A                           | N/A                        | CV    |                       |                        |                                 |                   |                          |                       |                                  |                                |                        |                               |                            |       |
| Children with<br>Parent that is<br>Military<br>Connected                     | CV                    | CV                     | CV                              | CV                | N/A                      | N/A                   | N/A                              | N/A                            | N/A                    | N/A                           | N/A                        | CV    |                       |                        |                                 |                   |                          |                       |                                  |                                |                        |                               |                            |       |
| Gifted and<br>Talented   | CV                    | CV                     | CV                              | CV                | N/A                      | N/A                   | N/A                              | N/A                            | N/A                    | N/A                           | N/A                        | CV    | N<10                  | N<10                   | N<10                            | N<10              | N<10                     | N<10                  | N<10                             | N<10                           | N<10                   | N<10                          | N<10                       | N<10  |
| Female<br>Students   | CV                    | CV                     | CV                              | CV                | N/A                      | N/A                   | N/A                              | N/A                            | N/A                    | N/A                           | N/A                        | CV    | 74.24                 | 46.67                  | 60.00                           | N<10              | N<10                     | N<10                  | N<10                             | N<10                           | N<10                   | N<10                          | N<10                       | 60.7  |
| Male Students  | CV                    | CV                     | CV                              | CV                | N/A                      | N/A                   | N/A                              | N/A                            | N/A                    | N/A                           | N/A                        | CV    | 77.59                 | 53.57                  | 46.43                           | N<10              | N<10                     | N<10                  | N<10                             | N<10                           | N<10                   | N<10                          | N<10                       | 59.4  |
| Migrant  | CV                    | CV                     | CV                              | CV                | N/A                      | N/A                   | N/A                              | N/A                            | N/A                    | N/A                           | N/A                        | CV    |                       |                        |                                 |                   |                          |                       |                                  |                                |                        |                               |                            |       |
|  |                       |                        |                                 |                   |                          | 2                     | 019-2020                         |                                |                        |                               |                            |       |                       |                        |                                 |                   |                          | 2                     | 020-2021                         |                                |                        |                               |                            |       |
|  | Student<br>Engagement | Science<br>Achievement | Reading<br>At<br>Grade<br>Level | Science<br>Growth | ACT<br>Composite<br>>=19 | Final<br>GPA<br>>=2.8 | Community<br>Service<br>Learning | Computer<br>Science<br>Credits | On-<br>Time<br>Credits | ACT<br>Readiness<br>Benchmark | AP/IB/Concurrent<br>Credit | Total | Student<br>Engagement | Science<br>Achievement | Reading<br>At<br>Grade<br>Level | Science<br>Growth | ACT<br>Composite<br>>=19 | Final<br>GPA<br>>=2.8 | Community<br>Service<br>Learning | Computer<br>Science<br>Credits | On-<br>Time<br>Credits | ACT<br>Readiness<br>Benchmark | AP/IB/Concurrent<br>Credit | Tota  |
| Grade 5  |                       |                        |                                 |                   |                          |                       |                                  |                                |                        |                               |                            |       |                       |                        |                                 |                   |                          |                       |                                  |                                |                        |                               |                            |       |
| All Students   | CV                    | CV                     | CV                              | CV                | N/A                      | N/A                   | N/A                              | N/A                            | N/A                    | N/A                           | N/A                        | CV    | 76.71                 | 57.58                  | 56.92                           | 68.55             | N<10                     | N<10                  | N<10                             | N<10                           | N<10                   | N<10                          | N<10                       | 65.2  |
| African-<br>American   | CV                    | CV                     | CV                              | CV                | N/A                      | N/A                   | N/A                              | N/A                            | N/A                    | N/A                           | N/A                        | CV    |                       |                        |                                 |                   |                          |                       |                                  |                                |                        |                               |                            |       |
| Hispanic   | CV                    | CV                     | CV                              | CV                | N/A                      | N/A                   | N/A                              | N/A                            | N/A                    | N/A                           | N/A                        | CV    | N<10                  | N<10                   | N<10                            | N<10              | N<10                     | N<10                  | N<10                             | N<10                           | N<10                   | N<10                          | N<10                       | N<10  |
| Caucasian  | CV                    | CV                     | CV                              | CV                | N/A                      | N/A                   | N/A                              | N/A                            | N/A                    | N/A                           | N/A                        | CV    | 75.74                 | 59.02                  | 60.00                           | 68.42             | N<10                     | N<10                  | N<10                             | N<10                           | N<10                   | N<10                          | N<10                       | 66.06 |

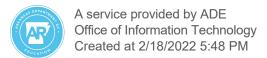




| Economically<br>Disadvantaged  | CV | CV | CV | CV | N/A | CV | 70.65 | 50.00 | 51.22 | 61.84 | N<10 | 58.68 |
|--|----|----|----|----|-----|-----|-----|-----|-----|-----|-----|----|-------|-------|-------|-------|------|------|------|------|------|------|------|-------|
| Non-<br>Economically<br>Disadvantaged  | CV | CV | CV | CV | N/A | CV | 87.04 | 70.83 | 66.67 | 79.17 | N<10 | 76.26 |
| Students with<br>Disabilities  | CV | CV | CV | CV | N/A | CV | 76.92 | 15.38 | 16.67 | 45.45 | N<10 | 38.78 |
| Students<br>without<br>Disabilities  | CV | CV | CV | CV | N/A | CV | 76.67 | 67.92 | 66.04 | 73.53 | N<10 | 71.20 |
| Current<br>English<br>Learners (EL)  | CV | CV | CV | CV | N/A | CV |       |       |       |       |      |      |      |      |      |      |      |       |
| Non-English<br>Learners<br>(includes<br>Former EL<br>Monitored 1-4<br>years) | cv | CV | CV | CV | N/A | CV | 76.71 | 57.58 | 56.92 | 68.55 | N<10 | 65.23 |
| Former English<br>Learner<br>(Monitored 1-4<br>years)                        | CV | CV | CV | CV | N/A | CV | N<10  | N<10  | N<10  | N<10  | N<10 | N<10 | N<10 | N<10 | N<10 | N<10 | N<10 | N<10  |
| Homeless   | CV | CV | CV | CV | N/A | CV | N<10  | N<10  | N<10  | N<10  | N<10 | N<10 | N<10 | N<10 | N<10 | N<10 | N<10 | N<10  |
| Children in<br>Foster Care   | CV | CV | CV | CV | N/A | CV |       |       |       |       |      |      |      |      |      |      |      |       |
| Children with<br>Parent that is<br>Military<br>Connected                     | CV | CV | CV | CV | N/A | CV | N<10  | N<10  | N<10  | N<10  | N<10 | N<10 | N<10 | N<10 | N<10 | N<10 | N<10 | N<10  |
| Gifted and<br>Talented   | CV | CV | CV | CV | N/A | CV | N<10  | N<10  | N<10  | N<10  | N<10 | N<10 | N<10 | N<10 | N<10 | N<10 | N<10 | N<10  |
| Female<br>Students   | CV | CV | CV | CV | N/A | CV | 71.79 | 57.14 | 65.71 | 63.24 | N<10 | 64.69 |
| Male Students  | CV | CV | CV | CV | N/A | CV | 82.35 | 58.06 | 46.67 | 75.00 | N<10 | 65.85 |
| Migrant  | CV | CV | CV | CV | N/A | CV | N<10  | N<10  | N<10  | N<10  | N<10 | N<10 | N<10 | N<10 | N<10 | N<10 | N<10 | N<10  |
|  |    |    |    |    |     |     |     |     |     |     |     |    |       |       |       |       |      |      |      |      |      |      |      |       |



| MODULE:  | sqss                  |                        |                                 |                   |                          |                       |                                  |                                |                        |                               |                            |       |                       |                        |                                 |                   |                          |                       |                                  |                                |                        |                               |                            |       |
|--|-----------------------|------------------------|---------------------------------|-------------------|--------------------------|-----------------------|----------------------------------|--------------------------------|------------------------|-------------------------------|----------------------------|-------|-----------------------|------------------------|---------------------------------|-------------------|--------------------------|-----------------------|----------------------------------|--------------------------------|------------------------|-------------------------------|----------------------------|-------|
|  |                       |                        |                                 |                   |                          | 2                     | 019-2020                         |                                |                        |                               |                            |       |                       |                        |                                 |                   |                          | 2                     | 020-2021                         |                                |                        |                               |                            |       |
|  | Student<br>Engagement | Science<br>Achievement | Reading<br>At<br>Grade<br>Level | Science<br>Growth | ACT<br>Composite<br>>=19 | Final<br>GPA<br>>=2.8 | Community<br>Service<br>Learning | Computer<br>Science<br>Credits | On-<br>Time<br>Credits | ACT<br>Readiness<br>Benchmark | AP/IB/Concurrent<br>Credit | Total |                       | Science<br>Achievement | Reading<br>At<br>Grade<br>Level | Science<br>Growth | ACT<br>Composite<br>>=19 | Final<br>GPA<br>>=2.8 | Community<br>Service<br>Learning | Computer<br>Science<br>Credits | On-<br>Time<br>Credits | ACT<br>Readiness<br>Benchmark | AP/IB/Concurrent<br>Credit | Tota  |
| Grade 6  |                       |                        |                                 |                   |                          |                       |                                  |                                |                        |                               |                            |       |                       |                        |                                 |                   |                          |                       |                                  |                                |                        |                               |                            |       |
| All Students   | CV                    | CV                     | CV                              | CV                | N/A                      | N/A                   | N/A                              | N/A                            | N/A                    | N/A                           | N/A                        | CV    | 76.92                 | 57.63                  | 53.45                           | 66.36             | N<10                     | N<10                  | N<10                             | N<10                           | N<10                   | N<10                          | N<10                       | 63.9  |
| African-<br>American   | CV                    | CV                     | CV                              | CV                | N/A                      | N/A                   | N/A                              | N/A                            | N/A                    | N/A                           | N/A                        | CV    |                       |                        |                                 |                   |                          |                       |                                  |                                |                        |                               |                            |       |
| Hispanic   | CV                    | CV                     | CV                              | CV                | N/A                      | N/A                   | N/A                              | N/A                            | N/A                    | N/A                           | N/A                        | CV    |                       |                        |                                 |                   |                          |                       |                                  |                                |                        |                               |                            |       |
| Caucasian  | CV                    | CV                     | CV                              | CV                | N/A                      | N/A                   | N/A                              | N/A                            | N/A                    | N/A                           | N/A                        | CV    | 76.92                 | 57.63                  | 53.45                           | 66.36             | N<10                     | N<10                  | N<10                             | N<10                           | N<10                   | N<10                          | N<10                       | 63.9  |
| Economically<br>Disadvantaged  | CV                    | CV                     | CV                              | CV                | N/A                      | N/A                   | N/A                              | N/A                            | N/A                    | N/A                           | N/A                        | CV    | 77.38                 | 47.37                  | 51.35                           | 66.67             | N<10                     | N<10                  | N<10                             | N<10                           | N<10                   | N<10                          | N<10                       | 61.1  |
| Non-<br>Economically<br>Disadvantaged  | CV                    | CV                     | CV                              | CV                | N/A                      | N/A                   | N/A                              | N/A                            | N/A                    | N/A                           | N/A                        | CV    | 76.09                 | 76.19                  | 57.14                           | 65.79             | N<10                     | N<10                  | N<10                             | N<10                           | N<10                   | N<10                          | N<10                       | 69.0  |
| Students with<br>Disabilities  | CV                    | CV                     | CV                              | CV                | N/A                      | N/A                   | N/A                              | N/A                            | N/A                    | N/A                           | N/A                        | CV    | N<10                  | N<10                   | N<10                            | N<10              | N<10                     | N<10                  | N<10                             | N<10                           | N<10                   | N<10                          | N<10                       | N<10  |
| Students<br>without<br>Disabilities  | CV                    | CV                     | CV                              | CV                | N/A                      | N/A                   | N/A                              | N/A                            | N/A                    | N/A                           | N/A                        | CV    | 79.46                 | 66.00                  | 58.00                           | 69.79             | N<10                     | N<10                  | N<10                             | N<10                           | N<10                   | N<10                          | N<10                       | 68.63 |
| Current<br>English<br>Learners (EL)  | CV                    | CV                     | CV                              | CV                | N/A                      | N/A                   | N/A                              | N/A                            | N/A                    | N/A                           | N/A                        | CV    |                       |                        |                                 |                   |                          |                       |                                  |                                |                        |                               |                            |       |
| Non-English<br>Learners<br>(includes<br>Former EL<br>Monitored 1-4<br>years) | CV                    | CV                     | CV                              | CV                | N/A                      | N/A                   | N/A                              | N/A                            | N/A                    | N/A                           | N/A                        | CV    | 76.92                 | 57.63                  | 53.45                           | 66.36             | N<10                     | N<10                  | N<10                             | N<10                           | N<10                   | N<10                          | N<10                       | 63.9  |
| Former English<br>Learner<br>(Monitored 1-4<br>years)                        | CV                    | CV                     | CV                              | CV                | N/A                      | N/A                   | N/A                              | N/A                            | N/A                    | N/A                           | N/A                        | CV    | N<10                  | N<10                   | N<10                            | N<10              | N<10                     | N<10                  | N<10                             | N<10                           | N<10                   | N<10                          | N<10                       | N<10  |
| Homeless   | CV                    | CV                     | CV                              | CV                | N/A                      | N/A                   | N/A                              | N/A                            | N/A                    | N/A                           | N/A                        | CV    | N<10                  | N<10                   | N<10                            | N<10              | N<10                     | N<10                  | N<10                             | N<10                           | N<10                   | N<10                          | N<10                       | N<10  |
| Children in<br>Foster Care   | CV                    | CV                     | CV                              | CV                | N/A                      | N/A                   | N/A                              | N/A                            | N/A                    | N/A                           | N/A                        | CV    |                       |                        |                                 |                   |                          |                       |                                  |                                |                        |                               |                            |       |
| Children with<br>Parent that is<br>Military<br>Connected                     | CV                    | CV                     | CV                              | CV                | N/A                      | N/A                   | N/A                              | N/A                            | N/A                    | N/A                           | N/A                        | CV    | N<10                  | N<10                   | N<10                            | N<10              | N<10                     | N<10                  | N<10                             | N<10                           | N<10                   | N<10                          | N<10                       | N<10  |
| Gifted and<br>Talented   | CV                    | CV                     | CV                              | CV                | N/A                      | N/A                   | N/A                              | N/A                            | N/A                    | N/A                           | N/A                        | CV    | N<10                  | N<10                   | N<10                            | N<10              | N<10                     | N<10                  | N<10                             | N<10                           | N<10                   | N<10                          | N<10                       | N<10  |
| Female<br>Students   | CV                    | CV                     | CV                              | CV                | N/A                      | N/A                   | N/A                              | N/A                            | N/A                    | N/A                           | N/A                        | CV    | 72.58                 | 57.14                  | 46.43                           | 63.46             | N<10                     | N<10                  | N<10                             | N<10                           | N<10                   | N<10                          | N<10                       | 60.1  |
| Male Students  | CV                    | CV                     | CV                              | CV                | N/A                      | N/A                   | N/A                              | N/A                            | N/A                    | N/A                           | N/A                        | CV    | 80.88                 | 58.06                  | 60.00                           | 68.97             | N<10                     | N<10                  | N<10                             | N<10                           | N<10                   | N<10                          | N<10                       | 67.3  |
| Migrant  | CV                    | CV                     | CV                              | CV                | N/A                      | N/A                   | N/A                              | N/A                            | N/A                    | N/A                           | N/A                        | CV    |                       |                        |                                 |                   |                          |                       |                                  |                                |                        |                               |                            |       |
|  |                       |                        |                                 |                   |                          | 2                     | 019-2020                         |                                |                        |                               |                            |       |                       |                        |                                 |                   |                          | 2                     | 020-2021                         |                                |                        |                               |                            |       |
|  | Student<br>Engagement | Science<br>Achievement | Reading<br>At<br>Grade<br>Level | Science<br>Growth | ACT<br>Composite<br>>=19 | Final<br>GPA<br>>=2.8 | Community<br>Service<br>Learning | Computer<br>Science<br>Credits | On-<br>Time<br>Credits | ACT<br>Readiness<br>Benchmark | AP/IB/Concurrent<br>Credit | Total | Student<br>Engagement | Science<br>Achievement | Reading<br>At<br>Grade<br>Level | Science<br>Growth | ACT<br>Composite<br>>=19 | Final<br>GPA<br>>=2.8 | Community<br>Service<br>Learning | Computer<br>Science<br>Credits | On-<br>Time<br>Credits | ACT<br>Readiness<br>Benchmark | AP/IB/Concurrent<br>Credit | Tota  |
| Grade 7  |                       |                        |                                 |                   |                          |                       |                                  |                                |                        | N/A                           | N/A                        | 0) /  | 77.00                 | 50.00                  |                                 | 40.55             | 11-40                    |                       | 11-40                            | N -40                          | 11.45                  | N -40                         | N -40                      |       |
| All Students<br>African-   | CV                    | CV                     | CV                              | CV                | N/A<br>N/A               | N/A<br>N/A            | N/A<br>N/A                       | N/A<br>N/A                     | N/A<br>N/A             | N/A<br>N/A                    | N/A<br>N/A                 | CV    | 77.38                 | 56.96                  | 54.55                           | 49.32             | N<10                     | N<10                  | N<10                             | N<10                           | N<10                   | N<10                          | N<10                       | 60.03 |
| American   |                       |                        |                                 |                   |                          |                       |                                  |                                |                        |                               |                            |       |                       |                        |                                 |                   |                          |                       |                                  |                                |                        |                               |                            |       |
| Hispanic   | CV                    | CV                     | cv                              | CV                | N/A                      | N/A                   | N/A                              | N/A                            | N/A<br>N/A             | N/A                           | N/A                        | CV    | N<10<br>77.85         | N<10<br>55.26          | N<10<br>54.05                   | N<10              | N<10                     | N<10                  | N<10                             | N<10<br>N<10                   | N<10                   | N<10<br>N<10                  | N<10<br>N<10               | N<10  |
| aucasian   | CV                    | υV                     | CV                              | CV                | N/A                      | N/A                   | N/A                              | N/A                            | IN/A                   | N/A                           | N/A                        | UV    | 11.00                 | 35.∠6                  | 54.05                           | 47.89             | N<10                     | N<10                  | N<10                             | N-10                           | N<10                   | IN- IU                        | 14~10                      | o9.   |

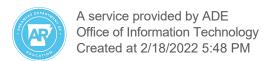




| Economically<br>Disadvantaged  | CV | CV | CV | CV | N/A | CV | 71.59 | 42.50 | 39.47 | 44.44 | N<10 | 50.32 |
|--|----|----|----|----|-----|-----|-----|-----|-----|-----|-----|----|-------|-------|-------|-------|------|------|------|------|------|------|------|-------|
| Non-<br>Economically<br>Disadvantaged  | CV | CV | CV | CV | N/A | CV | 83.75 | 71.79 | 69.23 | 53.95 | N<10 | 69.87 |
| Students with<br>Disabilities  | CV | CV | CV | CV | N/A | CV | N<10  | N<10  | N<10  | N<10  | N<10 | N<10 | N<10 | N<10 | N<10 | N<10 | N<10 | N<10  |
| Students<br>without<br>Disabilities  | CV | CV | CV | CV | N/A | CV | 80.00 | 62.86 | 60.00 | 52.21 | N<10 | 64.13 |
| Current<br>English<br>Learners (EL)  | CV | CV | CV | CV | N/A | CV |       |       |       |       |      |      |      |      |      |      |      |       |
| Non-English<br>Learners<br>(includes<br>Former EL<br>Monitored 1-4<br>years) | CV | CV | CV | CV | N/A | CV | 77.38 | 56.96 | 54.55 | 49.32 | N<10 | 60.03 |
| Former English<br>Learner<br>(Monitored 1-4<br>years)                        | CV | CV | CV | CV | N/A | CV |       |       |       |       |      |      |      |      |      |      |      |       |
| Homeless   | CV | CV | CV | CV | N/A | CV | N<10  | N<10  | N<10  | N<10  | N<10 | N<10 | N<10 | N<10 | N<10 | N<10 | N<10 | N<10  |
| Children in<br>Foster Care   | CV | CV | CV | CV | N/A | CV | N<10  | N<10  | N<10  | N<10  | N<10 | N<10 | N<10 | N<10 | N<10 | N<10 | N<10 | N<10  |
| Children with<br>Parent that is<br>Military<br>Connected                     | CV | CV | CV | CV | N/A | CV | N<10  | N<10  | N<10  | N<10  | N<10 | N<10 | N<10 | N<10 | N<10 | N<10 | N<10 | N<10  |
| Gifted and<br>Talented   | CV | CV | CV | CV | N/A | CV | N<10  | N<10  | N<10  | N<10  | N<10 | N<10 | N<10 | N<10 | N<10 | N<10 | N<10 | N<10  |
| Female<br>Students   | CV | CV | CV | CV | N/A | CV | 85.29 | 70.97 | 77.42 | 56.67 | N<10 | 73.02 |
| Male Students  | CV | CV | CV | CV | N/A | CV | 72.00 | 47.92 | 39.13 | 44.32 | N<10 | 51.33 |
| Migrant  | CV | CV | CV | CV | N/A | CV | N<10  | N<10  | N<10  | N<10  | N<10 | N<10 | N<10 | N<10 | N<10 | N<10 | N<10 | N<10  |
|  |    |    |    |    |     |     |     |     |     |     |     |    |       |       |       |       |      |      |      |      |      |      |      |       |



| MODULE:  | sqss                  |                        |                                 |                   |                          |                       |                                  |                                |                        |                               |                            |       |                       |                        |                                 |                   |                          |                       |                                  |                                |                        |                               |                            |       |
|--|-----------------------|------------------------|---------------------------------|-------------------|--------------------------|-----------------------|----------------------------------|--------------------------------|------------------------|-------------------------------|----------------------------|-------|-----------------------|------------------------|---------------------------------|-------------------|--------------------------|-----------------------|----------------------------------|--------------------------------|------------------------|-------------------------------|----------------------------|-------|
|  |                       |                        |                                 |                   |                          | 2                     | 019-2020                         |                                |                        |                               |                            |       |                       |                        |                                 |                   |                          | 2                     | 020-2021                         |                                |                        |                               |                            |       |
|  | Student<br>Engagement | Science<br>Achievement | Reading<br>At<br>Grade<br>Level | Science<br>Growth | ACT<br>Composite<br>>=19 | Final<br>GPA<br>>=2.8 | Community<br>Service<br>Learning | Computer<br>Science<br>Credits | On-<br>Time<br>Credits | ACT<br>Readiness<br>Benchmark | AP/IB/Concurrent<br>Credit | Total | Student<br>Engagement | Science<br>Achievement | Reading<br>At<br>Grade<br>Level | Science<br>Growth | ACT<br>Composite<br>>=19 | Final<br>GPA<br>>=2.8 | Community<br>Service<br>Learning | Computer<br>Science<br>Credits | On-<br>Time<br>Credits | ACT<br>Readiness<br>Benchmark | AP/IB/Concurrent<br>Credit | Tota  |
| Grade 8  |                       |                        |                                 |                   |                          |                       |                                  |                                |                        |                               |                            |       |                       |                        |                                 |                   |                          |                       |                                  |                                |                        |                               |                            |       |
| All Students   | CV                    | CV                     | CV                              | CV                | N/A                      | N/A                   | N/A                              | N/A                            | N/A                    | N/A                           | N/A                        | CV    | 78.99                 | 51.56                  | 60.32                           | 44.17             | N<10                     | N<10                  | N<10                             | N<10                           | N<10                   | N<10                          | N<10                       | 59.38 |
| African-<br>American   | CV                    | CV                     | CV                              | CV                | N/A                      | N/A                   | N/A                              | N/A                            | N/A                    | N/A                           | N/A                        | CV    |                       |                        |                                 |                   |                          |                       |                                  |                                |                        |                               |                            |       |
| Hispanic   | CV                    | CV                     | CV                              | CV                | N/A                      | N/A                   | N/A                              | N/A                            | N/A                    | N/A                           | N/A                        | CV    | N<10                  | N<10                   | N<10                            | N<10              | N<10                     | N<10                  | N<10                             | N<10                           | N<10                   | N<10                          | N<10                       | N<10  |
| Caucasian  | CV                    | CV                     | CV                              | CV                | N/A                      | N/A                   | N/A                              | N/A                            | N/A                    | N/A                           | N/A                        | CV    | 80.83                 | 48.21                  | 56.36                           | 43.27             | N<10                     | N<10                  | N<10                             | N<10                           | N<10                   | N<10                          | N<10                       | 57.8  |
| Economically<br>Disadvantaged  | CV                    | CV                     | CV                              | CV                | N/A                      | N/A                   | N/A                              | N/A                            | N/A                    | N/A                           | N/A                        | CV    | 73.08                 | 45.95                  | 54.05                           | 42.86             | N<10                     | N<10                  | N<10                             | N<10                           | N<10                   | N<10                          | N<10                       | 54.3  |
| Non-<br>Economically<br>Disadvantaged  | CV                    | CV                     | CV                              | CV                | N/A                      | N/A                   | N/A                              | N/A                            | N/A                    | N/A                           | N/A                        | CV    | 86.67                 | 59.26                  | 69.23                           | 46.00             | N<10                     | N<10                  | N<10                             | N<10                           | N<10                   | N<10                          | N<10                       | 66.20 |
| Students with<br>Disabilities  | CV                    | CV                     | CV                              | CV                | N/A                      | N/A                   | N/A                              | N/A                            | N/A                    | N/A                           | N/A                        | CV    | N<10                  | 10.00                  | N<10                            | N<10              | N<10                     | N<10                  | N<10                             | N<10                           | N<10                   | N<10                          | N<10                       | 38.89 |
| Students<br>without<br>Disabilities  | CV                    | CV                     | CV                              | CV                | N/A                      | N/A                   | N/A                              | N/A                            | N/A                    | N/A                           | N/A                        | CV    | 78.33                 | 59.26                  | 68.52                           | 42.31             | N<10                     | N<10                  | N<10                             | N<10                           | N<10                   | N<10                          | N<10                       | 62.73 |
| Current<br>English<br>Learners (EL)  | CV                    | CV                     | CV                              | CV                | N/A                      | N/A                   | N/A                              | N/A                            | N/A                    | N/A                           | N/A                        | CV    |                       |                        |                                 |                   |                          |                       |                                  |                                |                        |                               |                            |       |
| Non-English<br>Learners<br>(includes<br>Former EL<br>Monitored 1-4<br>years) | CV                    | CV                     | CV                              | CV                | N/A                      | N/A                   | N/A                              | N/A                            | N/A                    | N/A                           | N/A                        | CV    | 78.99                 | 51.56                  | 60.32                           | 44.17             | N<10                     | N<10                  | N<10                             | N<10                           | N<10                   | N<10                          | N<10                       | 59.38 |
| Former English<br>Learner<br>(Monitored 1-4<br>years)                        | CV                    | CV                     | CV                              | CV                | N/A                      | N/A                   | N/A                              | N/A                            | N/A                    | N/A                           | N/A                        | CV    |                       |                        |                                 |                   |                          |                       |                                  |                                |                        |                               |                            |       |
| Homeless   | CV                    | CV                     | CV                              | CV                | N/A                      | N/A                   | N/A                              | N/A                            | N/A                    | N/A                           | N/A                        | CV    | N<10                  | N<10                   | N<10                            | N<10              | N<10                     | N<10                  | N<10                             | N<10                           | N<10                   | N<10                          | N<10                       | N<10  |
| Children in<br>Foster Care   | CV                    | CV                     | CV                              | CV                | N/A                      | N/A                   | N/A                              | N/A                            | N/A                    | N/A                           | N/A                        | CV    | N<10                  | N<10                   | N<10                            | N<10              | N<10                     | N<10                  | N<10                             | N<10                           | N<10                   | N<10                          | N<10                       | N<10  |
| Children with<br>Parent that is<br>Military<br>Connected                     | CV                    | CV                     | CV                              | CV                | N/A                      | N/A                   | N/A                              | N/A                            | N/A                    | N/A                           | N/A                        | CV    | N<10                  | N<10                   | N<10                            | N<10              | N<10                     | N<10                  | N<10                             | N<10                           | N<10                   | N<10                          | N<10                       | N<10  |
| Gifted and<br>Talented   | CV                    | CV                     | CV                              | CV                | N/A                      | N/A                   | N/A                              | N/A                            | N/A                    | N/A                           | N/A                        | CV    | N<10                  | N<10                   | N<10                            | N<10              | N<10                     | N<10                  | N<10                             | N<10                           | N<10                   | N<10                          | N<10                       | N<10  |
| Female<br>Students   | CV                    | CV                     | CV                              | CV                | N/A                      | N/A                   | N/A                              | N/A                            | N/A                    | N/A                           | N/A                        | CV    | 79.73                 | 36.36                  | 57.58                           | 33.33             | N<10                     | N<10                  | N<10                             | N<10                           | N<10                   | N<10                          | N<10                       | 53.0  |
| Male Students  | CV                    | CV                     | CV                              | CV                | N/A                      | N/A                   | N/A                              | N/A                            | N/A                    | N/A                           | N/A                        | CV    | 78.13                 | 67.74                  | 63.33                           | 55.00             | N<10                     | N<10                  | N<10                             | N<10                           | N<10                   | N<10                          | N<10                       | 66.26 |
| Migrant  | CV                    | CV                     | CV                              | CV                | N/A                      | N/A                   | N/A                              | N/A                            | N/A                    | N/A                           | N/A                        | CV    |                       |                        |                                 |                   |                          |                       |                                  |                                |                        |                               |                            |       |
|  |                       |                        |                                 |                   |                          | 2                     | 019-2020                         |                                |                        |                               |                            |       |                       |                        |                                 |                   |                          | 2                     | 020-2021                         |                                |                        |                               |                            |       |
|  | Student<br>Engagement | Science<br>Achievement | Reading<br>At<br>Grade<br>Level | Science<br>Growth | ACT<br>Composite<br>>=19 | Final<br>GPA<br>>=2.8 | Community<br>Service<br>Learning | Computer<br>Science<br>Credits | On-<br>Time<br>Credits | ACT<br>Readiness<br>Benchmark | AP/IB/Concurrent<br>Credit | Total | Student<br>Engagement | Science<br>Achievement | Reading<br>At<br>Grade<br>Level | Science<br>Growth | ACT<br>Composite<br>>=19 | Final<br>GPA<br>>=2.8 | Community<br>Service<br>Learning | Computer<br>Science<br>Credits | On-<br>Time<br>Credits | ACT<br>Readiness<br>Benchmark | AP/IB/Concurrent<br>Credit | Tota  |
| Grade 9  |                       |                        |                                 |                   |                          |                       |                                  |                                |                        |                               |                            |       |                       |                        |                                 |                   |                          |                       |                                  |                                |                        |                               |                            |       |
| All Students   | CV                    | CV                     | CV                              | CV                | N/A                      | N/A                   | N/A                              | N/A                            | 96.72                  | N/A                           | N/A                        | CV    | 73.65                 | 46.15                  | 50.77                           | 43.75             | N<10                     | N<10                  | N<10                             | N<10                           | 89.06                  | N<10                          | N<10                       | 60.99 |
| African-<br>American   | CV                    | CV                     | CV                              | CV                | N/A                      | N/A                   | N/A                              | N/A                            |                        | N/A                           | N/A                        | CV    |                       |                        |                                 |                   |                          |                       |                                  |                                |                        |                               |                            |       |
| Hispanic   | CV                    | CV                     | CV                              | CV                | N/A                      | N/A                   | N/A                              | N/A                            | N<10                   | N/A                           | N/A                        | CV    | N<10                  | N<10                   | N<10                            | N<10              | N<10                     | N<10                  | N<10                             | N<10                           | N<10                   | N<10                          | N<10                       | N<10  |
| Caucasian  | CV                    | CV                     | CV                              | CV                | N/A                      | N/A                   | N/A                              | N/A                            | 96.36                  | N/A                           | N/A                        | CV    | 74.22                 | 45.76                  | 50.85                           | 44.83             | N<10                     | N<10                  | N<10                             | N<10                           | 87.93                  | N<10                          | N<10                       | 60.91 |

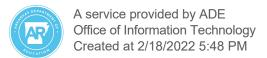




| Economically<br>Disadvantaged  | CV | CV | CV | CV | N/A | N/A | N/A | N/A | 94.44  | N/A | N/A | CV | 63.51 | 32.26 | 32.26 | 40.00 | N<10 | N<10 | N<10 | N<10 | 84.38 | N<10 | N<10 | 51.24 |
|--|----|----|----|----|-----|-----|-----|-----|--------|-----|-----|----|-------|-------|-------|-------|------|------|------|------|-------|------|------|-------|
| Non-<br>Economically<br>Disadvantaged  | CV | CV | CV | CV | N/A | N/A | N/A | N/A | 100.00 | N/A | N/A | CV | 83.78 | 58.82 | 67.65 | 47.06 | N<10 | N<10 | N<10 | N<10 | 93.75 | N<10 | N<10 | 70.18 |
| Students with<br>Disabilities  | CV | CV | CV | CV | N/A | N/A | N/A | N/A | N<10   | N/A | N/A | CV | N<10  | N<10  | N<10  | N<10  | N<10 | N<10 | N<10 | N<10 | N<10  | N<10 | N<10 | N<10  |
| Students<br>without<br>Disabilities  | CV | CV | CV | CV | N/A | N/A | N/A | N/A | 96.55  | N/A | N/A | CV | 72.79 | 50.85 | 55.93 | 42.24 | N<10 | N<10 | N<10 | N<10 | 87.93 | N<10 | N<10 | 62.25 |
| Current<br>English<br>Learners (EL)  | CV | CV | CV | CV | N/A | N/A | N/A | N/A | N<10   | N/A | N/A | CV |       |       |       |       |      |      |      |      |       |      |      |       |
| Non-English<br>Learners<br>(includes<br>Former EL<br>Monitored 1-4<br>years) | cv | cv | CV | CV | N/A | N/A | N/A | N/A | 96.61  | N/A | N/A | CV | 73.65 | 46.15 | 50.77 | 43.75 | N<10 | N<10 | N<10 | N<10 | 89.06 | N<10 | N<10 | 60.99 |
| Former English<br>Learner<br>(Monitored 1-4<br>years)                        | CV | CV | CV | CV | N/A | N/A | N/A | N/A |        | N/A | N/A | CV |       |       |       |       |      |      |      |      |       |      |      |       |
| Homeless   | CV | CV | CV | CV | N/A | N/A | N/A | N/A | N<10   | N/A | N/A | CV | N<10  | N<10  | N<10  | N<10  | N<10 | N<10 | N<10 | N<10 | N<10  | N<10 | N<10 | N<10  |
| Children in<br>Foster Care   | CV | CV | CV | CV | N/A | N/A | N/A | N/A | N<10   | N/A | N/A | CV | N<10  | N<10  | N<10  | N<10  | N<10 | N<10 | N<10 | N<10 | N<10  | N<10 | N<10 | N<10  |
| Children with<br>Parent that is<br>Military<br>Connected                     | CV | CV | CV | CV | N/A | N/A | N/A | N/A |        | N/A | N/A | CV | N<10  | N<10  | N<10  | N<10  | N<10 | N<10 | N<10 | N<10 | N<10  | N<10 | N<10 | N<10  |
| Gifted and<br>Talented   | CV | CV | CV | CV | N/A | N/A | N/A | N/A | N<10   | N/A | N/A | CV | N<10  | N<10  | N<10  | N<10  | N<10 | N<10 | N<10 | N<10 | N<10  | N<10 | N<10 | N<10  |
| Female<br>Students   | CV | CV | CV | CV | N/A | N/A | N/A | N/A | 100.00 | N/A | N/A | CV | 72.22 | 63.33 | 70.00 | 46.67 | N<10 | N<10 | N<10 | N<10 | 93.55 | N<10 | N<10 | 69.43 |
| Male Students  | CV | CV | CV | CV | N/A | N/A | N/A | N/A | 94.44  | N/A | N/A | CV | 75.00 | 31.43 | 34.29 | 41.18 | N<10 | N<10 | N<10 | N<10 | 84.85 | N<10 | N<10 | 53.43 |
| Migrant  | CV | CV | CV | CV | N/A | N/A | N/A | N/A |        | N/A | N/A | CV |       |       |       |       |      |      |      |      |       |      |      |       |
|  |    |    |    |    |     |     |     |     |        |     |     |    |       |       |       |       |      |      |      |      |       |      |      |       |

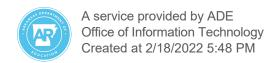


| MODULE:  | sqss                  |                        |                                 |                   |                          |                       |                                  |                                |                        |                               |                            |       |                       |                        |                                 |                   |                          |                       |                                  |                                |                        |                               |                            |       |
|--|-----------------------|------------------------|---------------------------------|-------------------|--------------------------|-----------------------|----------------------------------|--------------------------------|------------------------|-------------------------------|----------------------------|-------|-----------------------|------------------------|---------------------------------|-------------------|--------------------------|-----------------------|----------------------------------|--------------------------------|------------------------|-------------------------------|----------------------------|-------|
|  |                       |                        |                                 |                   |                          | 2                     | 019-2020                         |                                |                        |                               |                            |       |                       |                        |                                 |                   |                          | 2                     | 020-2021                         |                                |                        |                               |                            |       |
|  | Student<br>Engagement | Science<br>Achievement | Reading<br>At<br>Grade<br>Level | Science<br>Growth | ACT<br>Composite<br>>=19 | Final<br>GPA<br>>=2.8 | Community<br>Service<br>Learning | Computer<br>Science<br>Credits | On-<br>Time<br>Credits | ACT<br>Readiness<br>Benchmark | AP/IB/Concurrent<br>Credit | Total | Student<br>Engagement | Science<br>Achievement | Reading<br>At<br>Grade<br>Level | Science<br>Growth | ACT<br>Composite<br>>=19 | Final<br>GPA<br>>=2.8 | Community<br>Service<br>Learning | Computer<br>Science<br>Credits | On-<br>Time<br>Credits | ACT<br>Readiness<br>Benchmark | AP/IB/Concurrent<br>Credit | Tota  |
| Grade 10   |                       |                        |                                 |                   |                          |                       |                                  |                                |                        |                               |                            |       |                       |                        |                                 |                   |                          |                       |                                  |                                |                        |                               |                            |       |
| All Students   | CV                    | CV                     | CV                              | CV                | N/A                      | N/A                   | N/A                              | N/A                            | 100.00                 | N/A                           | N/A                        | CV    | 58.46                 | 32.20                  | 37.93                           | 41.96             | N<10                     | N<10                  | N<10                             | N<10                           | 100.00                 | N<10                          | N<10                       | 54.53 |
| African-<br>American   | CV                    | CV                     | CV                              | CV                | N/A                      | N/A                   | N/A                              | N/A                            |                        | N/A                           | N/A                        | CV    |                       |                        |                                 |                   |                          |                       |                                  |                                |                        |                               |                            |       |
| Hispanic   | CV                    | CV                     | CV                              | CV                | N/A                      | N/A                   | N/A                              | N/A                            | N<10                   | N/A                           | N/A                        | CV    | N<10                  | N<10                   | N<10                            | N<10              | N<10                     | N<10                  | N<10                             | N<10                           | N<10                   | N<10                          | N<10                       | N<10  |
| Caucasian  | CV                    | CV                     | CV                              | CV                | N/A                      | N/A                   | N/A                              | N/A                            | 100.00                 | N/A                           | N/A                        | CV    | 57.63                 | 35.85                  | 40.38                           | 42.00             | N<10                     | N<10                  | N<10                             | N<10                           | 100.00                 | N<10                          | N<10                       | 55.60 |
| Economically<br>Disadvantaged  | CV                    | CV                     | CV                              | CV                | N/A                      | N/A                   | N/A                              | N/A                            | 100.00                 | N/A                           | N/A                        | CV    | 54.55                 | 18.75                  | 25.81                           | 35.00             | N<10                     | N<10                  | N<10                             | N<10                           | 100.00                 | N<10                          | N<10                       | 47.15 |
| Non-<br>Economically<br>Disadvantaged  | CV                    | CV                     | CV                              | CV                | N/A                      | N/A                   | N/A                              | N/A                            | 100.00                 | N/A                           | N/A                        | CV    | 62.50                 | 48.15                  | 51.85                           | 50.00             | N<10                     | N<10                  | N<10                             | N<10                           | 100.00                 | N<10                          | N<10                       | 62.86 |
| Students with<br>Disabilities  | CV                    | CV                     | CV                              | CV                | N/A                      | N/A                   | N/A                              | N/A                            | N<10                   | N/A                           | N/A                        | CV    | N<10                  | N<10                   | N<10                            | N<10              | N<10                     | N<10                  | N<10                             | N<10                           | N<10                   | N<10                          | N<10                       | N<10  |
| Students<br>without<br>Disabilities  | CV                    | CV                     | CV                              | CV                | N/A                      | N/A                   | N/A                              | N/A                            | 100.00                 | N/A                           | N/A                        | CV    | 56.67                 | 35.19                  | 40.74                           | 42.31             | N<10                     | N<10                  | N<10                             | N<10                           | 100.00                 | N<10                          | N<10                       | 55.27 |
| Current<br>English<br>Learners (EL)  | CV                    | CV                     | CV                              | CV                | N/A                      | N/A                   | N/A                              | N/A                            | N<10                   | N/A                           | N/A                        | CV    | N<10                  | N<10                   | N<10                            | N<10              | N<10                     | N<10                  | N<10                             | N<10                           | N<10                   | N<10                          | N<10                       | N<10  |
| Non-English<br>Learners<br>(includes<br>Former EL<br>Monitored 1-4<br>years) | CV                    | CV                     | CV                              | CV                | N/A                      | N/A                   | N/A                              | N/A                            | 100.00                 | N/A                           | N/A                        | CV    | 57.14                 | 32.76                  | 38.60                           | 41.82             | N<10                     | N<10                  | N<10                             | N<10                           | 100.00                 | N<10                          | N<10                       | 54.30 |
| Former English<br>Learner<br>(Monitored 1-4<br>years)                        | CV                    | CV                     | CV                              | CV                | N/A                      | N/A                   | N/A                              | N/A                            |                        | N/A                           | N/A                        | CV    | N<10                  | N<10                   | N<10                            | N<10              | N<10                     | N<10                  | N<10                             | N<10                           | N<10                   | N<10                          | N<10                       | N<10  |
| Homeless   | CV                    | CV                     | CV                              | CV                | N/A                      | N/A                   | N/A                              | N/A                            | N<10                   | N/A                           | N/A                        | CV    | N<10                  | N<10                   | N<10                            | N<10              | N<10                     | N<10                  | N<10                             | N<10                           | N<10                   | N<10                          | N<10                       | N<10  |
| Children in<br>Foster Care   | CV                    | CV                     | CV                              | CV                | N/A                      | N/A                   | N/A                              | N/A                            |                        | N/A                           | N/A                        | CV    | N<10                  | N<10                   | N<10                            | N<10              | N<10                     | N<10                  | N<10                             | N<10                           | N<10                   | N<10                          | N<10                       | N<10  |
| Children with<br>Parent that is<br>Military<br>Connected                     | CV                    | CV                     | CV                              | CV                | N/A                      | N/A                   | N/A                              | N/A                            |                        | N/A                           | N/A                        | CV    |                       |                        |                                 |                   |                          |                       |                                  |                                |                        |                               |                            |       |
| Gifted and<br>Talented   | CV                    | CV                     | CV                              | CV                | N/A                      | N/A                   | N/A                              | N/A                            | N<10                   | N/A                           | N/A                        | CV    | N<10                  | N<10                   | N<10                            | N<10              | N<10                     | N<10                  | N<10                             | N<10                           | N<10                   | N<10                          | N<10                       | N<10  |
| Female<br>Students   | CV                    | CV                     | CV                              | CV                | N/A                      | N/A                   | N/A                              | N/A                            | 100.00                 | N/A                           | N/A                        | CV    | 62.96                 | 36.36                  | 38.10                           | 45.00             | N<10                     | N<10                  | N<10                             | N<10                           | 100.00                 | N<10                          | N<10                       | 57.52 |
| Male Students  | CV                    | CV                     | CV                              | CV                | N/A                      | N/A                   | N/A                              | N/A                            | 100.00                 | N/A                           | N/A                        | CV    | 55.26                 | 29.73                  | 37.84                           | 40.28             | N<10                     | N<10                  | N<10                             | N<10                           | 100.00                 | N<10                          | N<10                       | 52.70 |
| Migrant  | CV                    | CV                     | CV                              | CV                | N/A                      | N/A                   | N/A                              | N/A                            |                        | N/A                           | N/A                        | CV    |                       |                        |                                 |                   |                          |                       |                                  |                                |                        |                               |                            |       |
|  |                       |                        |                                 |                   |                          | 2                     | 019-2020                         |                                |                        |                               |                            |       |                       |                        |                                 |                   |                          | 2                     | 020-2021                         |                                |                        |                               |                            |       |
|  | Student<br>Engagement | Science<br>Achievement | Reading<br>At<br>Grade<br>Level | Science<br>Growth | ACT<br>Composite<br>>=19 | Final<br>GPA<br>>=2.8 | Community<br>Service<br>Learning | Computer<br>Science<br>Credits | On-<br>Time<br>Credits | ACT<br>Readiness<br>Benchmark | AP/IB/Concurrent<br>Credit | Total | Student<br>Engagement | Science<br>Achievement | Reading<br>At<br>Grade<br>Level | Science<br>Growth | ACT<br>Composite<br>>=19 | Final<br>GPA<br>>=2.8 | Community<br>Service<br>Learning | Computer<br>Science<br>Credits | On-<br>Time<br>Credits | ACT<br>Readiness<br>Benchmark | AP/IB/Concurrent<br>Credit | Total |
| Grade 11   |                       |                        |                                 |                   |                          |                       |                                  |                                |                        |                               |                            |       |                       |                        |                                 |                   |                          |                       |                                  |                                |                        |                               |                            |       |
| All Students African-  | CV                    | N/A<br>N/A             | N/A<br>N/A                      | N/A<br>N/A        | N/A<br>N/A               | N/A<br>N/A            | N/A<br>N/A                       | N/A<br>N/A                     | 95.24<br>N<10          | N/A<br>N/A                    | N/A<br>N/A                 | CV    | 71.05                 | N<10                   | N<10                            | N<10              | N<10                     | N<10                  | N<10                             | N<10                           | 98.18                  | N<10                          | N<10                       | 84.38 |
| American   |                       |                        |                                 |                   |                          |                       |                                  |                                |                        |                               |                            |       |                       |                        |                                 |                   |                          |                       |                                  |                                |                        |                               |                            |       |
| Hispanic   | CV                    | N/A                    | N/A                             | N/A               | N/A                      | N/A                   | N/A                              | N/A                            | N<10                   | N/A                           | N/A                        | CV    | N<10                  | N<10                   | N<10                            | N<10              | N<10                     | N<10                  | N<10                             | N<10                           | N<10                   | N<10                          | N<10                       | N<10  |
| Caucasian  | CV                    | N/A                    | N/A                             | N/A               | N/A                      | N/A                   | N/A                              | N/A                            | 94.92                  | N/A                           | N/A                        | CV    | 71.30                 | N<10                   | N<10                            | N<10              | N<10                     | N<10                  | N<10                             | N<10                           | 98.08                  | N<10                          | N<10                       | 84.43 |






| Economically<br>Disadvantaged  | CV | N/A | 91.18  | N/A | N/A | CV | 63.33 | N<10 | 96.55  | N<10 | N<10 | 79.66 |
|--|----|-----|-----|-----|-----|-----|-----|-----|--------|-----|-----|----|-------|------|------|------|------|------|------|------|--------|------|------|-------|
| Non-<br>Economically<br>Disadvantaged  | CV | N/A | 100.00 | N/A | N/A | CV | 79.63 | N<10 | 100.00 | N<10 | N<10 | 89.62 |
| Students with<br>Disabilities  | CV | N/A | N<10   | N/A | N/A | CV | N<10  | N<10 | N<10 | N<10 | N<10 | N<10 | N<10 | N<10 | N<10   | N<10 | N<10 | N<10  |
| Students<br>without<br>Disabilities  | CV | N/A | 96.36  | N/A | N/A | CV | 68.63 | N<10 | 97.96  | N<10 | N<10 | 83.00 |
| Current<br>English<br>Learners (EL)  | CV | N/A |        | N/A | N/A | CV | N<10  | N<10 | N<10 | N<10 | N<10 | N<10 | N<10 | N<10 | N<10   | N<10 | N<10 | N<10  |
| Non-English<br>Learners<br>(includes<br>Former EL<br>Monitored 1-4<br>years) | cv | N/A | 95.24  | N/A | N/A | CV | 70.54 | N<10 | 98.15  | N<10 | N<10 | 84.09 |
| Former English<br>Learner<br>(Monitored 1-4<br>years)                        | CV | N/A |        | N/A | N/A | CV |       |      |      |      |      |      |      |      |        |      |      |       |
| Homeless   | CV | N/A | N<10   | N/A | N/A | CV | N<10  | N<10 | N<10 | N<10 | N<10 | N<10 | N<10 | N<10 | N<10   | N<10 | N<10 | N<10  |
| Children in<br>Foster Care   | CV | N/A |        | N/A | N/A | CV |       |      |      |      |      |      |      |      |        |      |      |       |
| Children with<br>Parent that is<br>Military<br>Connected                     | CV | N/A |        | N/A | N/A | CV |       |      |      |      |      |      |      |      |        |      |      |       |
| Gifted and<br>Talented   | CV | N/A | N<10   | N/A | N/A | CV | N<10  | N<10 | N<10 | N<10 | N<10 | N<10 | N<10 | N<10 | N<10   | N<10 | N<10 | N<10  |
| Female<br>Students   | CV | N/A | 96.15  | N/A | N/A | CV | 68.97 | N<10 | 100.00 | N<10 | N<10 | 83.93 |
| Male Students  | CV | N/A | 94.59  | N/A | N/A | CV | 73.21 | N<10 | 96.43  | N<10 | N<10 | 84.82 |
| Migrant  | CV | N/A |        | N/A | N/A | CV |       |      |      |      |      |      |      |      |        |      |      |       |
|  |    |     |     |     |     |     |     |     |        |     |     |    |       |      |      |      |      |      |      |      |        |      |      |       |





| MODULE:  | sqss                  |                        |                                 |                   |                          |                       |                                  |                                |                        |                               |                            |       |                       |                        |                                 |                   |                          |                       |                                  |                                |                        |                               |                            |               |
|--|-----------------------|------------------------|---------------------------------|-------------------|--------------------------|-----------------------|----------------------------------|--------------------------------|------------------------|-------------------------------|----------------------------|-------|-----------------------|------------------------|---------------------------------|-------------------|--------------------------|-----------------------|----------------------------------|--------------------------------|------------------------|-------------------------------|----------------------------|---------------|
|  |                       |                        |                                 |                   |                          | 2                     | 019-2020                         |                                |                        |                               |                            |       |                       |                        |                                 |                   |                          | 20                    | 020-2021                         |                                |                        |                               |                            |               |
|  | Student<br>Engagement | Science<br>Achievement | Reading<br>At<br>Grade<br>Level | Science<br>Growth | ACT<br>Composite<br>>=19 | Final<br>GPA<br>>=2.8 | Community<br>Service<br>Learning | Computer<br>Science<br>Credits | On-<br>Time<br>Credits | ACT<br>Readiness<br>Benchmark | AP/IB/Concurrent<br>Credit | Total | Student<br>Engagement | Science<br>Achievement | Reading<br>At<br>Grade<br>Level | Science<br>Growth | ACT<br>Composite<br>>=19 | Final<br>GPA<br>>=2.8 | Community<br>Service<br>Learning | Computer<br>Science<br>Credits | On-<br>Time<br>Credits | ACT<br>Readiness<br>Benchmark | AP/IB/Concurrent<br>Credit | Tota          |
| Grade 12   |                       |                        |                                 |                   |                          |                       |                                  |                                |                        |                               |                            |       |                       |                        |                                 |                   |                          |                       |                                  |                                |                        |                               |                            |               |
| All Students   | CV                    | N/A                    | N/A                             | N/A               | 56.25                    | 75.00                 |                                  | 6.25                           | N/A                    | 47.92                         | 70.83                      | CV    | N<10                  | N<10                   | N<10                            | N<10              | 48.44                    | 70.31                 | 0.00                             | 4.69                           | N<10                   | 38.28                         | 62.50                      | 37.37         |
| African-<br>American   | CV                    | N/A                    | N/A                             | N/A               | N<10                     | N<10                  | N<10                             | N<10                           | N/A                    | N<10                          | N<10                       | CV    | N<10                  | N<10                   | N<10                            | N<10              | N<10                     | N<10                  | N<10                             | N<10                           | N<10                   | N<10                          | N<10                       | N<10          |
| Hispanic   | CV                    | N/A                    | N/A                             | N/A               | N<10                     | N<10                  |                                  | N<10                           | N/A                    | N<10                          | N<10                       | CV    | N<10                  | N<10                   | N<10                            | N<10              | N<10                     | N<10                  | N<10                             | N<10                           | N<10                   | N<10                          | N<10                       | N<10          |
| Caucasian  | CV                    | N/A                    | N/A                             | N/A               | 55.56                    | 75.56                 |                                  | 4.44                           | N/A                    | 47.78                         | 73.33                      | CV    | N<10                  | N<10                   | N<10                            | N<10              | 49.15                    | 71.19                 | 0.00                             | 5.08                           | N<10                   | 37.29                         | 64.41                      | 37.85         |
| Economically<br>Disadvantaged  | CV                    | N/A                    | N/A                             | N/A               | 43.48                    | 60.87                 | 0.00                             | 13.04                          | N/A                    | 34.78                         | 60.87                      | CV    | N<10                  | N<10                   | N<10                            | N<10              | 38.89                    | 63.89                 | 0.00                             | 8.33                           | N<10                   | 22.22                         | 52.78                      | 31.02         |
| Non-<br>Economically<br>Disadvantaged  | CV                    | N/A                    | N/A                             | N/A               | 68.00                    | 88.00                 | 0.00                             | 0.00                           | N/A                    | 60.00                         | 80.00                      | CV    | N<10                  | N<10                   | N<10                            | N<10              | 60.71                    | 78.57                 | 0.00                             | 0.00                           | N<10                   | 58.93                         | 75.00                      | 45.54         |
| Students with<br>Disabilities  | CV                    | N/A                    | N/A                             | N/A               | N<10                     | N<10                  | N<10                             | N<10                           | N/A                    | N<10                          | N<10                       | CV    | N<10                  | N<10                   | N<10                            | N<10              | N<10                     | N<10                  | N<10                             | N<10                           | N<10                   | N<10                          | N<10                       | N<10          |
| Students<br>without<br>Disabilities  | CV                    | N/A                    | N/A                             | N/A               | 64.29                    | 83.33                 | 0.00                             | 7.14                           | N/A                    | 54.76                         | 78.57                      | CV    | N<10                  | N<10                   | N<10                            | N<10              | 52.63                    | 73.68                 | 0.00                             | 5.26                           | N<10                   | 42.11                         | 66.67                      | 40.06         |
| Current<br>English<br>Learners (EL)  | CV                    | N/A                    | N/A                             | N/A               |                          |                       |                                  |                                | N/A                    |                               |                            | CV    |                       |                        |                                 |                   |                          |                       |                                  |                                |                        |                               |                            |               |
| Non-English<br>Learners<br>(includes<br>Former EL<br>Monitored 1-4<br>years) | CV                    | N/A                    | N/A                             | N/A               | 56.25                    | 75.00                 | 0.00                             | 6.25                           | N/A                    | 47.92                         | 70.83                      | CV    | N<10                  | N<10                   | N<10                            | N<10              | 48.44                    | 70.31                 | 0.00                             | 4.69                           | N<10                   | 38.28                         | 62.50                      | 37.37         |
| Former English<br>Learner<br>(Monitored 1-4<br>years)                        | CV                    | N/A                    | N/A                             | N/A               |                          |                       |                                  |                                | N/A                    |                               |                            | CV    |                       |                        |                                 |                   |                          |                       |                                  |                                |                        |                               |                            |               |
| Homeless   | CV                    | N/A                    | N/A                             | N/A               | N<10                     | N<10                  | N<10                             | N<10                           | N/A                    | N<10                          | N<10                       | CV    | N<10                  | N<10                   | N<10                            | N<10              | N<10                     | N<10                  | N<10                             | N<10                           | N<10                   | N<10                          | N<10                       | N<10          |
| Children in<br>Foster Care   | CV                    | N/A                    | N/A                             | N/A               |                          |                       |                                  |                                | N/A                    |                               |                            | CV    | N<10                  | N<10                   | N<10                            | N<10              | N<10                     | N<10                  | N<10                             | N<10                           | N<10                   | N<10                          | N<10                       | N<10          |
| Children with<br>Parent that is<br>Military<br>Connected                     | CV                    | N/A                    | N/A                             | N/A               |                          |                       |                                  |                                | N/A                    |                               |                            | CV    |                       |                        |                                 |                   |                          |                       |                                  |                                |                        |                               |                            |               |
| Gifted and<br>Talented   | CV                    | N/A                    | N/A                             | N/A               | N<10                     | N<10                  | N<10                             | N<10                           | N/A                    | N<10                          | N<10                       | CV    | N<10                  | N<10                   | N<10                            | N<10              | N<10                     | N<10                  | N<10                             | N<10                           | N<10                   | N<10                          | N<10                       | N<10          |
| Female<br>Students   | CV                    | N/A                    | N/A                             | N/A               | 70.59                    | 82.35                 | 0.00                             | 5.88                           | N/A                    | 64.71                         | 76.47                      | CV    | N<10                  | N<10                   | N<10                            | N<10              | 60.71                    | 89.29                 | 0.00                             | 7.14                           | N<10                   | 37.50                         | 60.71                      | 42.56         |
| Male Students  | CV                    | N/A                    | N/A                             | N/A               | 48.39                    | 70.97                 | 0.00                             | 6.45                           | N/A                    | 38.71                         | 67.74                      | CV    | N<10                  | N<10                   | N<10                            | N<10              | 38.89                    | 55.56                 | 0.00                             | 2.78                           | N<10                   | 38.89                         | 63.89                      | 33.33         |
| Migrant  | CV                    | N/A                    | N/A                             | N/A               |                          |                       |                                  |                                | N/A                    |                               |                            | CV    |                       |                        |                                 |                   |                          |                       |                                  |                                |                        |                               |                            |               |
|  |                       |                        |                                 |                   |                          | 2                     | 019-2020                         |                                |                        |                               |                            |       |                       |                        |                                 |                   |                          | 20                    | 020-2021                         |                                |                        |                               |                            |               |
|  | Student<br>Engagement | Science<br>Achievement | Reading<br>At<br>Grade<br>Level | Science<br>Growth | ACT<br>Composite<br>>=19 | Final<br>GPA<br>>=2.8 | Community<br>Service<br>Learning | Computer<br>Science<br>Credits | On-<br>Time<br>Credits | ACT<br>Readiness<br>Benchmark | AP/IB/Concurrent<br>Credit | Total | Student<br>Engagement | Science<br>Achievement | Reading<br>At<br>Grade<br>Level | Science<br>Growth | ACT<br>Composite<br>>=19 | Final<br>GPA<br>>=2.8 | Community<br>Service<br>Learning | Computer<br>Science<br>Credits | On-<br>Time<br>Credits | ACT<br>Readiness<br>Benchmark | AP/IB/Concurrent<br>Credit | Total         |
| All Grades   |                       |                        |                                 |                   |                          |                       |                                  |                                |                        |                               |                            |       |                       |                        |                                 |                   |                          |                       |                                  |                                |                        |                               |                            |               |
| All Students   | CV                    | CV                     | CV                              | CV                | 56.25<br>N<10            | 75.00<br>N=10         | 0.00<br>N<10                     | 6.25<br>N<10                   | 97.31<br>N<10          | 47.92<br>N<10                 | 70.83<br>N<10              | CV    | 75.06<br>N<10         | 49.00<br>N<10          | 50.91<br>N<10                   | 52.16<br>N<10     | 48.44<br>N<10            | 70.31<br>N<10         | 0.00<br>N<10                     | 4.69<br>N<10                   | 95.53<br>N<10          | 38.28<br>N<10                 | 62.50<br>N<10              | 58.75<br>N<10 |
| African-<br>American   | υV                    |                        | CV                              |                   |                          | IN<10                 | N-10                             | N<10                           | IN~IU                  | IN- IU                        | 14×10                      | CV    | MNIU                  | N<10                   | N<10                            | N<10              | N<10                     | N-10                  | N<10                             | N<10                           | N<10                   | N<10                          | N<10                       |               |
| Hispanic   | CV                    | CV                     | CV                              | CV                | N<10                     | N<10                  | N<10                             | N<10                           | N<10                   | N<10                          | N<10                       | CV    | 61.11                 | 42.86                  | 42.86                           | 50.00             | N<10                     | N<10                  | N<10                             | N<10                           | N<10                   | N<10                          | N<10                       | 47.33         |
| Caucasian  | CV                    | CV                     | CV                              | CV                | 55.56                    | 75.56                 | 0.00                             | 4.44                           | 97.08                  | 47.78                         | 73.33                      | CV    | 75.27                 | 49.36                  | 51.42                           | 52.19             | 49.15                    | 71.19                 | 0.00                             | 5.08                           | 95.12                  | 37.29                         | 64.41                      | 59.04         |





| Economically<br>Disadvantaged  | CV | CV | CV | CV | 43.48 | 60.87 | 0.00 | 13.04 | 95.28  | 34.78 | 60.87 | CV | 71.40 | 38.91 | 41.11 | 49.27 | 38.89 | 63.89 | 0.00 | 8.33 | 93.55  | 22.22 | 52.78 | 52.62 |
|--|----|----|----|----|-------|-------|------|-------|--------|-------|-------|----|-------|-------|-------|-------|-------|-------|------|------|--------|-------|-------|-------|
| Non-<br>Economically<br>Disadvantaged  | CV | CV | CV | CV | 68.00 | 88.00 | 0.00 | 0.00  | 100.00 | 60.00 | 80.00 | CV | 80.57 | 63.29 | 64.56 | 55.72 | 60.71 | 78.57 | 0.00 | 0.00 | 97.67  | 58.93 | 75.00 | 67.13 |
| Students with<br>Disabilities  | CV | CV | CV | CV | N<10  | N<10  | N<10 | N<10  | 94.44  | N<10  | N<10  | CV | 75.22 | 12.50 | 15.07 | 44.05 | N<10  | N<10  | N<10 | N<10 | 100.00 | N<10  | N<10  | 40.51 |
| Students<br>without<br>Disabilities  | CV | CV | CV | CV | 64.29 | 83.33 | 0.00 | 7.14  | 97.62  | 54.76 | 78.57 | CV | 75.04 | 55.95 | 57.14 | 53.19 | 52.63 | 73.68 | 0.00 | 5.26 | 95.06  | 42.11 | 66.67 | 61.63 |
| Current<br>English<br>Learners (EL)  | CV | CV | CV | CV | N<10  | N<10  | N<10 | N<10  | N<10   | N<10  | N<10  | CV | N<10  | N<10  | N<10  | N<10  | N<10  | N<10  | N<10 | N<10 | N<10   | N<10  | N<10  | N<10  |
| Non-English<br>Learners<br>(includes<br>Former EL<br>Monitored 1-4<br>years) | cv | CV | CV | CV | 56.25 | 75.00 | 0.00 | 6.25  | 97.27  | 47.92 | 70.83 | CV | 74.97 | 49.10 | 51.02 | 52.16 | 48.44 | 70.31 | 0.00 | 4.69 | 95.45  | 38.28 | 62.50 | 58.71 |
| Former English<br>Learner<br>(Monitored 1-4<br>years)                        | CV | CV | CV | CV | N<10  | N<10  | N<10 | N<10  | N<10   | N<10  | N<10  | CV | N<10  | N<10  | N<10  | N<10  | N<10  | N<10  | N<10 | N<10 | N<10   | N<10  | N<10  | N<10  |
| Homeless   | CV | CV | CV | CV | N<10  | N<10  | N<10 | N<10  | N<10   | N<10  | N<10  | CV | 64.29 | 10.71 | 16.00 | 33.33 | N<10  | N<10  | N<10 | N<10 | 80.00  | N<10  | N<10  | 36.11 |
| Children in<br>Foster Care   | CV | CV | CV | CV | N<10  | N<10  | N<10 | N<10  | N<10   | N<10  | N<10  | CV | N<10  | N<10  | N<10  | N<10  | N<10  | N<10  | N<10 | N<10 | N<10   | N<10  | N<10  | N<10  |
| Children with<br>Parent that is<br>Military<br>Connected                     | CV | CV | CV | CV | N<10  | N<10  | N<10 | N<10  | N<10   | N<10  | N<10  | CV | N<10  | N<10  | N<10  | N<10  | N<10  | N<10  | N<10 | N<10 | N<10   | N<10  | N<10  | N<10  |
| Gifted and<br>Talented   | CV | CV | CV | CV | N<10  | N<10  | N<10 | N<10  | 100.00 | N<10  | N<10  | CV | 89.74 | 93.75 | 93.75 | 64.81 | N<10  | N<10  | N<10 | N<10 | 100.00 | N<10  | N<10  | 85.42 |
| Female<br>Students   | CV | CV | CV | CV | 70.59 | 82.35 | 0.00 | 5.88  | 98.77  | 64.71 | 76.47 | CV | 74.87 | 51.75 | 58.15 | 51.76 | 60.71 | 89.29 | 0.00 | 7.14 | 97.53  | 37.50 | 60.71 | 61.62 |
| Male Students  | CV | CV | CV | CV | 48.39 | 70.97 | 0.00 | 6.45  | 96.19  | 38.71 | 67.74 | CV | 75.25 | 46.69 | 44.74 | 52.49 | 38.89 | 55.56 | 0.00 | 2.78 | 93.88  | 38.89 | 63.89 | 56.30 |
| Migrant  | CV | CV | CV | CV |       |       |      |       |        |       |       | CV | N<10  | N<10  | N<10  | N<10  | N<10  | N<10  | N<10 | N<10 | N<10   | N<10  | N<10  | N<10  |
|  |    |    |    |    |       |       |      |       |        |       |       |    |       |       |       |       |       |       |      |      |        |       |       |       |



## **MODULE: Achievement - NAEP Results**

|  |             |        | National Public NAEP Results |          |                          |             |   |            |          |                          |  |  |
|--|-------------|--------|------------------------------|----------|--------------------------|-------------|---|------------|----------|--------------------------|--|--|
|  |             |        | 2018-2019                    |          |                          |             |   | 2018-2019  |          |                          |  |  |
|  | Below Basic | Basic  | Proficient                   | Advanced | Proficient &<br>Advanced | Below Basic | Basic   | Proficient | Advanced | Proficient &<br>Advanced |  |  |
| 4th Grade Reading  |             |        |                              |          |                          |             |   |            |          |                          |  |  |
| All Students   | 37.88%      | 30.93% | 24.16%                       | 7.03%    | 31.19%                   | 34.78%      | 30.88%  | 25.74%     | 8.59%    | 34.33%                   |  |  |
| African American   | 58.98%      | 25.80% | 13.24%                       | 1.98%    | 15.22%                   | 52.51%      | 29.93%  | 15.03%     | 2.54%    | 17.57%                   |  |  |
| Hispanic   | 43.90%      | 29.36% | 20.51%                       | 6.24%    | 26.75%                   | 45.96%      | 31.45%  | 18.66%     | 3.93%    | 22.59%                   |  |  |
| Caucasian  | 29.12%      | 33.40% | 28.61%                       | 8.87%    | 37.48%                   | 24.22%      | 31.39%  | 32.47%     | 11.92%   | 44.39%                   |  |  |
| Economically Disadvantaged   | 45.80%      | 30.54% | 19.16%                       | 4.52%    | 23.68%                   | 47.54%      | 31.35%  | 17.73%     | 3.39%    | 21.12%                   |  |  |
| Students with Disabilities   | 81.32%      | 11.00% | 5.89%                        | 1.79%    | 7.68%                    | 73.56%      | 16.47%  | 8.12%      | 1.85%    | 9.97%                    |  |  |
| English Learners   | 69.49%      | 23.23% | 6.24%                        | 1.05%    | 7.29%                    | 65.41%      | 25.16%  | 8.30%      | 1.13%    | 9.43%                    |  |  |
| 4th Grade Mathematics  |             |        |                              |          |                          |             |   |            |          |                          |  |  |
| All Students   | 24.88%      | 41.87% | 28.72%                       | 4.53%    | 33.25%                   | 19.95%      | 39.61%  | 31.89%     | 8.55%    | 40.44%                   |  |  |
| African American   | 44.70%      | 42.09% | 12.67%                       | 0.54%    | 13.21%                   | 35.40%      | 44.51%  | 18.20%     | 1.89%    | 20.09%                   |  |  |
| Hispanic   | 28.56%      | 45.77% | 23.78%                       | 1.88%    | 25.66%                   | 27.46%      | 44.97%  | 24.21%     | 3.36%    | 27.57%                   |  |  |
| Caucasian  | 17.35%      | 41.41% | 35.00%                       | 6.24%    | 41.24%                   | 11.68%      | 36.45%  | 40.19%     | 11.68%   | 51.87%                   |  |  |
| Economically Disadvantaged   | 31.30%      | 44.71% | 22.28%                       | 1.71%    | 23.99%                   | 29.22%      | 45.07%  | 22.87%     | 2.85%    | 25.72%                   |  |  |
| Students with Disabilities   | 70.25%      | 20.47% | 7.52%                        | 1.76%    | 9.28%                    | 54.56%      | 31.41%  | 11.65%     | 2.38%    | 14.03%                   |  |  |
| English Learners   | 46.85%      | 43.72% | 9.22%                        | 0.21%    | 9.43%                    | 41.33%      | 42.78%  | 14.57%     | 1.32%    | 15.89%                   |  |  |
| 4th Grade NAEP Participation Rates       Students with Disabilities (Literacy) = 88.67         English Learners (Literacy) = 96.80         Students with Disabilities (Mathematics) = 92.77         English Learners (Mathematics) = 96.63 |             |        |                              |          |                          |             | Students with Disabilities (Literacy) = 87.76 English Learners (Literacy) = 94.09 Students with Disabilities (Mathematics) = 88.77 English Learners (Mathematics) = 95.19 |            |          |                          |  |  |



## **MODULE: Achievement - NAEP Results**

|                                    |             |        |   | Natio    | nal Public NAEP R        | esults      |         |                              |          |                          |
|------------------------------------|-------------|--------|---|----------|--------------------------|-------------|---------|------------------------------|----------|--------------------------|
|                                    |             |        | 2018-2019   |          |                          |             |         | 2018-2019                    |          |                          |
|                                    | Below Basic | Basic  | Proficient  | Advanced | Proficient &<br>Advanced | Below Basic | Basic   | Proficient                   | Advanced | Proficient &<br>Advanced |
| 8th Grade Reading                  |             |        |   |          |                          |             |         |                              |          |                          |
| All Students                       | 31.86%      | 38.62% | 26.04%  | 3.48%    | 29.52%                   | 28.50%      | 39.07%  | 28.54%                       | 3.89%    | 32.43%                   |
| African American                   | 54.77%      | 34.22% | 10.63%  | 0.39%    | 11.02%                   | 46.62%      | 38.71%  | 13.84%                       | 0.84%    | 14.68%                   |
| Hispanic                           | 33.01%      | 38.05% | 26.65%  | 2.29%    | 28.94%                   | 38.09%      | 40.48%  | 19.97%                       | 1.46%    | 21.43%                   |
| Caucasian                          | 24.37%      | 40.77% | 30.64%  | 4.22%    | 34.86%                   | 19.37%      | 39.34%  | 36.19%                       | 5.10%    | 41.29%                   |
| Economically Disadvantaged         | 39.93%      | 39.42% | 19.17%  | 1.48%    | 20.65%                   | 40.02%      | 40.44%  | 18.31%                       | 1.23%    | 19.54%                   |
| Students with Disabilities         | 79.21%      | 16.82% | 3.74%   | 0.23%    | 3.97%                    | 68.80%      | 24.71%  | 6.07%                        | 0.42%    | 6.49%                    |
| English Learners                   | 62.08%      | 33.98% | 3.94%   | 0.00%    | 3.94%                    | 72.56%      | 23.95%  | 3.38%                        | 0.11%    | 3.49%                    |
| 8th Grade Mathematics              | ·           |        |   |          |                          |             |         |                              |          |                          |
| All Students                       | 36.96%      | 35.73% | 21.37%  | 5.94%    | 27.31%                   | 31.96%      | 35.14%  | 23.15%                       | 9.75%    | 32.90%                   |
| African American                   | 66.43%      | 26.12% | 7.02%   | 0.43%    | 7.45%                    | 53.94%      | 32.71%  | 11.20%                       | 2.15%    | 13.35%                   |
| Hispanic                           | 41.48%      | 35.83% | 19.82%  | 2.87%    | 22.69%                   | 43.38%      | 37.15%  | 15.97%                       | 3.50%    | 19.47%                   |
| Caucasian                          | 26.30%      | 38.96% | 26.54%  | 8.20%    | 34.74%                   | 20.97%      | 36.05%  | 30.12%                       | 12.86%   | 42.98%                   |
| Economically Disadvantaged         | 47.31%      | 36.00% | 14.48%  | 2.21%    | 16.69%                   | 45.63%      | 36.13%  | 14.92%                       | 3.33%    | 18.25%                   |
| Students with Disabilities         | 85.86%      | 11.34% | 2.43%   | 0.38%    | 2.81%                    | 73.54%      | 20.35%  | 4.66%                        | 1.45%    | 6.11%                    |
| English Learners                   | 70.00%      | 25.13% | 4.87%   | 0.00%    | 4.87%                    | 73.06%      | 22.04%  | 4.20%                        | 0.70%    | 4.90%                    |
| 8th Grade NAEP Participation Rates |             | Englis | with Disabilities (Liter<br>h Learners (Literacy) | = 95.06  |                          |             | Englisl | vith Disabilities (Literacy) | = 91.81  |                          |

Students with Disabilities (Mathematics) = 88.08 English Learners (Mathematics) = 95.44

Students with Disabilities (Mathematics) = 90.60 English Learners (Mathematics) = 93.40



**MODULE: Graduation Rates** 

|   |          |       | 2019-2020 |       | 2020-    | 2021  |
|---|----------|-------|-----------|-------|----------|-------|
|   | District | State | District  | State | District | State |
| Four-Year Graduation Rate   |          |       |           |       |          |       |
| Four-Year Graduation Rate All Students  | >95%     | 87.6% | >95%      | 88.8% | >95%     | 88.5% |
| Four-Year Graduation Rate African-American  | N<10     | 83.4% | N<10      | 84.5% | N<10     | 84.5% |
| Four-Year Graduation Rate Asian   | N<10     | 93.9% | N<10      | 93.6% | N<10     | 93.7% |
| Four-Year Graduation Rate Caucasian   | >95%     | 89.6% | >95%      | 90.9% | >95%     | 90.1% |
| Four-Year Graduation Rate Hawaiian/Pacific Islander                                     | N<10     | 76.1% | N<10      | 70.5% | N<10     | 77.8% |
| Four-Year Graduation Rate Hispanic  | N<10     | 84.7% | N<10      | 86.8% | N<10     | 87.5% |
| Four-Year Graduation Rate Native American   | N<10     | 78.6% | N<10      | 88.7% | N<10     | 85.4% |
| Four-Year Graduation Rate Two or More Races   | N<10     | 87.1% | N<10      | 85.8% | N<10     | 86.2% |
| Four-Year Graduation Rate Economically Disadvantaged                                    | >95%     | 84.8% | >95%      | 86.3% | >95%     | 85.8% |
| Four-Year Graduation Rate Non-Economically Disadvantaged                                | N/A      | N/A   | N/A       | N/A   | N/A      | N/A   |
| Four-Year Graduation Rate Students with Disabilities                                    | N<10     | 82.6% | N<10      | 84.1% | N<10     | 83.0% |
| Four-Year Graduation Rate Students without Disabilities                                 | N/A      | N/A   | N/A       | N/A   | N/A      | N/A   |
| Four-Year Graduation Rate Current English Learners (EL)                                 | N<10     | 82.8% | N<10      | 84.5% | N<10     | 84.0% |
| Four-Year Graduation Rate Non-English Learners (includes Former EL Monitored 1-4 years) | N/A      | N/A   | N/A       | N/A   | N/A      | N/A   |
| Four-Year Graduation Rate Homeless  | N<10     | 75.6% | N<10      | 77.6% | N<10     | 76.3% |
| Four-Year Graduation Rate Children in Foster Care                                       | N<10     | 68.0% | N<10      | 64.6% | N<10     | 64.5% |
| Four-Year Graduation Rate Children with Parent that is Military Connected               | N<10     | 95.3% | N<10      | 94.9% | N<10     | 92.2% |
| Four-Year Graduation Rate Gifted and Talented   | N<10     | 97.3% | N<10      | 97.9% | N<10     | 97.2% |
| Four-Year Graduation Rate Female Students   | 91.7%    | 90.0% | 100.0%    | 91.3% | 100.0%   | 91.3% |
| Four-Year Graduation Rate Male Students   | 100.0%   | 85.2% | 100.0%    | 86.4% | 100.0%   | 85.8% |
| Four-Year Graduation Rate Migrant   | N<10     | 82.6% | N<10      | 81.1% | N<10     | 77.4% |
|   |          |       |           |       |          |       |

|  | 2018-    |       | 2019-2020 |       | 2020-    | 2021  |
|--|----------|-------|-----------|-------|----------|-------|
|  | District | State | District  | State | District | State |
| Five-Year Graduation Rate                                |          |       |           |       |          |       |
| Five-Year Graduation Rate All Students                   | >95%     | 90.2% | >95%      | 89.0% | >95%     | 90.2% |
| Five-Year Graduation Rate African-American               | N<10     | 86.8% | N<10      | 85.1% | N<10     | 86.7% |
| Five-Year Graduation Rate Asian                          | N<10     | 96.3% | N<10      | 95.5% | N<10     | 95.9% |
| Five-Year Graduation Rate Caucasian                      | >95%     | 91.8% | >95%      | 90.8% | >95%     | 91.8% |
| Five-Year Graduation Rate Hawaiian/Pacific Islander      | N<10     | 77.1% | N<10      | 79.2% | N<10     | 73.8% |
| Five-Year Graduation Rate Hispanic                       | N<10     | 87.5% | N<10      | 86.8% | N<10     | 88.7% |
| Five-Year Graduation Rate Native American                | N<10     | 85.7% | N<10      | 82.7% | N<10     | 90.3% |
| Five-Year Graduation Rate Two or More Races              | N<10     | 90.5% | N<10      | 88.2% | N<10     | 86.3% |
| Five-Year Graduation Rate Economically Disadvantaged     | >95%     | 87.9% | >95%      | 86.4% | >95%     | 87.7% |
| Five-Year Graduation Rate Non-Economically Disadvantaged | N/A      | N/A   | N/A       | N/A   | N/A      | N/A   |
| Five-Year Graduation Rate Students with Disabilities     | N<10     | 86.7% | N<10      | 85.2% | N<10     | 86.4% |
| Five-Year Graduation Rate Students without Disabilities  | N/A      | N/A   | N/A       | N/A   | N/A      | N/A   |
| Five-Year Graduation Rate Current English Learners (EL)  | N<10     | 85.3% | N<10      | 85.2% | N<10     | 86.9% |



| Five-Year Graduation Rate Non-English Learners (includes Former EL Monitored 1-4 years) | N/A    | N/A   | N/A    | N/A   | N/A    | N/A   |
|---|--------|-------|--------|-------|--------|-------|
| Five-Year Graduation Rate Homeless  | N<10   | 82.7% | N<10   | 77.9% | N<10   | 79.4% |
| Five-Year Graduation Rate Children in Foster Care                                       | N<10   | 77.3% | N<10   | 68.5% | N<10   | 67.1% |
| Five-Year Graduation Rate Children with Parent that is Military Connected               | N<10   | 94.7% | N<10   | 96.2% | N<10   | 95.6% |
| Five-Year Graduation Rate Gifted and Talented   | N<10   | 97.8% | N<10   | 97.6% | N<10   | 98.5% |
| Five-Year Graduation Rate Female Students   | 100.0% | 92.7% | 94.3%  | 91.2% | 100.0% | 92.5% |
| Five-Year Graduation Rate Male Students   | 100.0% | 87.8% | 100.0% | 86.9% | 96.9%  | 88.0% |
| Five-Year Graduation Rate Migrant   | N<10   | 86.2% | N<10   | 83.7% | N<10   | 83.2% |



MODULE: College Readiness

|   | 2018                |                    |                     |                     | 2020-              | 2021  |
|---|---------------------|--------------------|---------------------|---------------------|--------------------|-------|
|   | District            | State              | District            | State               | District           | State |
| American College Test (ACT)   |                     |                    |                     |                     |                    |       |
| Participation in Grade 11 Statewide ACT Administration  | 50                  | 31,568             | 66                  | 28,617              | 50                 | 27,77 |
| District Provided Remediation for Students Taking ACT   |                     |                    | Υ                   | 237                 | Υ                  | 236   |
| Number of Students Taking ACT in Grades 9-11  | 77                  | 39,377             | 77                  | 34,978              | 83                 | 34,24 |
| lumber of Graduates that have taken ACT in High School  | 58                  | 29,631             | 49                  | 29,972              | 62                 | 28,54 |
| ACT Reading Average   | 21.19               | 20.18              | 20.10               | 20.01               | 19.52              | 19.7  |
| ACT English Average   | 21.07               | 19.28              | 20.69               | 18.96               | 18.79              | 18.8  |
| ACT Math Average  | 20.00               | 18.91              | 18.82               | 18.56               | 18.52              | 18.4  |
| CT Science Average  | 20.60               | 19.74              | 19.92               | 19.57               | 19.32              | 19.6  |
| CT Composite Average  | 20.84               | 19.68              | 20.04               | 19.42               | 19.21              | 19.3  |
| The School Performance website at the following link has comparison of state and national ACT scores: http://dese.ade.arkansas.gov/Offices/public-school-accountability/school-performance/report-card) | s://dese.ade.arkans | as.gov/Offices/pul | blic-school-account | ability/school-perf | ormance/report-car | d     |
| AT® by College Board  |                     |                    |                     |                     |                    |       |
| lumber of Students Taking SAT College Admission Test  |                     | 1,351              | 1                   | 916                 | 1                  | 680   |
| AT Critical Reading Mean  |                     | 591                | 710                 | 592                 | 680                | 61    |
| AT Math Mean  |                     | 569                | 680                 | 573                 | 570                | 580   |
| AT Writing Mean   |                     |                    |                     |                     |                    |       |
| dvanced Placement Courses (AP)  |                     |                    |                     |                     |                    |       |
| lumber of Students Taking Advanced Placement (AP) Courses   | 15                  | 28,163             | 24                  | 28,690              | 2                  | 27,8  |
| lumber of AP Exams Taken  | 17                  | 46,500             | 23                  | 37,118              | 11                 | 40,4  |
| lumber of AP Exams Scored 3, 4, or 5  | 5                   | 16,863             | 7                   | 16,885              | 11                 | 14,5  |
| nternational Baccalaureate Courses  |                     |                    |                     |                     |                    |       |
| lumber of Students Taking International Baccalaureate Courses   |                     | 367                |                     | 404                 |                    | 45    |
| College Going Rates   |                     |                    |                     |                     |                    |       |
| All Students  | 50.8%               | 48.8%              | 47.2%               | 44.3%               | 47.7%              | 41.2  |
| frican-American   | RV                  | 43.8%              | RV                  | 38.9%               | RV                 | 34.7  |
| dispanic  | 33.3%               | 39.8%              | 0.0%                | 35.7%               | 0.0%               | 33.0  |
| Caucasian   | 50.0%               | 52.3%              | 50.0%               | 48.0%               | 48.3%              | 45.2  |
| conomically Disadvantaged   | 46.7%               | 41.2%              | 24.0%               | 36.9%               | 46.0%              | 34.1  |
| Students with Disabilities  | 20.0%               | 18.3%              | 0.0%                | 20.2%               | 40.0%              | 20.2  |
| Current English Learners (EL)   | 0.0%                | 25.9%              | 0.0%                | 22.6%               | 0.0%               | 19.1  |
| lomeless  | 20.0%               | 32.7%              | 0.0%                | 26.5%               | 33.3%              | 25.9  |
| Children in Foster Care   | 0.0%                | 40.5%              | 0.0%                | 29.8%               | 100.0%             | 29.6  |
| children with Parent that is Military Connected   | 0.0%                | 54.1%              | 0.0%                | 51.9%               | 0.0%               | 46.7  |
| Sifted and Talented   | 85.7%               | 71.8%              | 83.3%               | 67.1%               | 100.0%             | 63.6  |
| College Credit Accumulation Rates   |                     |                    |                     |                     |                    |       |
| Ill Students  | 65.6%               | 56.1%              | 41.9%               | 53.9%               | 66.7%              | 52.6  |
| frican-American   | RV                  | 39.4%              | RV                  | 37.8%               | RV                 | 34.7  |
| lispanic  | 100.0%              | 47.5%              | 100.0%              | 48.1%               | 0.0%               | 47.3  |
| aucasian  | 64.5%               | 61.4%              | 42.9%               | 58.7%               | 66.7%              | 57.5  |



| Economically Disadvantaged                      | 57.9% | 44.9% | 42.9% | 43.8% | 50.0% | 42.1% |
|---|-------|-------|-------|-------|-------|-------|
| Students with Disabilities                      | 0.0%  | 23.5% | 0.0%  | 31.9% | 0.0%  | 32.1% |
| Current English Learners (EL)                   | 0.0%  | 38.1% | 0.0%  | 33.3% | 0.0%  | 35.1% |
| Homeless  | 66.7% | 35.5% | 20.0% | 33.7% | 50.0% | 29.1% |
| Children in Foster Care                         | 0.0%  | 42.0% | 0.0%  | 41.4% | 0.0%  | 30.9% |
| Children with Parent that is Military Connected | 0.0%  | 60.8% | 0.0%  | 53.5% | 0.0%  | 55.9% |
| Gifted and Talented                             | 87.5% | 71.2% | 85.7% | 73.2% | 83.3% | 69.4% |

<sup>\*</sup> The College Credit Accumulation Rate definition from the U.S. Department of Education gives high school graduates two years at an institution of higher education to complete at least one year's worth of college credit that is applicable to a degree. Students graduating in the last school year listed have not yet had two years to complete a year of college credit. Only a basic level of suppression had been applied to CGR adatasets.



**MODULE: School Performance** 

|   |                     |                    |                    |                   | 2020               | -2021  |
|---|---------------------|--------------------|--------------------|-------------------|--------------------|--------|
|   | District            | State              | District           | State             | District           | State  |
| School Performance Rating   |                     | N/A                | cv                 | N/A               |                    | N/A    |
| The School Report Card Definitions document has a cor   | nparison of state a | and national ACT s | cores in the Modul | le 8 College Read | iness description. |        |
| Count of Schools with Rating = A  | 2                   | 169                | CV                 | CV                | 0                  | 0      |
| Count of Schools with Rating = B  | 0                   | 311                | CV                 | CV                | 0                  | 0      |
| Count of Schools with Rating = C  | 0                   | 358                | CV                 | CV                | 0                  | 0      |
| Count of Schools with Rating = D  | 0                   | 150                | CV                 | CV                | 0                  | 0      |
| Count of Schools with Rating = F  | 0                   | 38                 | CV                 | CV                | 0                  | 0      |
| CV is shown instead of a value because Arkansas did n<br>year 2019-2020 due to the COVID-19 outbreak. | ot have a statewid  | le summative asse  | ssment in school   |                   |                    |        |
| Act 89 of 2021 suspended the School Letter Grades for 2   | 2020-2021.          |                    |                    |                   |                    |        |
| District Provides Textbooks or Digital Resou  | rces for all Pu     | pils               |                    |                   |                    |        |
| District Provides Textbooks or Digital<br>Resources for all Pupils                                    | Υ                   | 100 %              | Υ                  | 100 %             | Y                  | 100 %  |
| Annual Accreditation Status   |                     |                    |                    |                   |                    |        |
| Accredited  | 2                   | 1,053              | 2                  | 1,045             | 2                  | 1,041  |
| Accredited Cited  | 0                   | 0                  | 0                  | 1                 | 0                  | 1      |
| Accredited Probationary   | 0                   | 1                  | 0                  | 0                 | 0                  | 0      |
| Attendance Rate   |                     |                    |                    |                   |                    |        |
| Attendance Rate All Students  | 94.05 %             | 94.11 %            | 94.23 %            | 94.03 %           | 94.26 %            | 94.72  |
| Attendance Rate African American  | N<10                | 93.87 %            | 85.55 %            | 93.57 %           | N<10               | 93.63  |
| Attendance Rate Hispanic  | 95.95 %             | 94.25 %            | 95.72 %            | 94.33 %           | 91.52 %            | 94.66  |
| Attendance Rate Caucasian   | 94.07 %             | 93.68 %            | 94.12 %            | 93.76 %           | 94.4 %             | 95.15  |
| Attendance Rate Economically Disadvantaged  | 93.31 %             | 93.83 %            | 93.75 %            | 93.73 %           | 93.24 %            | 94.24  |
| Attendance Rate Non-Economically<br>Disadvantaged   | 95.75 %             | 93.67 %            | 95.2 %             | 93.72 %           | 96.53 %            | 95.89  |
| Attendance Rate Students with Disabilities  | 94.92 %             | 93.91 %            | 94.66 %            | 93.8 %            | 94.8 %             | 94.51  |
| Attendance Rate Students without Disabilities   | 93.84 %             | 94.16 %            | 94.1 %             | 94.06 %           | 94.13 %            | 94.77  |
| Attendance Rate English Learners (EL)   | N<10                | 94.72 %            | 97.93 %            | 94.42 %           | N<10               | 94.01  |
| Attendance Rate Non-EL (includes Former EL Monitored 1-4 years)                                       | N<10                | 95.05 %            | 95.8 %             | 94.84 %           | N<10               | 94.87  |
| Attendance Rate Former EL (Monitored 1-4 years)   | N<10                | 95.75 %            | 93.67 %            | 95.78 %           | N<10               | 96.15  |
| Attendance Rate Homeless  | 89.63 %             | 90.33 %            | 91.89 %            | 89.74 %           | 88.21 %            | 91.9 % |
| Attendance Rate Children in Foster Care   | 91.3 %              | 92.7 %             | 93.01 %            | 92.7 %            | N<10               | 94.03  |
| Attendance Rate Children with Parent on Active Military Duty  | N<10                | 94.92 %            | 97.07 %            | 95.18 %           | 90.51 %            | 95.56  |
| Attendance Rate Gifted and Talented   | 97.34 %             | 95.95 %            | 97.02 %            | 95.94 %           | 97.27 %            | 96.52  |
| Attendance Rate Female Students   | 93.65 %             | 94.06 %            | 93.94 %            | 93.99 %           | 94.5 %             | 94.81  |
| Attendance Rate Male Students   | 94.41 %             | 94.15 %            | 94.48 %            | 94.05 %           | 94.04 %            | 94.64  |
| Attendance Rate Migrant   |                     | 91.92 %            | %                  | 91.49 %           |                    | 92.78  |

**Dropout Rate** 



| Dropout Rate             | 0.26 % | 2.00 %  | 0.00 % | 1.31 %  | 0.24 % | 2.22 %  |
|--------------------------|--------|---------|--------|---------|--------|---------|
| College Remediation Rate |        |         |        |         |        |         |
| College Remediation Rate | 50.0 % | 64.9 %  | 61.2 % | 67.1 %  | 67.7 % | 68.0 %  |
| Enrollment               |        |         |        |         |        |         |
| October 1 Enrollment     | 854    | 478,318 | 841    | 479,432 | 850    | 473,004 |



**MODULE: School Environment** 

|   |                     | 20                     |                                  |                  | 019-2020                    | 202                                | 20-2021                       |
|---|---------------------|------------------------|----------------------------------|------------------|-----------------------------|------------------------------------|-------------------------------|
|   |                     | District               | State                            | District         | State                       | District                           | State                         |
| Discipline Policies Distribu            | ited to Parents     | 100 %                  | 100 %                            | 100 %            | 100 %                       | 100 %                              | 100 %                         |
| Discipline Training Provide             | ed to Staff         | 100 %                  | 100 %                            | 100 %            | 100 %                       | 100 %                              | 100 %                         |
| Parental Involvement Plan               | Adopted             | 100 %                  | 100 %                            | 100 %            | 100 %                       | 100 %                              | 100 %                         |
| District Alternative Learnin Compliance | ng Environment      | Υ                      | 100%                             | Υ                | 100%                        | Υ                                  | 100%                          |
| Expulsions                              |                     |                        | 926                              |                  | 617                         |                                    | 212                           |
| Weapons Incidents                       |                     |                        | 787                              |                  | 660                         |                                    | 598                           |
| Staff Assaults                          |                     |                        | 744                              |                  | 687                         |                                    | 356                           |
| Student Assaults                        |                     |                        | 2,761                            |                  | 3,112                       |                                    | 1,498                         |
| Referrals to Law Enforcen               | nent                |                        | 95                               |                  | 55                          |                                    | 13                            |
| School-related Arrests                  |                     |                        | 30                               |                  | 9                           |                                    | 5                             |
|   |                     |                        |                                  |                  |                             |                                    |                               |
| Civil Rights Data Collec                | tion (CRDC) 202     | 20-2021                |                                  |                  |                             |                                    |                               |
|   | Chronic<br>Absences | •                      | Out-of-<br>School<br>Suspensions | Expulsions       | Incidents<br>of<br>Violence | Referrals to<br>Law<br>Enforcement | School-<br>Related<br>Arrests |
| All Students                            | 116                 | RV                     | 357                              | RV               | RV                          | 204                                | RV                            |
| African-American                        | RV                  | RV                     | RV                               | RV               | RV                          | RV                                 | RV                            |
| Hispanic                                | RV                  | RV                     | 102                              | RV               | RV                          | RV                                 | RV                            |
| Caucasian                               | 107                 | RV                     | 255                              | RV               | RV                          | 136                                | RV                            |
| Economically<br>Disadvantaged           |                     |                        |                                  |                  |                             |                                    |                               |
| Students with Disabilities              | 18                  | RV                     | 153                              | RV               | RV                          | 68                                 | RV                            |
| English Learner                         | RV                  | RV                     | RV                               | RV               | RV                          | RV                                 | RV                            |
| Male                                    | 61                  | RV                     | 204                              | RV               | RV                          | 136                                | RV                            |
| Female                                  | 55                  | RV                     | 153                              | RV               | RV                          | 68                                 | RV                            |
|   |                     |                        |                                  |                  |                             |                                    |                               |
| Civil Rights Data Collec                | tion (CRDC) 202     | 20-2021                |                                  |                  |                             |                                    |                               |
|   | Pre-K<br>Enrollment | Percentage in<br>Pre-K | AP<br>Enrollment                 | IB<br>Enrollment | Concurrent<br>Enrollment    |                                    | entage in<br>Concurrent       |
| All Students                            | RV                  | 0.00%                  | RV                               | RV               | 118                         |                                    | 7.18%                         |
| African-American                        | RV                  | 0.00%                  | RV                               | RV               | RV                          |                                    | 0.00%                         |
| Hispanic                                | RV                  | 0.00%                  | RV                               | RV               | RV                          |                                    | 0.00%                         |
| Caucasian                               | RV                  | 0.00%                  | RV                               | RV               | 118                         |                                    | 7.18%                         |
| Economically<br>Disadvantaged           | RV                  | 0.00%                  | RV                               | RV               | RV                          |                                    |                               |
| Students with Disabilities              | RV                  | 0.00%                  | RV                               | RV               | 118                         | (                                  | 6.94%                         |
| English Learner                         | RV                  | 0.00%                  | RV                               | RV               | RV                          |                                    | 0.00%                         |
| Male                                    | RV                  | 0.00%                  | RV                               | RV               | RV                          |                                    | 0.24%                         |
| Female                                  | RV                  | 0.00%                  | RV                               | RV               | RV                          |                                    | 0.00%                         |
|   |                     |                        |                                  |                  |                             |                                    |                               |



2020-2021 LEA# 2502000

Link for Civil Rights Data Collection: https://ocrdata.ed.gov/ (https://ocrdata.ed.gov/)

The CRDC is required by the Office for Civil Rights. CRDC collects data on key education and civil rights issues in the nation's public schools. It collects a variety of information on enrollment, programs, and services, most of which is disaggregated into the subgroups of race/ethnicity, sex, limited English proficiency, and disability. The latest CRDS data is from year 2017-2018.



**MODULE: Retention** 

|   | 2018-    |       |          |       | 2020-    | -2021 |
|---|----------|-------|----------|-------|----------|-------|
|   | District | State | District | State | District | State |
| Number of Students Retained at Grade 1  | 3        | 948   | 0        | 597   | 0        | 1,018 |
| Percent of Students Retained at Grade 1 | 4.92%    | 2.58% | 0.00%    | 1.63% | 0.00%    | 2.86% |
| Number of Students Retained at Grade 2  | 0        | 338   | 2        | 239   | 2        | 417   |
| Percent of Students Retained at Grade 2 | 0.00%    | 0.94% | 3.51%    | 0.66% | 3.51%    | 1.17% |
| Number of Students Retained at Grade 3  | 1        | 133   | 0        | 88    | 0        | 167   |
| Percent of Students Retained at Grade 3 | 1.37%    | 0.36% | 0.00%    | 0.24% | 0.00%    | 0.47% |
| Number of Students Retained at Grade 4  | 0        | 59    | 1        | 35    | 0        | 147   |
| Percent of Students Retained at Grade 4 | 0.00%    | 0.16% | 1.43%    | 0.10% | 0.00%    | 0.41% |
| Number of Students Retained at Grade 5  | 0        | 53    | 0        | 34    | 1        | 141   |
| Percent of Students Retained at Grade 5 | 0.00%    | 0.14% | 0.00%    | 0.09% | 1.45%    | 0.39% |
| Number of Students Retained at Grade 6  | 0        | 129   | 0        | 59    | 0        | 271   |
| Percent of Students Retained at Grade 6 | 0.00%    | 0.33% | 0.00%    | 0.15% | 0.00%    | 0.72% |
| Number of Students Retained at Grade 7  | 0        | 208   | 0        | 87    | 0        | 439   |
| Percent of Students Retained at Grade 7 | 0.00%    | 0.57% | 0.00%    | 0.22% | 0.00%    | 1.13% |
| Number of Students Retained at Grade 8  | 0        | 169   | 0        | 110   | 1        | 450   |
| Percent of Students Retained at Grade 8 | 0.00%    | 0.46% | 0.00%    | 0.30% | 1.37%    | 1.15% |



**MODULE: Teacher Quality** 

|   |                  |                  |                   |                 | 2020-2021        |        |
|---|------------------|------------------|-------------------|-----------------|------------------|--------|
|   | District         | State            | District          | State           | District         | State  |
| Percentage of Teachers Certified (Licensed)   | 100.0 %          | 95.9 %           | 98.7 %            | 93.1 %          | 97.5 %           | 92.9 % |
| Percentage of Teachers having Bachelor's Degree as Highest Degree Awarded   | 36.0 %           | 52.0 %           | 37.0 %            | 51.0 %          | 36.0 %           | 50.0 % |
| Percentage of Teachers having Master's Degree as Highest Degree Awarded   | 64.0 %           | 43.0 %           | 63.0 %            | 44.0 %          | 64.0 %           | 45.0 % |
| Percentage of Teachers with Advanced Degree   | 0.0 %            | 1.0 %            | 0.0 %             | 1.0 %           | 0.0 %            | 1.0 %  |
|   | District         | State            | District          | State           | District         | State  |
| All Economic Levels (All Quartiles All Schools)   |                  |                  |                   |                 |                  |        |
| Number of Teachers (Certified Teachers)   | 68               | 42,200           | 72                | 43,029          | 77               | 45,40  |
| Number of Teachers Required to Receive a Summative Evaluation this year under Teacher<br>Excellence and Support System *                            | 35               | 6,952            | 27                | 5,362           | 27               | 5,105  |
| Number of Teachers Required to Receive a Summative Evaluation this year Who Were Effective or Above under Teacher Excellence and Support System *   | 35               | 6,731            | 27                | 5,156           | 27               | 4,944  |
| Number Certified by National Board for Professional Teaching Standards  | 5                | 2,377            | 5                 | 2,179           | 4                | 2,179  |
| lumber of Teachers Teaching with Provisional License  |                  |                  | 0                 | 532             | 0                | 393    |
| Percentage of Teachers Teaching with Provisional License  |                  |                  | 0.0%              | 1.2%            | 0.0%             | 0.9%   |
| lumber of Teachers Teaching with Emergency Teaching Permit  |                  |                  | 0                 | 740             | 0                | 792    |
| Percentage of Teachers Teaching with Emergency Teaching Permit  |                  |                  | 0.0%              | 1.7%            | 0.0%             | 1.7%   |
| lumber of Teachers Teaching with Emergency or Provisional Credentials   |                  |                  | 0                 | 1,272           | 0                | 1,18   |
| Percentage of Teachers Teaching with Emergency or Provisional Credentials   |                  |                  | 0.0%              | 1.7%            | 0.0%             | 2.6%   |
| lumber of Teachers Teaching with Licensure Exceptions (AWL, CWL or SOI) **  |                  |                  | 0                 | 1,482           | 4                | 1,60   |
| ercentage of Teachers Teaching with Licensure Exceptions (AWL, CWL or SOI) **   |                  |                  | 0.0%              | 3.4%            | 5.2%             | 3.5%   |
| lumber of Teachers Teaching Out-of-field on Additional Licensure Plan (ALP) ^   |                  |                  | 2                 | 2,063           | 0                | 2,11   |
| ercentage of Teachers Teaching Out-of-field on Additional Licensure Plan (ALP) ^  |                  |                  | 2.8%              | 4.8%            | 0.0%             | 4.7%   |
| lumber of Inexperienced Teachers ^^   | 5                | 7,348            | 21                | 13,902          | 24               | 15,00  |
| ercentage of Teachers who are Inexperienced ^^  | 7.4%             | 17.4%            | 29.2%             | 32.3%           | 31.2%            | 33.19  |
| lumber of Teachers, Principals, and Assistant Principals  | 70               | 1,862            | 76                | 45,458          | 81               | 47,90  |
| lumber of Inexperienced Teachers, Principals, and Assistant Principals  |                  |                  | 21                | 14,024          | 24               | 15,13  |
| Percentage of Teachers, Principals, and Assistant Principals who are Inexperienced  |                  |                  | 27.6%             | 30.9%           | 31.2%            | 31.6%  |
| Summative evaluation waiver granted per Executive Orders 20-06 and 20-48 for the 19-20 and  | 20-21 Report C   | ards             |                   |                 |                  |        |
| * AWL - Act 1240 Waive Licensure, CWL - Charter School Waive Licensure, SOI - Schools of In   | novation         |                  |                   |                 |                  |        |
| In order be placed on an ALP, a teacher must hold a standard license.   |                  |                  |                   |                 |                  |        |
| A Beginning with the 19-20 Report Card, the definition of inexperienced teacher changed from  | less than one (1 | ) year of experi | ence to less than | three (3) years | s of experience. |        |
|   | District         | State            | District          | State           | District         | State  |
| ligh Poverty (Highest Quartile of Schools Free and Reduced Lunch Percentage)  |                  |                  |                   |                 |                  |        |
| lumber of Teachers (Certified Teachers)   |                  | 6,990            |                   | 9,862           |                  | 10,61  |
| lumber of Teachers Required to Receive a Summative Evaluation this year under Teacher<br>xcellence and Support System *                             |                  | 875              |                   | 879             |                  | 898    |
| lumber of Teachers Required to Receive a Summative Evaluation this year Who Were<br>ffective or Above under Teacher Excellence and Support System * |                  | 819              |                   | 825             |                  | 840    |
| lumber Certified by National Board for Professional Teaching Standards  |                  | 251              |                   | 373             |                  | 325    |
| lumber of Teachers Teaching with Provisional License  |                  |                  |                   | 181             |                  | 185    |

| Percentage of Teachers Teaching with Provisional License                           | <br>      | <br>1.8%   | <br>1.7%   |
|--|-----------|------------|------------|
| Number of Teachers Teaching with Emergency Teaching Permit                         | <br>      | <br>259    | <br>382    |
| Percentage of Teachers Teaching with Emergency Teaching Permit                     | <br>      | <br>2.6%   | <br>3.6%   |
| Number of Teachers Teaching with Emergency or Provisional Credentials              | <br>      | <br>440    | <br>567    |
| Percentage of Teachers Teaching with Emergency or Provisional Credentials          | <br>      | <br>4.5%   | <br>5.3%   |
| Number of Teachers Teaching with Licensure Exceptions (AWL, CWL or SOI) **         | <br>      | <br>675    | <br>745    |
| Percentage of Teachers Teaching with Licensure Exceptions (AWL, CWL or SOI) **     | <br>      | <br>6.8%   | <br>7.0%   |
| Number of Teachers Teaching Out-of-field on Additional Licensure Plan (ALP) ^      | <br>      | <br>499    | <br>497    |
| Percentage of Teachers Teaching Out-of-field on Additional Licensure Plan (ALP) ^  | <br>      | <br>5.1%   | <br>4.7%   |
| Number of Inexperienced Teachers ^^  | <br>1,367 | <br>3,861  | <br>4,631  |
| Percentage of Teachers who are Inexperienced ^^                                    | <br>19.6% | <br>39.2%  | <br>43.6%  |
| Number of Teachers, Principals, and Assistant Principals                           | <br>302   | <br>10,436 | <br>11,239 |
| Number of Inexperienced Teachers, Principals, and Assistant Principals             | <br>      | <br>3,892  | <br>4,660  |
| Percentage of Teachers, Principals, and Assistant Principals who are Inexperienced | <br>      | <br>37.3%  | <br>41.5%  |
|  |           |            |            |

<sup>\*</sup>Summative evaluation waiver granted per Executive Orders 20-06 and 20-48 for the 19-20 and 20-21 Report Cards

<sup>^^</sup> Beginning with the 19-20 Report Card, the definition of inexperienced teacher changed from less than one (1) year of experience to less than three (3) years of experience.

|  | District | State  | District | State  | District | State  |
|--|----------|--------|----------|--------|----------|--------|
| Low Poverty (Lowest Quartile of Schools Free and Reduced Lunch Percentage)   |          |        |          |        |          |        |
| Number of Teachers (Certified Teachers)  |          | 14,212 |          | 12,546 |          | 12,940 |
| Number of Teachers Required to Receive a Summative Evaluation this year under Teacher Excellence and Support System *                                |          | 2,466  |          | 1,583  |          | 1,432  |
| Number of Teachers Required to Receive a Summative Evaluation this year Who Were<br>Effective or Above under Teacher Excellence and Support System * |          | 2,407  |          | 1,514  |          | 1,355  |
| Number Certified by National Board for Professional Teaching Standards   |          | 1,085  |          | 831    |          | 742    |
| Number of Teachers Teaching with Provisional License   |          |        |          | 109    |          | 99     |
| Percentage of Teachers Teaching with Provisional License   |          |        |          | 0.9%   |          | 0.8%   |
| Number of Teachers Teaching with Emergency Teaching Permit   |          |        |          | 94     |          | 136    |
| Percentage of Teachers Teaching with Emergency Teaching Permit   |          |        |          | 0.7%   |          | 1.1%   |
| Number of Teachers Teaching with Emergency or Provisional Credentials  |          |        |          | 203    |          | 235    |
| Percentage of Teachers Teaching with Emergency or Provisional Credentials  |          |        |          | 1.6%   |          | 1.8%   |
| Number of Teachers Teaching with Licensure Exceptions (AWL, CWL or SOI) **   |          |        |          | 301    |          | 254    |
| Percentage of Teachers Teaching with Licensure Exceptions (AWL, CWL or SOI) **   |          |        |          | 2.4%   |          | 2.0%   |
| Number of Teachers Teaching Out-of-field on Additional Licensure Plan (ALP) ^  |          |        |          | 493    |          | 552    |
| Percentage of Teachers Teaching Out-of-field on Additional Licensure Plan (ALP) ^  |          |        |          | 3.9%   |          | 4.3%   |
| Number of Inexperienced Teachers ^^  |          | 2,422  |          | 3,570  |          | 3,770  |
| Percentage of Teachers who are Inexperienced ^^  |          | 17.0%  |          | 28.5%  |          | 29.1%  |
| Number of Teachers, Principals, and Assistant Principals   |          | 643    |          | 13,210 |          | 13,625 |
| Number of Inexperienced Teachers, Principals, and Assistant Principals   |          |        |          | 3,597  |          | 3,793  |
| Percentage of Teachers, Principals, and Assistant Principals who are Inexperienced   |          |        |          | 27.2%  |          | 27.8%  |

<sup>\*\*</sup> AWL - Act 1240 Waive Licensure, CWL - Charter School Waive Licensure, SOI - Schools of Innovation

<sup>^</sup> In order be placed on an ALP, a teacher must hold a standard license.

<sup>\*\*</sup> AWL - Act 1240 Waive Licensure, CWL - Charter School Waive Licensure, SOI - Schools of Innovation

<sup>^</sup> In order be placed on an ALP, a teacher must hold a standard license.

<sup>^^</sup> Beginning with the 19-20 Report Card, the definition of inexperienced teacher changed from less than one (1) year of experience to less than three (3) years of experience.



|                       | 201                    |                   |                        | 9-2020            | 2020-2021              |                   |  |
|-----------------------|------------------------|-------------------|------------------------|-------------------|------------------------|-------------------|--|
|                       | Di                     | strict            | Dis                    | strict            | District               |                   |  |
| School Board Training |                        |                   |                        |                   |                        |                   |  |
|                       | School Board<br>Member | Hours of Training | School Board<br>Member | Hours of Training | School Board<br>Member | Hours of Training |  |
|                       | Karen Coffman          | 6.00              | Karen Coffman          | 0.00              | Karen Coffman          | 6.00              |  |
|                       | Joey Hall              | 6.00              | Joey Hall              | 0.00              | Joey Hall              | 6.00              |  |
|                       | Jason Miller           | 6.00              | Jason Miller           | 0.00              | Jason Miller           | 6.00              |  |
|                       | Guy Smith              | 6.00              | Guy Smith              | 0.00              | Guy Smith              | 6.00              |  |
|                       | Burton Yarnell         | 6.00              | Burton Yarnell         | 0.00              | Burton Yarnell         | 6.00              |  |



**MODULE: School Expenditures** 

|  |             | 40.0040         | -00         | 10.0000         | 2020 2024   |                 |
|--|-------------|-----------------|-------------|-----------------|-------------|-----------------|
|  |             | 18-2019         | 20          | 19-2020         | 202         | 20-2021         |
|  | District    | State           | District    | State           | District    | State           |
| State and Local Expenditures                         |             |                 |             |                 |             |                 |
| State and Local Personnel Expenditures               | \$4,759,732 | \$3,000,419,199 | \$4,786,894 | \$3,057,685,304 | \$5,296,644 | \$3,417,194,950 |
| State and Local Non-Personnel Expenditures           | \$1,545,503 | \$1,026,560,444 | \$1,668,640 | \$973,723,400   | \$1,594,099 | \$974,156,345   |
| State and Local Grand Total Expenditures             | \$6,305,235 | \$4,026,979,643 | \$6,455,534 | \$4,031,408,703 | \$6,890,743 | \$4,391,351,295 |
| State and Local Personnel Per-pupil Expenditures     | \$5,605     | \$6,316         | \$5,742     | \$6,419         | \$6,326     | \$7,276         |
| State and Local Non-Personnel Per-pupil Expenditures | \$1,820     | \$2,161         | \$2,001     | \$2,044         | \$1,904     | \$2,074         |
| State and Local Per-pupil Expenditures               | \$7,425     | \$8,477         | \$7,743     | \$8,463         | \$8,229     | \$9,350         |
|  | District    | State           | District    | State           | District    | State           |
| Federal Expenditures                                 |             |                 |             |                 |             |                 |
| Federal Personnel Expenditures                       | \$556,369   | \$622,312,827   | \$571,753   | \$630,872,733   | \$506,851   | \$415,314,714   |
| Federal Non-Personnel Expenditures                   | \$246,114   | \$157,024,285   | \$226,307   | \$152,961,414   | \$534,098   | \$274,984,145   |
| Federal Grand Total Expenditures                     | \$802,483   | \$779,337,112   | \$798,060   | \$783,834,148   | \$1,040,950 | \$690,298,859   |
| Federal Personnel Per-pupil Expenditures             | \$655       | \$1,310         | \$686       | \$1,324         | \$605       | \$884           |
| Federal Non-Personnel Per-pupil Expenditures         | \$290       | \$331           | \$271       | \$321           | \$638       | \$585           |
| Federal Per-pupil Expenditures                       | \$945       | \$1,641         | \$957       | \$1,646         | \$1,243     | \$1,470         |
|  | District    | State           | District    | State           | District    | State           |
| Total Expenditures                                   |             |                 |             |                 |             |                 |
| Total Personnel Expenditures                         | \$5,316,101 | \$3,622,732,026 | \$5,358,647 | \$3,688,558,037 | \$5,803,495 | \$3,832,509,664 |
| Total Non-Personnel Expenditures                     | \$1,791,617 | \$1,183,584,728 | \$1,894,948 | \$1,126,684,814 | \$2,128,197 | \$1,249,140,490 |
| Total Grand Total Expenditures                       | \$7,107,718 | \$4,806,316,754 | \$7,253,595 | \$4,815,242,851 | \$7,931,693 | \$5,081,650,154 |
| Total Personnel Per-pupil Expenditures               | \$6,260     | \$7,626         | \$6,427     | \$7,744         | \$6,931     | \$8,160         |
| Total Non-Personnel Per-pupil Expenditures           | \$2,110     | \$2,491         | \$2,273     | \$2,365         | \$2,542     | \$2,660         |
| Total Per-pupil Expenditures                         | \$8,370     | \$10,117        | \$8,700     | \$10,109        | \$9,472     | \$10,820        |
|  |             |                 |             |                 |             |                 |

<sup>\*</sup> Personnel Expenditures Salaries and Employee Benefits (Object Series 100 and 200)

<sup>\*\*</sup> Non-Personnel Expenditures = Personnel Expenditures subtracted from Total Expenditures.

|                              | 2018-2019 |               | 2019-2020   |               | 202       | :0-2021       |
|------------------------------|-----------|---------------|-------------|---------------|-----------|---------------|
|                              | District  | State         | District    | State         | District  | State         |
| Mills Voted                  | 31.5      | 38.5          | 31.5        | 38.8          | 31.5      | 38.8          |
| Average Teacher Salary       | \$49,446  | \$50,295      | \$49,346    | \$51,336      | \$48,988  | \$52,552      |
| Extracurricular Expenditures | \$379,236 | \$188,643,761 | \$378,957   | \$201,696,124 | \$416,860 | \$189,738,811 |
| Capital Expenditures         | \$163,244 | \$728,022,446 | \$1,103,843 | \$728,645,955 | \$767,735 | \$661,642,529 |



| Debt Service Expenditures                                  | \$0   | \$317,051,272 | \$0   | \$312,921,645 | \$0   | \$311,189,045 |
|--|-------|---------------|-------|---------------|-------|---------------|
| Free and Reduced Meals                                     |       |               |       |               |       |               |
| Percent of Students Eligible for<br>Free and Reduced Meals | 63.6% | 59.6%         | 63.5% | 60.2%         | 63.8% | 65.6%         |
| State Free and Reduced-Price<br>Meal Rate††                |       | 59.7%         |       | 61.0%         |       | 60.1%         |
| National Free and Reduced-Price<br>Meal Rate†              |       | 56.9%         |       | 57.5%         |       | 18.4%         |

<sup>†</sup> Source: FNS National databank.

<sup>††</sup> State Free and Reduced Meal Rate includes preschool and adult education students.



**MODULE: Alternatively Tested** 

|             |     | 2018-2019 |         |     | 2019-2020 |         |     | 2020-2021 |         |  |
|-------------|-----|-----------|---------|-----|-----------|---------|-----|-----------|---------|--|
|             | ELA | Math      | Science | ELA | Math      | Science | ELA | Math      | Science |  |
| Grade<br>3  | RV  | RV        | RV      | CV  | CV        | CV      | RV  | RV        | RV      |  |
| Grade<br>4  | RV  | RV        | RV      | CV  | CV        | CV      | RV  | RV        | RV      |  |
| Grade<br>5  | RV  | RV        | RV      | CV  | CV        | CV      | RV  | RV        | RV      |  |
| Grade<br>6  | RV  | RV        | RV      | CV  | CV        | CV      | RV  | RV        | RV      |  |
| Grade<br>7  | RV  | RV        | RV      | CV  | CV        | CV      | RV  | RV        | RV      |  |
| Grade<br>8  | RV  | RV        | RV      | CV  | CV        | CV      | RV  | RV        | RV      |  |
| Grade<br>9  | RV  | RV        | RV      | CV  | CV        | CV      | RV  | RV        | RV      |  |
| Grade<br>10 | RV  | RV        | RV      | CV  | CV        | CV      | RV  | RV        | RV      |  |



|  |          |                      | 2020-2021 |         |           |
|--|----------|----------------------|-----------|---------|-----------|
|  | % Tested | % In Need of Support | % Close   | % Ready | % Exceeds |
| Grade 3 English Language Arts (ELA)                              |          |                      |           |         |           |
| All  | >95%     | 42.31                | RV        | RV      | 21.15     |
| Students with Disabilities                                       | >95%     | RV                   | RV        | 26.67   | 6.67      |
| Students without Disabilities                                    | >95%     | 35.14                | RV        | RV      | 27.03     |
| English Learner  |          |                      |           |         |           |
| Non-English Learner  | >95%     | 42.31                | RV        | RV      | 21.15     |
| English Learner Students without Disabilities                    |          |                      |           |         |           |
| Non-English Learner Students with Disabilities                   | >95%     | RV                   | RV        | 26.67   | 6.67      |
| Non-English Learner Students without Disabilities                | >95%     | 35.14                | RV        | RV      | 27.03     |
| Female   | >95%     | RV                   | RV        | 21.05   | 21.05     |
| Female Students with Disabilities                                | N<10     | N<10                 | N<10      | N<10    | N<10      |
| Female Students without Disabilities                             | >95%     | RV                   | RV        | 25      | 25        |
| Female English Learner   |          |                      |           |         |           |
| Female Non-English Learner                                       | >95%     | RV                   | RV        | 21.05   | 21.05     |
| Female English Learner without Disabilities                      |          |                      |           |         |           |
| Female Non-English Learner with Disabilities                     | N<10     | N<10                 | N<10      | N<10    | N<10      |
| Female Non-English Learner without Disabilities                  | >95%     | RV                   | RV        | 25      | 25        |
| Male   | >95%     | 42.42                | RV        | RV      | 21.21     |
| Male Students with Disabilities                                  | >95%     | RV                   | RV        | 33.33   | 8.33      |
| Male Students without Disabilities                               | >95%     | RV                   | RV        | <5%     | 28.57     |
| Male English Learner   |          |                      |           |         |           |
| Male Non-English Learner   | >95%     | 42.42                | RV        | RV      | 21.21     |
| Male English Learner without Disabilities                        |          |                      |           |         |           |
| Male Non-English Learner with Disabilities                       | >95%     | RV                   | RV        | 33.33   | 8.33      |
| Male Non-English Learner without Disabilities                    | >95%     | RV                   | RV        | <5%     | 28.57     |
| African-American   |          |                      |           |         |           |
| African-American Students without Disabilities                   |          |                      |           |         |           |
| African-American Non-English Learner                             |          |                      |           |         |           |
| African-American Non-English Learner without Disabilities        |          |                      |           |         |           |
| African-American Female  |          |                      |           |         |           |
| African-American Female without Disabilities                     |          |                      |           |         |           |
| African-American Female Non-English Learner                      |          |                      |           |         |           |
| African-American Female Non-English Learner without Disabilities |          |                      |           |         |           |
| Hispanic   | N<10     | N<10                 | N<10      | N<10    | N<10      |
| Hispanic Students with Disabilities                              |          |                      |           |         |           |
| Hispanic Students without Disabilities                           | N<10     | N<10                 | N<10      | N<10    | N<10      |
| Hispanic Non-English Learner                                     | N<10     | N<10                 | N<10      | N<10    | N<10      |
| Hispanic Non-English Learner with Disabilities                   |          |                      |           |         |           |



|   |      |       | 2020-2021 |       |       |
|---|------|-------|-----------|-------|-------|
| Hispanic Non-English Learner without Disabilities         | N<10 | N<10  | N<10      | N<10  | N<10  |
| Hispanic Female   |      |       |           |       |       |
| Hispanic Female with Disabilities                         |      |       |           |       |       |
| Hispanic Female without Disabilities                      |      |       |           |       |       |
| Hispanic Female Non-English Learner                       |      |       |           |       |       |
| Hispanic Female Non-English Learner with Disabilities     |      |       |           |       |       |
| Hispanic Female Non-English Learner without Disabilities  |      |       |           |       |       |
| Hispanic Male   | N<10 | N<10  | N<10      | N<10  | N<10  |
| Hispanic Male with Disabilities                           |      |       |           |       |       |
| Hispanic Male without Disabilities                        | N<10 | N<10  | N<10      | N<10  | N<10  |
| Hispanic Male Non-English Learner                         | N<10 | N<10  | N<10      | N<10  | N<10  |
| Hispanic Male Non-English Learner with Disabilities       |      |       |           |       |       |
| Hispanic Male Non-English Learner without Disabilities    | N<10 | N<10  | N<10      | N<10  | N<10  |
| Caucasian   | >95% | 38.78 | RV        | RV    | 22.45 |
| Caucasian Students with Disabilities                      | >95% | RV    | RV        | 26.67 | 6.67  |
| Caucasian Students without Disabilities                   | >95% | RV    | 29.41     | RV    | 29.41 |
| Caucasian English Learner                                 |      |       |           |       |       |
| Caucasian Non-English Learner                             | >95% | 38.78 | RV        | RV    | 22.45 |
| Caucasian English Learner without Disabilities            |      |       |           |       |       |
| Caucasian Non-English Learner with Disabilities           | >95% | RV    | RV        | 26.67 | 6.67  |
| Caucasian Non-English Learner without Disabilities        | >95% | RV    | 29.41     | RV    | 29.41 |
| Caucasian Female  | >95% | RV    | RV        | 22.22 | 22.22 |
| Caucasian Female with Disabilities                        | N<10 | N<10  | N<10      | N<10  | N<10  |
| Caucasian Female without Disabilities                     | >95% | RV    | RV        | 26.67 | 26.67 |
| Caucasian Female English Learner                          |      |       |           |       |       |
| Caucasian Female Non-English Learner                      | >95% | RV    | RV        | 22.22 | 22.22 |
| Caucasian Female English Learner without Disabilities     |      |       |           |       |       |
| Caucasian Female Non-English Learner with Disabilities    | N<10 | N<10  | N<10      | N<10  | N<10  |
| Caucasian Female Non-English Learner without Disabilities | >95% | RV    | RV        | 26.67 | 26.67 |
| Caucasian Male  | >95% | 38.71 | RV        | RV    | 22.58 |
| Caucasian Male with Disabilities                          | >95% | RV    | RV        | 33.33 | 8.33  |
| Caucasian Male without Disabilities                       | >95% | RV    | RV        | <5%   | 31.58 |
| Caucasian Male Non-English Learner                        | >95% | 38.71 | RV        | RV    | 22.58 |
| Caucasian Male Non-English Learner with Disabilities      | >95% | RV    | RV        | 33.33 | 8.33  |
|   |      |       |           |       |       |



|  | 2020-2021 |                      |         |         |           |  |
|--|-----------|----------------------|---------|---------|-----------|--|
|  | % Tested  | % In Need of Support | % Close | % Ready | % Exceeds |  |
| Grade 3 Mathematics  |           |                      |         |         |           |  |
| All  | >95%      | RV                   | 32.69   | 32.69   | RV        |  |
| Students with Disabilities                                       | >95%      | RV                   | RV      | 20      | 13.33     |  |
| Students without Disabilities                                    | >95%      | RV                   | 29.73   | 37.84   | RV        |  |
| English Learner  |           |                      |         |         |           |  |
| Non-English Learner  | >95%      | RV                   | 32.69   | 32.69   | RV        |  |
| English Learner Students without Disabilities                    |           |                      |         |         |           |  |
| Non-English Learner Students with Disabilities                   | >95%      | RV                   | RV      | 20      | 13.33     |  |
| Non-English Learner Students without Disabilities                | >95%      | RV                   | 29.73   | 37.84   | RV        |  |
| Female   | >95%      | RV                   | RV      | 42.11   | 10.53     |  |
| Female Students with Disabilities                                | N<10      | N<10                 | N<10    | N<10    | N<10      |  |
| Female Students without Disabilities                             | >95%      | RV                   | RV      | 50      | 12.5      |  |
| Female English Learner   |           |                      |         |         |           |  |
| Female Non-English Learner                                       | >95%      | RV                   | RV      | 42.11   | 10.53     |  |
| Female English Learner without Disabilities                      |           |                      |         |         |           |  |
| Female Non-English Learner with Disabilities                     | N<10      | N<10                 | N<10    | N<10    | N<10      |  |
| Female Non-English Learner without Disabilities                  | >95%      | RV                   | RV      | 50      | 12.5      |  |
| Male   | >95%      | RV                   | 36.36   | RV      | 18.18     |  |
| Male Students with Disabilities                                  | >95%      | RV                   | RV      | 25      | 16.67     |  |
| Male Students without Disabilities                               | >95%      | RV                   | RV      | 28.57   | 19.05     |  |
| Male English Learner   |           |                      |         |         |           |  |
| Male Non-English Learner   | >95%      | RV                   | 36.36   | RV      | 18.18     |  |
| Male English Learner without Disabilities                        |           |                      |         |         |           |  |
| Male Non-English Learner with Disabilities                       | >95%      | RV                   | RV      | 25      | 16.67     |  |
| Male Non-English Learner without Disabilities                    | >95%      | RV                   | RV      | 28.57   | 19.05     |  |
| African-American   |           |                      |         |         |           |  |
| African-American Students without Disabilities                   |           |                      |         |         |           |  |
| African-American Non-English Learner                             |           |                      |         |         |           |  |
| African-American Non-English Learner without Disabilities        |           |                      |         |         |           |  |
| African-American Female  |           |                      |         |         |           |  |
| African-American Female without Disabilities                     |           |                      |         |         |           |  |
| African-American Female Non-English Learner                      |           |                      |         |         |           |  |
| African-American Female Non-English Learner without Disabilities |           |                      |         |         |           |  |
| Hispanic   | N<10      | N<10                 | N<10    | N<10    | N<10      |  |
| Hispanic Students with Disabilities                              |           |                      |         |         |           |  |
| Hispanic Students without Disabilities                           | N<10      | N<10                 | N<10    | N<10    | N<10      |  |
| Hispanic Non-English Learner                                     | N<10      | N<10                 | N<10    | N<10    | N<10      |  |
| Hispanic Non-English Learner with Disabilities                   |           |                      |         |         |           |  |
|  |           |                      |         |         |           |  |

|   |              |      | 2020-2021 |       |       |
|---|--------------|------|-----------|-------|-------|
| Hispanic Non-English Learner without Disabilities         | N<10         | N<10 | N<10      | N<10  | N<10  |
| Hispanic Female   |              |      |           |       |       |
| Hispanic Female with Disabilities                         |              |      |           |       |       |
| Hispanic Female without Disabilities                      |              |      |           |       |       |
| Hispanic Female Non-English Learner                       |              |      |           |       |       |
| Hispanic Female Non-English Learner with Disabilities     |              |      |           |       |       |
| Hispanic Female Non-English Learner without Disabilities  |              |      |           |       |       |
| Hispanic Male   | N<10         | N<10 | N<10      | N<10  | N<10  |
| Hispanic Male with Disabilities                           |              |      |           |       |       |
| Hispanic Male without Disabilities                        | N<10         | N<10 | N<10      | N<10  | N<10  |
| Hispanic Male Non-English Learner                         | N<10         | N<10 | N<10      | N<10  | N<10  |
| Hispanic Male Non-English Learner with Disabilities       |              |      |           |       |       |
| Hispanic Male Non-English Learner without Disabilities    | N<10         | N<10 | N<10      | N<10  | N<10  |
| Caucasian   | >95%         | RV   | 34.69     | 32.65 | RV    |
| Caucasian Students with Disabilities                      | >95%         | RV   | RV        | 20    | 13.33 |
| Caucasian Students without Disabilities                   | >95%         | RV   | 32.35     | 38.24 | RV    |
| Caucasian English Learner                                 |              |      |           |       |       |
| Caucasian Non-English Learner                             | >95%         | RV   | 34.69     | 32.65 | RV    |
| Caucasian English Learner without Disabilities            |              |      |           |       |       |
| Caucasian Non-English Learner with Disabilities           | >95%         | RV   | RV        | 20    | 13.33 |
| Caucasian Non-English Learner without Disabilities        | >95%         | RV   | 32.35     | 38.24 | RV    |
| Caucasian Female  | >95%         | RV   | RV        | 38.89 | 11.11 |
| Caucasian Female with Disabilities                        | N<10         | N<10 | N<10      | N<10  | N<10  |
| Caucasian Female without Disabilities                     | >95%         | RV   | RV        | 46.67 | 13.33 |
| Caucasian Female English Learner                          |              |      |           |       |       |
| Caucasian Female Non-English Learner                      | >95%         | RV   | RV        | 38.89 | 11.11 |
| Caucasian Female English Learner without Disabilities     |              |      |           |       |       |
| Caucasian Female Non-English Learner with Disabilities    | N<10         | N<10 | N<10      | N<10  | N<10  |
| Caucasian Female Non-English Learner without Disabilities | >95%         | RV   | RV        | 46.67 | 13.33 |
| Caucasian Male  | >95%         | RV   | 38.71     | RV    | 19.35 |
| Caucasian Male with Disabilities                          | >95%         | RV   | RV        | 25    | 16.67 |
| Caucasian Male without Disabilities                       | >95%         | RV   | RV        | 31.58 | 21.05 |
| Caucasian Male Non-English Learner                        |              | RV   | 38.71     | RV    | 19.35 |
|   | >95%         | K.V  | 30.7 1    |       |       |
| Caucasian Male Non-English Learner with Disabilities      | >95%<br>>95% | RV   | RV        | 25    | 16.67 |



|  |          |                      | 2020-2021 |         |           |
|--|----------|----------------------|-----------|---------|-----------|
|  | % Tested | % In Need of Support | % Close   | % Ready | % Exceeds |
| Grade 3 Science  |          |                      |           |         |           |
| All  | >95%     | 44.23                | 21.15     | RV      | RV        |
| Students with Disabilities                                       | >95%     | RV                   | RV        | 6.67    | 13.33     |
| Students without Disabilities                                    | >95%     | 40.54                | RV        | RV      | 21.62     |
| English Learner  |          |                      |           |         |           |
| Non-English Learner  | >95%     | 44.23                | 21.15     | RV      | RV        |
| English Learner Students without Disabilities                    |          |                      |           |         |           |
| Non-English Learner Students with Disabilities                   | >95%     | RV                   | RV        | 6.67    | 13.33     |
| Non-English Learner Students without Disabilities                | >95%     | 40.54                | RV        | RV      | 21.62     |
| Female   | >95%     | RV                   | RV        | 26.32   | 10.53     |
| Female Students with Disabilities                                | N<10     | N<10                 | N<10      | N<10    | N<10      |
| Female Students without Disabilities                             | >95%     | RV                   | RV        | 31.25   | 12.5      |
| Female English Learner   |          |                      |           |         |           |
| Female Non-English Learner                                       | >95%     | RV                   | RV        | 26.32   | 10.53     |
| Female English Learner without Disabilities                      |          |                      |           |         |           |
| Female Non-English Learner with Disabilities                     | N<10     | N<10                 | N<10      | N<10    | N<10      |
| Female Non-English Learner without Disabilities                  | >95%     | RV                   | RV        | 31.25   | 12.5      |
| Male   | >95%     | 45.45                | RV        | RV      | 24.24     |
| Male Students with Disabilities                                  | >95%     | RV                   | RV        | 8.33    | 16.67     |
| Male Students without Disabilities                               | >95%     | 47.62                | RV        | RV      | 28.57     |
| Male English Learner   |          |                      |           |         |           |
| Male Non-English Learner   | >95%     | 45.45                | RV        | RV      | 24.24     |
| Male English Learner without Disabilities                        |          |                      |           |         |           |
| Male Non-English Learner with Disabilities                       | >95%     | RV                   | RV        | 8.33    | 16.67     |
| Male Non-English Learner without Disabilities                    | >95%     | 47.62                | RV        | RV      | 28.57     |
| African-American   |          |                      |           |         |           |
| African-American Students without Disabilities                   |          |                      |           |         |           |
| African-American Non-English Learner                             |          |                      |           |         |           |
| African-American Non-English Learner without Disabilities        |          |                      |           |         |           |
| African-American Female  |          |                      |           |         |           |
| African-American Female without Disabilities                     |          |                      |           |         |           |
| African-American Female Non-English Learner                      |          |                      |           |         |           |
| African-American Female Non-English Learner without Disabilities |          |                      |           |         |           |
| Hispanic   | N<10     | N<10                 | N<10      | N<10    | N<10      |
| Hispanic Students with Disabilities                              |          |                      |           |         |           |
| Hispanic Students without Disabilities                           | N<10     | N<10                 | N<10      | N<10    | N<10      |
| Hispanic Non-English Learner                                     | N<10     | N<10                 | N<10      | N<10    | N<10      |
| Hispanic Non-English Learner with Disabilities                   |          |                      |           |         |           |

|   |      |       | 2020-2021 |       |       |
|---|------|-------|-----------|-------|-------|
| Hispanic Non-English Learner without Disabilities         | N<10 | N<10  | N<10      | N<10  | N<10  |
| Hispanic Female   |      |       |           |       |       |
| Hispanic Female with Disabilities                         |      |       |           |       |       |
| Hispanic Female without Disabilities                      |      |       |           |       |       |
| Hispanic Female Non-English Learner                       |      |       |           |       |       |
| Hispanic Female Non-English Learner with Disabilities     |      |       |           |       |       |
| Hispanic Female Non-English Learner without Disabilities  |      |       |           |       |       |
| Hispanic Male   | N<10 | N<10  | N<10      | N<10  | N<10  |
| Hispanic Male with Disabilities                           |      |       |           |       |       |
| Hispanic Male without Disabilities                        | N<10 | N<10  | N<10      | N<10  | N<10  |
| Hispanic Male Non-English Learner                         | N<10 | N<10  | N<10      | N<10  | N<10  |
| Hispanic Male Non-English Learner with Disabilities       |      |       |           |       |       |
| Hispanic Male Non-English Learner without Disabilities    | N<10 | N<10  | N<10      | N<10  | N<10  |
| Caucasian   | >95% | 40.82 | 22.45     | RV    | RV    |
| Caucasian Students with Disabilities                      | >95% | RV    | RV        | 6.67  | 13.33 |
| Caucasian Students without Disabilities                   | >95% | 35.29 | RV        | RV    | 23.53 |
| Caucasian English Learner                                 |      |       |           |       |       |
| Caucasian Non-English Learner                             | >95% | 40.82 | 22.45     | RV    | RV    |
| Caucasian English Learner without Disabilities            |      |       |           |       |       |
| Caucasian Non-English Learner with Disabilities           | >95% | RV    | RV        | 6.67  | 13.33 |
| Caucasian Non-English Learner without Disabilities        | >95% | 35.29 | RV        | RV    | 23.53 |
| Caucasian Female  | >95% | RV    | RV        | 27.78 | 11.11 |
| Caucasian Female with Disabilities                        | N<10 | N<10  | N<10      | N<10  | N<10  |
| Caucasian Female without Disabilities                     | >95% | RV    | RV        | 33.33 | 13.33 |
| Caucasian Female English Learner                          |      |       |           |       |       |
| Caucasian Female Non-English Learner                      | >95% | RV    | RV        | 27.78 | 11.11 |
| Caucasian Female English Learner without Disabilities     |      |       |           |       |       |
| Caucasian Female Non-English Learner with Disabilities    | N<10 | N<10  | N<10      | N<10  | N<10  |
| Caucasian Female Non-English Learner without Disabilities | >95% | RV    | RV        | 33.33 | 13.33 |
| Caucasian Male  | >95% | 41.94 | RV        | RV    | 25.81 |
| Caucasian Male with Disabilities                          | >95% | RV    | RV        | 8.33  | 16.67 |
| Caucasian Male without Disabilities                       | >95% | RV    | RV        | 10.53 | 31.58 |
| Caucasian Male Non-English Learner                        | >95% | 41.94 | RV        | RV    | 25.81 |
| Caucasian Male Non-English Learner with Disabilities      | >95% | RV    | RV        | 8.33  | 16.67 |
|   |      |       |           |       |       |



|  |          | 2020-2021            |         |         |           |  |  |
|--|----------|----------------------|---------|---------|-----------|--|--|
|  | % Tested | % In Need of Support | % Close | % Ready | % Exceeds |  |  |
| Grade 4 English Language Arts (ELA)                              |          |                      |         |         |           |  |  |
| All  | >95%     | 24.59                | RV      | RV      | 37.7      |  |  |
| Students with Disabilities                                       | >95%     | RV                   | RV      | <5%     | 15.38     |  |  |
| Students without Disabilities                                    | >95%     | RV                   | 25      | RV      | 43.75     |  |  |
| English Learner  |          |                      |         |         |           |  |  |
| Non-English Learner  | >95%     | 24.59                | RV      | RV      | 37.7      |  |  |
| English Learner Students without Disabilities                    |          |                      |         |         |           |  |  |
| Non-English Learner Students with Disabilities                   | >95%     | RV                   | RV      | <5%     | 15.38     |  |  |
| Non-English Learner Students without Disabilities                | >95%     | RV                   | 25      | RV      | 43.75     |  |  |
| Female   | >95%     | RV                   | RV      | 12.9    | 45.16     |  |  |
| Female Students with Disabilities                                | N<10     | N<10                 | N<10    | N<10    | N<10      |  |  |
| Female Students without Disabilities                             | >95%     | RV                   | RV      | 15.38   | 50        |  |  |
| Female English Learner   |          |                      |         |         |           |  |  |
| Female Non-English Learner                                       | >95%     | RV                   | RV      | 12.9    | 45.16     |  |  |
| Female English Learner without Disabilities                      |          |                      |         |         |           |  |  |
| Female Non-English Learner with Disabilities                     | N<10     | N<10                 | N<10    | N<10    | N<10      |  |  |
| Female Non-English Learner without Disabilities                  | >95%     | RV                   | RV      | 15.38   | 50        |  |  |
| Male   | >95%     | 33.33                | RV      | RV      | 30        |  |  |
| Male Students with Disabilities                                  | N<10     | N<10                 | N<10    | N<10    | N<10      |  |  |
| Male Students without Disabilities                               | >95%     | RV                   | RV      | 22.73   | 36.36     |  |  |
| Male English Learner   |          |                      |         |         |           |  |  |
| Male Non-English Learner   | >95%     | 33.33                | RV      | RV      | 30        |  |  |
| Male English Learner without Disabilities                        |          |                      |         |         |           |  |  |
| Male Non-English Learner with Disabilities                       | N<10     | N<10                 | N<10    | N<10    | N<10      |  |  |
| Male Non-English Learner without Disabilities                    | >95%     | RV                   | RV      | 22.73   | 36.36     |  |  |
| African-American   |          |                      |         |         |           |  |  |
| African-American Students without Disabilities                   |          |                      |         |         |           |  |  |
| African-American Non-English Learner                             |          |                      |         |         |           |  |  |
| African-American Non-English Learner without Disabilities        |          |                      |         |         |           |  |  |
| African-American Female  |          |                      |         |         |           |  |  |
| African-American Female without Disabilities                     |          |                      |         |         |           |  |  |
| African-American Female Non-English Learner                      |          |                      |         |         |           |  |  |
| African-American Female Non-English Learner without Disabilities |          |                      |         |         |           |  |  |
| Hispanic   | N<10     | N<10                 | N<10    | N<10    | N<10      |  |  |
| Hispanic Students with Disabilities                              |          |                      |         |         |           |  |  |
| Hispanic Students without Disabilities                           | N<10     | N<10                 | N<10    | N<10    | N<10      |  |  |
| Hispanic Non-English Learner                                     | N<10     | N<10                 | N<10    | N<10    | N<10      |  |  |
| Hispanic Non-English Learner with Disabilities                   |          |                      |         |         |           |  |  |

| Hispanic Female with Disabilities  | I<10<br>I<10<br><br>I<10<br>I<10<br><br>I<10      |
|--|---|
| Hispanic Female with Disabilities  | <br>I<10<br>I<10<br><br>I<10<br>I<10<br><br>I<10  |
| Hispanic Female without Disabilities N<10 N<10 N<10 N<10 N<10 N<10 N<10 N<10   | I<10 |
| Hispanic Female Non-English Learner with Disabilities  | I<10<br><br>I<10<br>I<10<br><br>I<10<br>I<10      |
| Hispanic Female Non-English Learner with Disabilities <td< td=""><td><br/>I&lt;10<br/>I&lt;10<br/><br/>I&lt;10<br/>I&lt;10</td></td<>  | <br>I<10<br>I<10<br><br>I<10<br>I<10              |
| Hispanic Female Non-English Learner without Disabilities   | I<10<br>I<10<br><br>I<10<br>I<10<br>              |
| Hispanic Male         N<10         | I<10<br><br>I<10<br>I<10<br>                      |
| Hispanic Male with Disabilities  | <br>I<10<br>I<10<br><br>I<10                      |
| Hispanic Male without Disabilities         N<10         N<10 | I<10<br>I<10<br><br>I<10                          |
| Hispanic Male Non-English Learner         N<10         N<10  | I<10<br><br>I<10                                  |
| Hispanic Male Non-English Learner with Disabilities  | <br>I<10  |
| Hispanic Male Non-English Learner without Disabilities N<10 N<10 N<10 N<10 N<10 N<10 N<10 N<10   | I<10  |
| Caucasian         >95%         RV         24.14         RV         36           Caucasian Students with Disabilities         >95%         RV         RV         26.09         RV         41           Caucasian Students without Disabilities         >95%         RV         26.09         RV         41           Caucasian English Learner  -   |   |
| Caucasian Students with Disabilities         >95%         RV         RV         <5%         16           Caucasian Students without Disabilities         >95%         RV         26.09         RV         41           Caucasian English Learner <td>6.21</td>   | 6.21  |
| Caucasian Students without Disabilities         >95%         RV         26.09         RV         41           Caucasian English Learner  |   |
| Caucasian English Learner <t< td=""><td>6.67</td></t<>   | 6.67  |
| Caucasian Non-English Learner         >95%         RV         24.14         RV         36           Caucasian English Learner without Disabilities   | 1.3   |
| Caucasian English Learner without Disabilities <td>-</td>  | -   |
| Caucasian Non-English Learner with Disabilities         >95%         RV         RV         <5%         16           Caucasian Non-English Learner without Disabilities         >95%         RV         26.09         RV         41           Caucasian Female         >95%         RV         RV         13.33         43           Caucasian Female with Disabilities         N<10  | 6.21  |
| Caucasian Non-English Learner without Disabilities         >95%         RV         26.09         RV         41           Caucasian Female         >95%         RV         RV         13.33         43           Caucasian Female with Disabilities         N<10  |   |
| Caucasian Female         >95%         RV         RV         13.33         43           Caucasian Female with Disabilities         N<10   | 6.67  |
| Caucasian Female with Disabilities N<10 N<10 N<10 N<10 N<  | 1.3   |
|  | 3.33  |
| Caucasian Female without Disabilities >95% RV RV 16 48   | I<10  |
|  | 8   |
| Caucasian Female English Learner   | -   |
| Caucasian Female Non-English Learner >95% RV RV 13.33 43   | 3.33  |
| Caucasian Female English Learner without Disabilities  | -   |
| Caucasian Female Non-English Learner with Disabilities N<10 N<10 N<10 N<10 N<  | I<10  |
| Caucasian Female Non-English Learner without Disabilities >95% RV RV 16 48   | 8   |
| Caucasian Male >95% RV RV 17.86 28   | 8.57  |
| Caucasian Male with Disabilities N<10 N<10 N<10 N<10 N   | I<10  |
| Caucasian Male without Disabilities >95% RV RV 23.81 33  | 3.33  |
| Caucasian Male Non-English Learner >95% RV RV 17.86 28   | 8.57  |
| Caucasian Male Non-English Learner with Disabilities N<10 N<10 N<10 N<10 N<  | I<10  |
| Caucasian Male Non-English Learner without Disabilities >95% RV RV 23.81 33  |   |



|   | 2020-2021 |                      |         |         |           |  |
|---|-----------|----------------------|---------|---------|-----------|--|
|   | % Tested  | % In Need of Support | % Close | % Ready | % Exceeds |  |
| Grade 4 Mathematics   |           |                      |         |         |           |  |
| All   | >95%      | RV                   | 34.43   | 40.98   | RV        |  |
| Students with Disabilities  | >95%      | RV                   | RV      | 15.38   | 7.69      |  |
| Students without Disabilities                                       | >95%      | RV                   | 31.25   | 47.92   | RV        |  |
| English Learner   |           |                      |         |         |           |  |
| Non-English Learner   | >95%      | RV                   | 34.43   | 40.98   | RV        |  |
| English Learner Students without Disabilities                       |           |                      |         |         |           |  |
| Non-English Learner Students with Disabilities                      | >95%      | RV                   | RV      | 15.38   | 7.69      |  |
| Non-English Learner Students without Disabilities                   | >95%      | RV                   | 31.25   | 47.92   | RV        |  |
| Female  | >95%      | RV                   | 32.26   | 54.84   | RV        |  |
| Female Students with Disabilities                                   | N<10      | N<10                 | N<10    | N<10    | N<10      |  |
| Female Students without Disabilities                                | >95%      | RV                   | RV      | 57.69   | 11.54     |  |
| Female English Learner  |           |                      |         |         |           |  |
| Female Non-English Learner  | >95%      | RV                   | 32.26   | 54.84   | RV        |  |
| Female English Learner without Disabilities                         |           |                      |         |         |           |  |
| Female Non-English Learner with Disabilities                        | N<10      | N<10                 | N<10    | N<10    | N<10      |  |
| Female Non-English Learner without Disabilities                     | >95%      | RV                   | RV      | 57.69   | 11.54     |  |
| Male  | >95%      | RV                   | 36.67   | RV      | 23.33     |  |
| Male Students with Disabilities                                     | N<10      | N<10                 | N<10    | N<10    | N<10      |  |
| Male Students without Disabilities                                  | >95%      | RV                   | RV      | 36.36   | 27.27     |  |
| Male English Learner  |           |                      |         |         |           |  |
| Male Non-English Learner  | >95%      | RV                   | 36.67   | RV      | 23.33     |  |
| Male English Learner without Disabilities                           |           |                      |         |         |           |  |
| Male Non-English Learner with Disabilities                          | N<10      | N<10                 | N<10    | N<10    | N<10      |  |
| Male Non-English Learner without Disabilities                       | >95%      | RV                   | RV      | 36.36   | 27.27     |  |
| African-American  |           |                      |         |         |           |  |
| African-American Students without Disabilities                      |           |                      |         |         |           |  |
| African-American Non-English Learner                                |           |                      |         |         |           |  |
| African-American Non-English Learner without Disabilities           |           |                      |         |         |           |  |
| African-American Female   |           |                      |         |         |           |  |
| African-American Female without Disabilities                        |           |                      |         |         |           |  |
| African-American Female Non-English Learner                         |           |                      |         |         |           |  |
| African-American Female Non-English Learner without<br>Disabilities |           |                      |         |         |           |  |
| Hispanic  | N<10      | N<10                 | N<10    | N<10    | N<10      |  |
| Hispanic Students with Disabilities                                 |           |                      |         |         |           |  |
| Hispanic Students without Disabilities                              | N<10      | N<10                 | N<10    | N<10    | N<10      |  |
| Hispanic Non-English Learner  | N<10      | N<10                 | N<10    | N<10    | N<10      |  |
| Hispanic Non-English Learner with Disabilities                      |           |                      |         |         |           |  |

|  |        |            | 2020-2021     |            |            |
|--|--------|------------|---------------|------------|------------|
| Hispanic Non-English Learner without Disabilities  | N<10   | N<10       | N<10          | N<10       | N<10       |
| Hispanic Female  | N<10   | N<10       | N<10          | N<10       | N<10       |
| Hispanic Female with Disabilities  |        |            |               |            |            |
| Hispanic Female without Disabilities   | N<10   | N<10       | N<10          | N<10       | N<10       |
| Hispanic Female Non-English Learner  | N<10   | N<10       | N<10          | N<10       | N<10       |
| Hispanic Female Non-English Learner with Disabilities                                      |        |            |               |            |            |
| Hispanic Female Non-English Learner without Disabilities                                   | N<10   | N<10       | N<10          | N<10       | N<10       |
| Hispanic Male  | N<10   | N<10       | N<10          | N<10       | N<10       |
| Hispanic Male with Disabilities  |        |            |               |            |            |
| Hispanic Male without Disabilities   | N<10   | N<10       | N<10          | N<10       | N<10       |
| Hispanic Male Non-English Learner  | N<10   | N<10       | N<10          | N<10       | N<10       |
| Hispanic Male Non-English Learner with Disabilities  |        |            |               |            |            |
| Hispanic Male Non-English Learner without Disabilities                                     | N<10   | N<10       | N<10          | N<10       | N<10       |
| Caucasian  | >95%   | RV         | 36.21         | 39.66      | RV         |
| Caucasian Students with Disabilities   | >95%   | RV         | RV            | 16.67      | 8.33       |
| Caucasian Students without Disabilities  | >95%   | RV         | 32.61         | 45.65      | RV         |
| Caucasian English Learner  |        |            |               |            |            |
| Caucasian Non-English Learner  | >95%   | RV         | 36.21         | 39.66      | RV         |
| Caucasian English Learner without Disabilities   |        |            |               |            |            |
| Caucasian Non-English Learner with Disabilities  | >95%   | RV         | RV            | 16.67      | 8.33       |
| Caucasian Non-English Learner without Disabilities   | >95%   | RV         | 32.61         | 45.65      | RV         |
| Caucasian Female   | >95%   | RV         | 33.33         | 53.33      | RV         |
| Caucasian Female with Disabilities   | N<10   | N<10       | N<10          | N<10       | N<10       |
| Caucasian Female without Disabilities  | >95%   | RV         | RV            | 56         | 12         |
| Caucasian Female English Learner   |        |            |               |            |            |
| Caucasian Female Non-English Learner   | >95%   | RV         | 33.33         | 53.33      | RV         |
| Caucasian Female English Learner without Disabilities                                      |        |            |               |            |            |
| Caucasian Female Non-English Learner with Disabilities                                     | N<10   | N<10       | N<10          | N<10       | N<10       |
| Caucasian Female Non-English Learner without Disabilities                                  | >95%   | RV         | RV            | 56         | 12         |
| Caucasian Male   | >95%   | RV         | 39.29         | RV         | 25         |
| Caucasian Male with Disabilities   | N<10   | N<10       | N<10          | N<10       | N<10       |
| Caucasian Male without Disabilities  | >95%   | RV         | RV            | 33.33      | 28.57      |
|  | . 0070 |            |               |            |            |
| Caucasian Male Non-English Learner   | >95%   | RV         | 39.29         | RV         | 25         |
| Caucasian Male Non-English Learner<br>Caucasian Male Non-English Learner with Disabilities |        | RV<br>N<10 | 39.29<br>N<10 | RV<br>N<10 | 25<br>N<10 |



|  | 2020-2021 |                      |         |         |           |  |
|--|-----------|----------------------|---------|---------|-----------|--|
|  | % Tested  | % In Need of Support | % Close | % Ready | % Exceeds |  |
| Grade 4 Science  |           |                      |         |         |           |  |
| All  | >95%      | 29.51                | 22.95   | 31.15   | 16.39     |  |
| Students with Disabilities                                       | >95%      | RV                   | RV      | 7.69    | 7.69      |  |
| Students without Disabilities                                    | >95%      | RV                   | 25      | 37.5    | RV        |  |
| English Learner  |           |                      |         |         |           |  |
| Non-English Learner  | >95%      | 29.51                | 22.95   | 31.15   | 16.39     |  |
| English Learner Students without Disabilities                    |           |                      |         |         |           |  |
| Non-English Learner Students with Disabilities                   | >95%      | RV                   | RV      | 7.69    | 7.69      |  |
| Non-English Learner Students without Disabilities                | >95%      | RV                   | 25      | 37.5    | RV        |  |
| Female   | >95%      | RV                   | RV      | 32.26   | 12.9      |  |
| Female Students with Disabilities                                | N<10      | N<10                 | N<10    | N<10    | N<10      |  |
| Female Students without Disabilities                             | >95%      | RV                   | RV      | 38.46   | 15.38     |  |
| Female English Learner   |           |                      |         |         |           |  |
| Female Non-English Learner                                       | >95%      | RV                   | RV      | 32.26   | 12.9      |  |
| Female English Learner without Disabilities                      |           |                      |         |         |           |  |
| Female Non-English Learner with Disabilities                     | N<10      | N<10                 | N<10    | N<10    | N<10      |  |
| Female Non-English Learner without Disabilities                  | >95%      | RV                   | RV      | 38.46   | 15.38     |  |
| Male   | >95%      | RV                   | RV      | 30      | 20        |  |
| Male Students with Disabilities                                  | N<10      | N<10                 | N<10    | N<10    | N<10      |  |
| Male Students without Disabilities                               | >95%      | RV                   | RV      | 36.36   | 22.73     |  |
| Male English Learner   |           |                      |         |         |           |  |
| Male Non-English Learner   | >95%      | RV                   | RV      | 30      | 20        |  |
| Male English Learner without Disabilities                        |           |                      |         |         |           |  |
| Male Non-English Learner with Disabilities                       | N<10      | N<10                 | N<10    | N<10    | N<10      |  |
| Male Non-English Learner without Disabilities                    | >95%      | RV                   | RV      | 36.36   | 22.73     |  |
| African-American   |           |                      |         |         |           |  |
| African-American Students without Disabilities                   |           |                      |         |         |           |  |
| African-American Non-English Learner                             |           |                      |         |         |           |  |
| African-American Non-English Learner without Disabilities        |           |                      |         |         |           |  |
| African-American Female  |           |                      |         |         |           |  |
| African-American Female without Disabilities                     |           |                      |         |         |           |  |
| African-American Female Non-English Learner                      |           |                      |         |         |           |  |
| African-American Female Non-English Learner without Disabilities |           |                      |         |         |           |  |
| Hispanic   | N<10      | N<10                 | N<10    | N<10    | N<10      |  |
| Hispanic Students with Disabilities                              |           |                      |         |         |           |  |
| Hispanic Students without Disabilities                           | N<10      | N<10                 | N<10    | N<10    | N<10      |  |
| Hispanic Non-English Learner                                     | N<10      | N<10                 | N<10    | N<10    | N<10      |  |
| Hispanic Non-English Learner with Disabilities                   |           |                      |         |         |           |  |

|   |      |       | 2020-2021 |       |       |
|---|------|-------|-----------|-------|-------|
| Hispanic Non-English Learner without Disabilities         | N<10 | N<10  | N<10      | N<10  | N<10  |
| Hispanic Female   | N<10 | N<10  | N<10      | N<10  | N<10  |
| Hispanic Female with Disabilities                         |      |       |           |       |       |
| Hispanic Female without Disabilities                      | N<10 | N<10  | N<10      | N<10  | N<10  |
| Hispanic Female Non-English Learner                       | N<10 | N<10  | N<10      | N<10  | N<10  |
| Hispanic Female Non-English Learner with Disabilities     |      |       |           |       |       |
| Hispanic Female Non-English Learner without Disabilities  | N<10 | N<10  | N<10      | N<10  | N<10  |
| Hispanic Male   | N<10 | N<10  | N<10      | N<10  | N<10  |
| Hispanic Male with Disabilities                           |      |       |           |       |       |
| Hispanic Male without Disabilities                        | N<10 | N<10  | N<10      | N<10  | N<10  |
| Hispanic Male Non-English Learner                         | N<10 | N<10  | N<10      | N<10  | N<10  |
| Hispanic Male Non-English Learner with Disabilities       |      |       |           |       |       |
| Hispanic Male Non-English Learner without Disabilities    | N<10 | N<10  | N<10      | N<10  | N<10  |
| Caucasian   | >95% | 29.31 | 22.41     | 31.03 | 17.24 |
| Caucasian Students with Disabilities                      | >95% | RV    | RV        | 8.33  | 8.33  |
| Caucasian Students without Disabilities                   | >95% | RV    | 23.91     | 36.96 | RV    |
| Caucasian English Learner                                 |      |       |           |       |       |
| Caucasian Non-English Learner                             | >95% | 29.31 | 22.41     | 31.03 | 17.24 |
| Caucasian English Learner without Disabilities            |      |       |           |       |       |
| Caucasian Non-English Learner with Disabilities           | >95% | RV    | RV        | 8.33  | 8.33  |
| Caucasian Non-English Learner without Disabilities        | >95% | RV    | 23.91     | 36.96 | RV    |
| Caucasian Female  | >95% | RV    | RV        | 30    | 13.33 |
| Caucasian Female with Disabilities                        | N<10 | N<10  | N<10      | N<10  | N<10  |
| Caucasian Female without Disabilities                     | >95% | RV    | RV        | 36    | 16    |
| Caucasian Female English Learner                          |      |       |           |       |       |
| Caucasian Female Non-English Learner                      | >95% | RV    | RV        | 30    | 13.33 |
| Caucasian Female English Learner without Disabilities     |      |       |           |       |       |
| Caucasian Female Non-English Learner with Disabilities    | N<10 | N<10  | N<10      | N<10  | N<10  |
| Caucasian Female Non-English Learner without Disabilities | >95% | RV    | RV        | 36    | 16    |
| Caucasian Male  | >95% | RV    | RV        | 32.14 | 21.43 |
| Caucasian Male with Disabilities                          | N<10 | N<10  | N<10      | N<10  | N<10  |
| Caucasian Male without Disabilities                       | >95% | RV    | RV        | 38.1  | 23.81 |
| Caucasian Male Non-English Learner                        | >95% | RV    | RV        | 32.14 | 21.43 |
| Caucasian Male Non-English Learner with Disabilities      | N<10 | N<10  | N<10      | N<10  | N<10  |
| Caucasian Male Non-English Learner without Disabilities   | >95% | RV    | RV        | 38.1  | 23.81 |
|   |      |       |           |       |       |



|  | 2020-2021 |                      |         |         |           |  |
|--|-----------|----------------------|---------|---------|-----------|--|
|  | % Tested  | % In Need of Support | % Close | % Ready | % Exceeds |  |
| Grade 5 English Language Arts (ELA)                              |           |                      |         |         |           |  |
| All  | >95%      | RV                   | RV      | 29.41   | 42.65     |  |
| Students with Disabilities                                       | >95%      | RV                   | RV      | 15.38   | 7.69      |  |
| Students without Disabilities                                    | >95%      | RV                   | RV      | 32.73   | 50.91     |  |
| English Learner  | N<10      | N<10                 | N<10    | N<10    | N<10      |  |
| Non-English Learner  | >95%      | RV                   | RV      | 29.85   | 41.79     |  |
| English Learner Students without Disabilities                    | N<10      | N<10                 | N<10    | N<10    | N<10      |  |
| Non-English Learner Students with Disabilities                   | >95%      | RV                   | RV      | 15.38   | 7.69      |  |
| Non-English Learner Students without Disabilities                | >95%      | RV                   | RV      | 33.33   | 50        |  |
| Female   | >95%      | RV                   | RV      | 27.78   | 52.78     |  |
| Female Students with Disabilities                                | N<10      | N<10                 | N<10    | N<10    | N<10      |  |
| Female Students without Disabilities                             | >95%      | RV                   | RV      | 31.25   | 56.25     |  |
| Female English Learner   | N<10      | N<10                 | N<10    | N<10    | N<10      |  |
| Female Non-English Learner                                       | >95%      | RV                   | RV      | 28.57   | 51.43     |  |
| Female English Learner without Disabilities                      | N<10      | N<10                 | N<10    | N<10    | N<10      |  |
| Female Non-English Learner with Disabilities                     | N<10      | N<10                 | N<10    | N<10    | N<10      |  |
| Female Non-English Learner without Disabilities                  | >95%      | RV                   | RV      | 32.26   | 54.84     |  |
| Male   | >95%      | RV                   | RV      | 31.25   | 31.25     |  |
| Male Students with Disabilities                                  | N<10      | N<10                 | N<10    | N<10    | N<10      |  |
| Male Students without Disabilities                               | >95%      | RV                   | RV      | 34.78   | 43.48     |  |
| Male English Learner   |           |                      |         |         |           |  |
| Male Non-English Learner   | >95%      | RV                   | RV      | 31.25   | 31.25     |  |
| Male English Learner without Disabilities                        |           |                      |         |         |           |  |
| Male Non-English Learner with Disabilities                       | N<10      | N<10                 | N<10    | N<10    | N<10      |  |
| Male Non-English Learner without Disabilities                    | >95%      | RV                   | RV      | 34.78   | 43.48     |  |
| African-American   |           |                      |         |         |           |  |
| African-American Students without Disabilities                   |           |                      |         |         |           |  |
| African-American Non-English Learner                             |           |                      |         |         |           |  |
| African-American Non-English Learner without Disabilities        |           |                      |         |         |           |  |
| African-American Female  |           |                      |         |         |           |  |
| African-American Female without Disabilities                     |           |                      |         |         |           |  |
| African-American Female Non-English Learner                      |           |                      |         |         |           |  |
| African-American Female Non-English Learner without Disabilities |           |                      |         |         |           |  |
| Hispanic   | N<10      | N<10                 | N<10    | N<10    | N<10      |  |
| Hispanic Students with Disabilities                              |           |                      |         |         |           |  |
| Hispanic Students without Disabilities                           | N<10      | N<10                 | N<10    | N<10    | N<10      |  |
| Hispanic Non-English Learner                                     | N<10      | N<10                 | N<10    | N<10    | N<10      |  |
| Hispanic Non-English Learner with Disabilities                   |           |                      |         |         |           |  |

|   |      |      | 2020-2021 |       |       |
|---|------|------|-----------|-------|-------|
| Hispanic Non-English Learner without Disabilities         | N<10 | N<10 | N<10      | N<10  | N<10  |
| Hispanic Female   |      |      |           |       |       |
| Hispanic Female with Disabilities                         |      |      |           |       |       |
| Hispanic Female without Disabilities                      |      |      |           |       |       |
| Hispanic Female Non-English Learner                       |      |      |           |       |       |
| Hispanic Female Non-English Learner with Disabilities     |      |      |           |       |       |
| Hispanic Female Non-English Learner without Disabilities  |      |      |           |       |       |
| Hispanic Male   | N<10 | N<10 | N<10      | N<10  | N<10  |
| Hispanic Male with Disabilities                           |      |      |           |       |       |
| Hispanic Male without Disabilities                        | N<10 | N<10 | N<10      | N<10  | N<10  |
| Hispanic Male Non-English Learner                         | N<10 | N<10 | N<10      | N<10  | N<10  |
| Hispanic Male Non-English Learner with Disabilities       |      |      |           |       |       |
| Hispanic Male Non-English Learner without Disabilities    | N<10 | N<10 | N<10      | N<10  | N<10  |
| Caucasian   | >95% | RV   | RV        | 26.98 | 46.03 |
| Caucasian Students with Disabilities                      | >95% | RV   | RV        | 16.67 | 8.33  |
| Caucasian Students without Disabilities                   | >95% | RV   | RV        | 29.41 | 54.9  |
| Caucasian English Learner                                 | N<10 | N<10 | N<10      | N<10  | N<10  |
| Caucasian Non-English Learner                             | >95% | RV   | RV        | 27.42 | 45.16 |
| Caucasian English Learner without Disabilities            | N<10 | N<10 | N<10      | N<10  | N<10  |
| Caucasian Non-English Learner with Disabilities           | >95% | RV   | RV        | 16.67 | 8.33  |
| Caucasian Non-English Learner without Disabilities        | >95% | RV   | RV        | 30    | 54    |
| Caucasian Female  | >95% | RV   | RV        | 23.53 | 55.88 |
| Caucasian Female with Disabilities                        | N<10 | N<10 | N<10      | N<10  | N<10  |
| Caucasian Female without Disabilities                     | >95% | RV   | RV        | 26.67 | 60    |
| Caucasian Female English Learner                          | N<10 | N<10 | N<10      | N<10  | N<10  |
| Caucasian Female Non-English Learner                      | >95% | RV   | RV        | 24.24 | 54.55 |
| Caucasian Female English Learner without Disabilities     | N<10 | N<10 | N<10      | N<10  | N<10  |
| Caucasian Female Non-English Learner with Disabilities    | N<10 | N<10 | N<10      | N<10  | N<10  |
| Caucasian Female Non-English Learner without Disabilities | >95% | RV   | RV        | 27.59 | 58.62 |
| Caucasian Male  | >95% | RV   | RV        | 31.03 | 34.48 |
| Caucasian Male with Disabilities                          | N<10 | N<10 | N<10      | N<10  | N<10  |
| Caucasian Male without Disabilities                       | >95% | RV   | RV        | 33.33 | 47.62 |
| Caucasian Male Non-English Learner                        | >95% | RV   | RV        | 31.03 | 34.48 |
| Caucasian Male Non-English Learner with Disabilities      | N<10 | N<10 | N<10      | N<10  | N<10  |
| Caucasian Male Non-English Learner without Disabilities   | >95% | RV   | RV        | 33.33 | 47.62 |



|   |          | 2020-2021            |         |         |           |  |  |
|---|----------|----------------------|---------|---------|-----------|--|--|
|   | % Tested | % In Need of Support | % Close | % Ready | % Exceeds |  |  |
| Grade 5 Mathematics   |          |                      |         |         |           |  |  |
| All   | >95%     | RV                   | 22.06   | 48.53   | RV        |  |  |
| Students with Disabilities  | >95%     | RV                   | RV      | 7.69    | 15.38     |  |  |
| Students without Disabilities                                       | RV       | RV                   | RV      | 58.18   | 20        |  |  |
| English Learner   | N<10     | N<10                 | N<10    | N<10    | N<10      |  |  |
| Non-English Learner   | >95%     | RV                   | 22.39   | 49.25   | RV        |  |  |
| English Learner Students without Disabilities                       | N<10     | N<10                 | N<10    | N<10    | N<10      |  |  |
| Non-English Learner Students with Disabilities                      | >95%     | RV                   | RV      | 7.69    | 15.38     |  |  |
| Non-English Learner Students without Disabilities                   | RV       | RV                   | RV      | 59.26   | 18.52     |  |  |
| Female  | >95%     | RV                   | RV      | 55.56   | 19.44     |  |  |
| Female Students with Disabilities                                   | N<10     | N<10                 | N<10    | N<10    | N<10      |  |  |
| Female Students without Disabilities                                | >95%     | RV                   | RV      | 62.5    | 18.75     |  |  |
| Female English Learner  | N<10     | N<10                 | N<10    | N<10    | N<10      |  |  |
| Female Non-English Learner  | >95%     | RV                   | RV      | 57.14   | 17.14     |  |  |
| Female English Learner without Disabilities                         | N<10     | N<10                 | N<10    | N<10    | N<10      |  |  |
| Female Non-English Learner with Disabilities                        | N<10     | N<10                 | N<10    | N<10    | N<10      |  |  |
| Female Non-English Learner without Disabilities                     | >95%     | RV                   | RV      | 64.52   | 16.13     |  |  |
| Male  | >95%     | RV                   | RV      | 40.63   | 18.75     |  |  |
| Male Students with Disabilities                                     | N<10     | N<10                 | N<10    | N<10    | N<10      |  |  |
| Male Students without Disabilities                                  | >95%     | RV                   | RV      | 52.17   | 21.74     |  |  |
| Male English Learner  |          |                      |         |         |           |  |  |
| Male Non-English Learner  | >95%     | RV                   | RV      | 40.63   | 18.75     |  |  |
| Male English Learner without Disabilities                           |          |                      |         |         |           |  |  |
| Male Non-English Learner with Disabilities                          | N<10     | N<10                 | N<10    | N<10    | N<10      |  |  |
| Male Non-English Learner without Disabilities                       | >95%     | RV                   | RV      | 52.17   | 21.74     |  |  |
| African-American  |          |                      |         |         |           |  |  |
| African-American Students without Disabilities                      |          |                      |         |         |           |  |  |
| African-American Non-English Learner                                |          |                      |         |         |           |  |  |
| African-American Non-English Learner without Disabilities           |          |                      |         |         |           |  |  |
| African-American Female   |          |                      |         |         |           |  |  |
| African-American Female without Disabilities                        |          |                      |         |         |           |  |  |
| African-American Female Non-English Learner                         |          |                      |         |         |           |  |  |
| African-American Female Non-English Learner without<br>Disabilities |          |                      |         |         |           |  |  |
| Hispanic  | N<10     | N<10                 | N<10    | N<10    | N<10      |  |  |
| Hispanic Students with Disabilities                                 |          |                      |         |         |           |  |  |
| Hispanic Students without Disabilities                              | N<10     | N<10                 | N<10    | N<10    | N<10      |  |  |
| Hispanic Non-English Learner  | N<10     | N<10                 | N<10    | N<10    | N<10      |  |  |
| Hispanic Non-English Learner with Disabilities                      |          |                      |         |         |           |  |  |

|   |      | 2020-2021 |      |       |       |  |
|---|------|-----------|------|-------|-------|--|
| Hispanic Non-English Learner without Disabilities         | N<10 | N<10      | N<10 | N<10  | N<10  |  |
| Hispanic Female   |      |           |      |       |       |  |
| Hispanic Female with Disabilities                         |      |           |      |       |       |  |
| Hispanic Female without Disabilities                      |      |           |      |       |       |  |
| Hispanic Female Non-English Learner                       |      |           |      |       |       |  |
| Hispanic Female Non-English Learner with Disabilities     |      |           |      |       |       |  |
| Hispanic Female Non-English Learner without Disabilities  |      |           |      |       |       |  |
| Hispanic Male   | N<10 | N<10      | N<10 | N<10  | N<10  |  |
| Hispanic Male with Disabilities                           |      |           |      |       |       |  |
| Hispanic Male without Disabilities                        | N<10 | N<10      | N<10 | N<10  | N<10  |  |
| Hispanic Male Non-English Learner                         | N<10 | N<10      | N<10 | N<10  | N<10  |  |
| Hispanic Male Non-English Learner with Disabilities       |      |           |      |       |       |  |
| Hispanic Male Non-English Learner without Disabilities    | N<10 | N<10      | N<10 | N<10  | N<10  |  |
| Caucasian   | >95% | RV        | RV   | 50.79 | 20.63 |  |
| Caucasian Students with Disabilities                      | >95% | RV        | RV   | 8.33  | 16.67 |  |
| Caucasian Students without Disabilities                   | >95% | RV        | RV   | 60.78 | 21.57 |  |
| Caucasian English Learner                                 | N<10 | N<10      | N<10 | N<10  | N<10  |  |
| Caucasian Non-English Learner                             | >95% | RV        | RV   | 51.61 | 19.35 |  |
| Caucasian English Learner without Disabilities            | N<10 | N<10      | N<10 | N<10  | N<10  |  |
| Caucasian Non-English Learner with Disabilities           | >95% | RV        | RV   | 8.33  | 16.67 |  |
| Caucasian Non-English Learner without Disabilities        | >95% | RV        | RV   | 62    | 20    |  |
| Caucasian Female  | >95% | RV        | RV   | 55.88 | 20.59 |  |
| Caucasian Female with Disabilities                        | N<10 | N<10      | N<10 | N<10  | N<10  |  |
| Caucasian Female without Disabilities                     | >95% | RV        | RV   | 63.33 | 20    |  |
| Caucasian Female English Learner                          | N<10 | N<10      | N<10 | N<10  | N<10  |  |
| Caucasian Female Non-English Learner                      | >95% | RV        | RV   | 57.58 | 18.18 |  |
| Caucasian Female English Learner without Disabilities     | N<10 | N<10      | N<10 | N<10  | N<10  |  |
| Caucasian Female Non-English Learner with Disabilities    | N<10 | N<10      | N<10 | N<10  | N<10  |  |
| Caucasian Female Non-English Learner without Disabilities | >95% | RV        | RV   | 65.52 | 17.24 |  |
| Caucasian Male  | >95% | RV        | RV   | 44.83 | 20.69 |  |
| Caucasian Male with Disabilities                          | N<10 | N<10      | N<10 | N<10  | N<10  |  |
| Caucasian Male without Disabilities                       | >95% | RV        | RV   | 57.14 | 23.81 |  |
| Caucasian Male Non-English Learner                        | >95% | RV        | RV   | 44.83 | 20.69 |  |
| Caucasian Male Non-English Learner with Disabilities      | N<10 | N<10      | N<10 | N<10  | N<10  |  |
| Caucasian Male Non-English Learner without Disabilities   | >95% | RV        | RV   | 57.14 | 23.81 |  |
|   |      |           |      |       |       |  |



|  |          |                      | 2020-2021 |         |           |
|--|----------|----------------------|-----------|---------|-----------|
|  | % Tested | % In Need of Support | % Close   | % Ready | % Exceeds |
| Grade 5 Science  |          |                      |           |         |           |
| All  | >95%     | 23.53                | 19.12     | 32.35   | 25        |
| Students with Disabilities                                       | >95%     | RV                   | RV        | 7.69    | 7.69      |
| Students without Disabilities                                    | >95%     | RV                   | RV        | 38.18   | 29.09     |
| English Learner  | N<10     | N<10                 | N<10      | N<10    | N<10      |
| Non-English Learner  | >95%     | 23.88                | 19.4      | 32.84   | 23.88     |
| English Learner Students without Disabilities                    | N<10     | N<10                 | N<10      | N<10    | N<10      |
| Non-English Learner Students with Disabilities                   | >95%     | RV                   | RV        | 7.69    | 7.69      |
| Non-English Learner Students without Disabilities                | >95%     | RV                   | RV        | 38.89   | 27.78     |
| Female   | >95%     | RV                   | RV        | 27.78   | 27.78     |
| Female Students with Disabilities                                | N<10     | N<10                 | N<10      | N<10    | N<10      |
| Female Students without Disabilities                             | >95%     | RV                   | RV        | 31.25   | 28.13     |
| Female English Learner   | N<10     | N<10                 | N<10      | N<10    | N<10      |
| Female Non-English Learner                                       | >95%     | RV                   | RV        | 28.57   | 25.71     |
| Female English Learner without Disabilities                      | N<10     | N<10                 | N<10      | N<10    | N<10      |
| Female Non-English Learner with Disabilities                     | N<10     | N<10                 | N<10      | N<10    | N<10      |
| Female Non-English Learner without Disabilities                  | >95%     | RV                   | RV        | 32.26   | 25.81     |
| Male   | >95%     | RV                   | RV        | 37.5    | 21.88     |
| Male Students with Disabilities                                  | N<10     | N<10                 | N<10      | N<10    | N<10      |
| Male Students without Disabilities                               | >95%     | RV                   | RV        | 47.83   | 30.43     |
| Male English Learner   |          |                      |           |         |           |
| Male Non-English Learner   | >95%     | RV                   | RV        | 37.5    | 21.88     |
| Male English Learner without Disabilities                        |          |                      |           |         |           |
| Male Non-English Learner with Disabilities                       | N<10     | N<10                 | N<10      | N<10    | N<10      |
| Male Non-English Learner without Disabilities                    | >95%     | RV                   | RV        | 47.83   | 30.43     |
| African-American   |          |                      |           |         |           |
| African-American Students without Disabilities                   |          |                      |           |         |           |
| African-American Non-English Learner                             |          |                      |           |         |           |
| African-American Non-English Learner without Disabilities        |          |                      |           |         |           |
| African-American Female  |          |                      |           |         |           |
| African-American Female without Disabilities                     |          |                      |           |         |           |
| African-American Female Non-English Learner                      |          |                      |           |         |           |
| African-American Female Non-English Learner without Disabilities |          |                      |           |         |           |
| Hispanic   | N<10     | N<10                 | N<10      | N<10    | N<10      |
| Hispanic Students with Disabilities                              |          |                      |           |         |           |
| Hispanic Students without Disabilities                           | N<10     | N<10                 | N<10      | N<10    | N<10      |
| Hispanic Non-English Learner                                     | N<10     | N<10                 | N<10      | N<10    | N<10      |
| Hispanic Non-English Learner with Disabilities                   |          |                      |           |         |           |

|   |      | 2020-2021 |       |       |       |  |
|---|------|-----------|-------|-------|-------|--|
| Hispanic Non-English Learner without Disabilities         | N<10 | N<10      | N<10  | N<10  | N<10  |  |
| Hispanic Female   |      |           |       |       |       |  |
| Hispanic Female with Disabilities                         |      |           |       |       |       |  |
| Hispanic Female without Disabilities                      |      |           |       |       |       |  |
| Hispanic Female Non-English Learner                       |      |           |       |       |       |  |
| Hispanic Female Non-English Learner with Disabilities     |      |           |       |       |       |  |
| Hispanic Female Non-English Learner without Disabilities  |      |           |       |       |       |  |
| Hispanic Male   | N<10 | N<10      | N<10  | N<10  | N<10  |  |
| Hispanic Male with Disabilities                           |      |           |       |       |       |  |
| Hispanic Male without Disabilities                        | N<10 | N<10      | N<10  | N<10  | N<10  |  |
| Hispanic Male Non-English Learner                         | N<10 | N<10      | N<10  | N<10  | N<10  |  |
| Hispanic Male Non-English Learner with Disabilities       |      |           |       |       |       |  |
| Hispanic Male Non-English Learner without Disabilities    | N<10 | N<10      | N<10  | N<10  | N<10  |  |
| Caucasian   | >95% | 22.22     | 19.05 | 31.75 | 26.98 |  |
| Caucasian Students with Disabilities                      | >95% | RV        | RV    | 8.33  | 8.33  |  |
| Caucasian Students without Disabilities                   | >95% | RV        | RV    | 37.25 | 31.37 |  |
| Caucasian English Learner                                 | N<10 | N<10      | N<10  | N<10  | N<10  |  |
| Caucasian Non-English Learner                             | >95% | 22.58     | 19.35 | 32.26 | 25.81 |  |
| Caucasian English Learner without Disabilities            | N<10 | N<10      | N<10  | N<10  | N<10  |  |
| Caucasian Non-English Learner with Disabilities           | >95% | RV        | RV    | 8.33  | 8.33  |  |
| Caucasian Non-English Learner without Disabilities        | >95% | RV        | RV    | 38    | 30    |  |
| Caucasian Female  | >95% | RV        | RV    | 26.47 | 29.41 |  |
| Caucasian Female with Disabilities                        | N<10 | N<10      | N<10  | N<10  | N<10  |  |
| Caucasian Female without Disabilities                     | >95% | RV        | RV    | 30    | 30    |  |
| Caucasian Female English Learner                          | N<10 | N<10      | N<10  | N<10  | N<10  |  |
| Caucasian Female Non-English Learner                      | >95% | RV        | RV    | 27.27 | 27.27 |  |
| Caucasian Female English Learner without Disabilities     | N<10 | N<10      | N<10  | N<10  | N<10  |  |
| Caucasian Female Non-English Learner with Disabilities    | N<10 | N<10      | N<10  | N<10  | N<10  |  |
| Caucasian Female Non-English Learner without Disabilities | >95% | RV        | RV    | 31.03 | 27.59 |  |
| Caucasian Male  | >95% | RV        | RV    | 37.93 | 24.14 |  |
| Caucasian Male with Disabilities                          | N<10 | N<10      | N<10  | N<10  | N<10  |  |
| Caucasian Male without Disabilities                       | >95% | RV        | RV    | 47.62 | 33.33 |  |
| Caucasian Male Non-English Learner                        | >95% | RV        | RV    | 37.93 | 24.14 |  |
| Caucasian Male Non-English Learner with Disabilities      | N<10 | N<10      | N<10  | N<10  | N<10  |  |
| Caucasian Male Non-English Learner without Disabilities   | >95% | RV        | RV    | 47.62 | 33.33 |  |
|   |      |           |       |       |       |  |



|  |          | 2020-2021            |         |         |           |  |  |
|--|----------|----------------------|---------|---------|-----------|--|--|
|  | % Tested | % In Need of Support | % Close | % Ready | % Exceeds |  |  |
| Grade 6 English Language Arts (ELA)                              |          |                      |         |         |           |  |  |
| All  | >95%     | 23.81                | 25.4    | 15.87   | 34.92     |  |  |
| Students with Disabilities                                       | N<10     | N<10                 | N<10    | N<10    | N<10      |  |  |
| Students without Disabilities                                    | >95%     | RV                   | 24.07   | RV      | 40.74     |  |  |
| English Learner  | N<10     | N<10                 | N<10    | N<10    | N<10      |  |  |
| Non-English Learner  | >95%     | 24.19                | 25.81   | 16.13   | 33.87     |  |  |
| English Learner Students without Disabilities                    | N<10     | N<10                 | N<10    | N<10    | N<10      |  |  |
| Non-English Learner Students with Disabilities                   | N<10     | N<10                 | N<10    | N<10    | N<10      |  |  |
| Non-English Learner Students without Disabilities                | >95%     | RV                   | 24.53   | RV      | 39.62     |  |  |
| Female   | >95%     | RV                   | RV      | 16.67   | 43.33     |  |  |
| Female Students with Disabilities                                | N<10     | N<10                 | N<10    | N<10    | N<10      |  |  |
| Female Students without Disabilities                             | >95%     | RV                   | RV      | 18.52   | 48.15     |  |  |
| Female English Learner   | N<10     | N<10                 | N<10    | N<10    | N<10      |  |  |
| Female Non-English Learner                                       | >95%     | RV                   | RV      | 17.24   | 41.38     |  |  |
| Female English Learner without Disabilities                      | N<10     | N<10                 | N<10    | N<10    | N<10      |  |  |
| Female Non-English Learner with Disabilities                     | N<10     | N<10                 | N<10    | N<10    | N<10      |  |  |
| Female Non-English Learner without Disabilities                  | >95%     | RV                   | RV      | 19.23   | 46.15     |  |  |
| Male   | >95%     | RV                   | 33.33   | RV      | 27.27     |  |  |
| Male Students with Disabilities                                  | N<10     | N<10                 | N<10    | N<10    | N<10      |  |  |
| Male Students without Disabilities                               | >95%     | RV                   | RV      | 14.81   | 33.33     |  |  |
| Male English Learner   |          |                      |         |         |           |  |  |
| Male Non-English Learner   | >95%     | RV                   | 33.33   | RV      | 27.27     |  |  |
| Male English Learner without Disabilities                        |          |                      |         |         |           |  |  |
| Male Non-English Learner with Disabilities                       | N<10     | N<10                 | N<10    | N<10    | N<10      |  |  |
| Male Non-English Learner without Disabilities                    | >95%     | RV                   | RV      | 14.81   | 33.33     |  |  |
| African-American   |          |                      |         |         |           |  |  |
| African-American Students without Disabilities                   |          |                      |         |         |           |  |  |
| African-American Non-English Learner                             |          |                      |         |         |           |  |  |
| African-American Non-English Learner without Disabilities        |          |                      |         |         |           |  |  |
| African-American Female  |          |                      |         |         |           |  |  |
| African-American Female without Disabilities                     |          |                      |         |         |           |  |  |
| African-American Female Non-English Learner                      |          |                      |         |         |           |  |  |
| African-American Female Non-English Learner without Disabilities |          |                      |         |         |           |  |  |
| Hispanic   |          |                      |         |         |           |  |  |
| Hispanic Students with Disabilities                              |          |                      |         |         |           |  |  |
| Hispanic Students without Disabilities                           |          |                      |         |         |           |  |  |
| Hispanic Non-English Learner                                     |          |                      |         |         |           |  |  |
| Hispanic Non-English Learner with Disabilities                   |          |                      |         |         |           |  |  |

|   |      |       | 2020-2021 |       |       |
|---|------|-------|-----------|-------|-------|
| Hispanic Non-English Learner without Disabilities         |      |       |           |       |       |
| Hispanic Female   |      |       |           |       |       |
| Hispanic Female with Disabilities                         |      |       |           |       |       |
| Hispanic Female without Disabilities                      |      |       |           |       |       |
| Hispanic Female Non-English Learner                       |      |       |           |       |       |
| Hispanic Female Non-English Learner with Disabilities     |      |       |           |       |       |
| Hispanic Female Non-English Learner without Disabilities  |      |       |           |       |       |
| Hispanic Male   |      |       |           |       |       |
| Hispanic Male with Disabilities                           |      |       |           |       |       |
| Hispanic Male without Disabilities                        |      |       |           |       |       |
| Hispanic Male Non-English Learner                         |      |       |           |       |       |
| Hispanic Male Non-English Learner with Disabilities       |      |       |           |       |       |
| Hispanic Male Non-English Learner without Disabilities    |      |       |           |       |       |
| Caucasian   | >95% | 23.81 | 25.4      | 15.87 | 34.92 |
| Caucasian Students with Disabilities                      | N<10 | N<10  | N<10      | N<10  | N<10  |
| Caucasian Students without Disabilities                   | >95% | RV    | 24.07     | RV    | 40.74 |
| Caucasian English Learner                                 | N<10 | N<10  | N<10      | N<10  | N<10  |
| Caucasian Non-English Learner                             | >95% | 24.19 | 25.81     | 16.13 | 33.87 |
| Caucasian English Learner without Disabilities            | N<10 | N<10  | N<10      | N<10  | N<10  |
| Caucasian Non-English Learner with Disabilities           | N<10 | N<10  | N<10      | N<10  | N<10  |
| Caucasian Non-English Learner without Disabilities        | >95% | RV    | 24.53     | RV    | 39.62 |
| Caucasian Female  | >95% | RV    | RV        | 16.67 | 43.33 |
| Caucasian Female with Disabilities                        | N<10 | N<10  | N<10      | N<10  | N<10  |
| Caucasian Female without Disabilities                     | >95% | RV    | RV        | 18.52 | 48.15 |
| Caucasian Female English Learner                          | N<10 | N<10  | N<10      | N<10  | N<10  |
| Caucasian Female Non-English Learner                      | >95% | RV    | RV        | 17.24 | 41.38 |
| Caucasian Female English Learner without Disabilities     | N<10 | N<10  | N<10      | N<10  | N<10  |
| Caucasian Female Non-English Learner with Disabilities    | N<10 | N<10  | N<10      | N<10  | N<10  |
| Caucasian Female Non-English Learner without Disabilities | >95% | RV    | RV        | 19.23 | 46.15 |
| Caucasian Male  | >95% | RV    | 33.33     | RV    | 27.27 |
| Caucasian Male with Disabilities                          | N<10 | N<10  | N<10      | N<10  | N<10  |
| Caucasian Male without Disabilities                       | >95% | RV    | RV        | 14.81 | 33.33 |
| Caucasian Male Non-English Learner                        | >95% | RV    | 33.33     | RV    | 27.27 |
| Caucasian Male Non-English Learner with Disabilities      | N<10 | N<10  | N<10      | N<10  | N<10  |
| Caucasian Male Non-English Learner without Disabilities   | >95% | RV    | RV        | 14.81 | 33.33 |
|   |      |       |           |       |       |



|  |          |                         | 2020-2021 |         |           |
|--|----------|-------------------------|-----------|---------|-----------|
|  | % Tested | % In Need<br>of Support | % Close   | % Ready | % Exceeds |
| Grade 6 Mathematics  |          |                         |           |         |           |
| All  | >95%     | RV                      | 30.16     | 36.51   | RV        |
| Students with Disabilities                                       | N<10     | N<10                    | N<10      | N<10    | N<10      |
| Students without Disabilities                                    | RV       | RV                      | 29.63     | 42.59   | RV        |
| English Learner  | N<10     | N<10                    | N<10      | N<10    | N<10      |
| Non-English Learner  | >95%     | RV                      | 30.65     | 37.1    | RV        |
| English Learner Students without Disabilities                    | N<10     | N<10                    | N<10      | N<10    | N<10      |
| Non-English Learner Students with Disabilities                   | N<10     | N<10                    | N<10      | N<10    | N<10      |
| Non-English Learner Students without Disabilities                | RV       | RV                      | 30.19     | 43.4    | RV        |
| Female   | >95%     | RV                      | 40        | RV      | 23.33     |
| Female Students with Disabilities                                | N<10     | N<10                    | N<10      | N<10    | N<10      |
| Female Students without Disabilities                             | >95%     | RV                      | 37.04     | RV      | 25.93     |
| Female English Learner   | N<10     | N<10                    | N<10      | N<10    | N<10      |
| Female Non-English Learner                                       | >95%     | RV                      | 41.38     | RV      | 20.69     |
| Female English Learner without Disabilities                      | N<10     | N<10                    | N<10      | N<10    | N<10      |
| Female Non-English Learner with Disabilities                     | N<10     | N<10                    | N<10      | N<10    | N<10      |
| Female Non-English Learner without Disabilities                  | >95%     | RV                      | 38.46     | RV      | 23.08     |
| Male   | >95%     | RV                      | RV        | 42.42   | 21.21     |
| Male Students with Disabilities                                  | N<10     | N<10                    | N<10      | N<10    | N<10      |
| Male Students without Disabilities                               | >95%     | RV                      | RV        | 51.85   | 22.22     |
| Male English Learner   |          |                         |           |         |           |
| Male Non-English Learner   | >95%     | RV                      | RV        | 42.42   | 21.21     |
| Male English Learner without Disabilities                        |          |                         |           |         |           |
| Male Non-English Learner with Disabilities                       | N<10     | N<10                    | N<10      | N<10    | N<10      |
| Male Non-English Learner without Disabilities                    | >95%     | RV                      | RV        | 51.85   | 22.22     |
| African-American   |          |                         |           |         |           |
| African-American Students without Disabilities                   |          |                         |           |         |           |
| African-American Non-English Learner                             |          |                         |           |         |           |
| African-American Non-English Learner without Disabilities        |          |                         |           |         |           |
| African-American Female  |          |                         |           |         |           |
| African-American Female without Disabilities                     |          |                         |           |         |           |
| African-American Female Non-English Learner                      |          |                         |           |         |           |
| African-American Female Non-English Learner without Disabilities |          |                         |           |         |           |
| Hispanic   |          |                         |           |         |           |
| Hispanic Students with Disabilities                              |          |                         |           |         |           |
| Hispanic Students without Disabilities                           |          |                         |           |         |           |
| Hispanic Non-English Learner                                     |          |                         |           |         |           |
| Hispanic Non-English Learner with Disabilities                   |          |                         |           |         |           |

| panic Non-English Learner without Disabilities<br>panic Female |      |      | 2020-2021 |       |       |
|--|------|------|-----------|-------|-------|
| •  |      |      |           |       |       |
| panic Female   |      |      |           |       |       |
| F  |      |      |           |       |       |
| panic Female with Disabilities                                 |      |      |           |       |       |
| panic Female without Disabilities                              |      |      |           |       |       |
| panic Female Non-English Learner                               |      |      |           |       |       |
| panic Female Non-English Learner with Disabilities             |      |      |           |       |       |
| panic Female Non-English Learner without Disabilities          |      |      |           |       |       |
| panic Male   |      |      |           |       |       |
| panic Male with Disabilities                                   |      |      |           |       |       |
| panic Male without Disabilities                                |      |      |           |       |       |
| panic Male Non-English Learner                                 |      |      |           |       |       |
| panic Male Non-English Learner with Disabilities               |      |      |           |       |       |
| panic Male Non-English Learner without Disabilities            |      |      |           |       |       |
| ucasian  | >95% | RV   | 30.16     | 36.51 | RV    |
| ucasian Students with Disabilities                             | N<10 | N<10 | N<10      | N<10  | N<10  |
| ucasian Students without Disabilities                          | RV   | RV   | 29.63     | 42.59 | RV    |
| ucasian English Learner  | N<10 | N<10 | N<10      | N<10  | N<10  |
| ucasian Non-English Learner                                    | >95% | RV   | 30.65     | 37.1  | RV    |
| ucasian English Learner without Disabilities                   | N<10 | N<10 | N<10      | N<10  | N<10  |
| ucasian Non-English Learner with Disabilities                  | N<10 | N<10 | N<10      | N<10  | N<10  |
| ucasian Non-English Learner without Disabilities               | RV   | RV   | 30.19     | 43.4  | RV    |
| ucasian Female   | >95% | RV   | 40        | RV    | 23.33 |
| ucasian Female with Disabilities                               | N<10 | N<10 | N<10      | N<10  | N<10  |
| ucasian Female without Disabilities                            | >95% | RV   | 37.04     | RV    | 25.93 |
| ucasian Female English Learner                                 | N<10 | N<10 | N<10      | N<10  | N<10  |
| ucasian Female Non-English Learner                             | >95% | RV   | 41.38     | RV    | 20.69 |
| ucasian Female English Learner without Disabilities            | N<10 | N<10 | N<10      | N<10  | N<10  |
| ucasian Female Non-English Learner with Disabilities           | N<10 | N<10 | N<10      | N<10  | N<10  |
| ucasian Female Non-English Learner without Disabilities        | >95% | RV   | 38.46     | RV    | 23.08 |
| ucasian Male   | >95% | RV   | RV        | 42.42 | 21.21 |
| ucasian Male with Disabilities                                 | N<10 | N<10 | N<10      | N<10  | N<10  |
| ucasian Male without Disabilities                              | >95% | RV   | RV        | 51.85 | 22.22 |
| ucasian Male Non-English Learner                               | >95% | RV   | RV        | 42.42 | 21.21 |
| ucasian Male Non-English Learner with Disabilities             | N<10 | N<10 | N<10      | N<10  | N<10  |
| ucasian Male Non-English Learner without Disabilities          | >95% | RV   | RV        | 51.85 | 22.22 |



|  |          |                         | 2020-2021 |         |           |
|--|----------|-------------------------|-----------|---------|-----------|
|  | % Tested | % In Need<br>of Support | % Close   | % Ready | % Exceeds |
| Grade 6 Science  |          |                         |           |         |           |
| All  | >95%     | 28.57                   | RV        | RV      | 30.16     |
| Students with Disabilities                                       | N<10     | N<10                    | N<10      | N<10    | N<10      |
| Students without Disabilities                                    | >95%     | RV                      | RV        | 31.48   | 33.33     |
| English Learner  | N<10     | N<10                    | N<10      | N<10    | N<10      |
| Non-English Learner  | >95%     | 29.03                   | RV        | RV      | 29.03     |
| English Learner Students without Disabilities                    | N<10     | N<10                    | N<10      | N<10    | N<10      |
| Non-English Learner Students with Disabilities                   | N<10     | N<10                    | N<10      | N<10    | N<10      |
| Non-English Learner Students without Disabilities                | >95%     | RV                      | RV        | 32.08   | 32.08     |
| Female   | >95%     | 33.33                   | RV        | RV      | 30        |
| Female Students with Disabilities                                | N<10     | N<10                    | N<10      | N<10    | N<10      |
| Female Students without Disabilities                             | >95%     | RV                      | RV        | 29.63   | 33.33     |
| Female English Learner   | N<10     | N<10                    | N<10      | N<10    | N<10      |
| Female Non-English Learner                                       | >95%     | 34.48                   | RV        | RV      | 27.59     |
| Female English Learner without Disabilities                      | N<10     | N<10                    | N<10      | N<10    | N<10      |
| Female Non-English Learner with Disabilities                     | N<10     | N<10                    | N<10      | N<10    | N<10      |
| Female Non-English Learner without Disabilities                  | >95%     | RV                      | RV        | 30.77   | 30.77     |
| Male   | >95%     | RV                      | RV        | 27.27   | 30.3      |
| Male Students with Disabilities                                  | N<10     | N<10                    | N<10      | N<10    | N<10      |
| Male Students without Disabilities                               | >95%     | RV                      | RV        | 33.33   | 33.33     |
| Male English Learner   |          |                         |           |         |           |
| Male Non-English Learner   | >95%     | RV                      | RV        | 27.27   | 30.3      |
| Male English Learner without Disabilities                        |          |                         |           |         |           |
| Male Non-English Learner with Disabilities                       | N<10     | N<10                    | N<10      | N<10    | N<10      |
| Male Non-English Learner without Disabilities                    | >95%     | RV                      | RV        | 33.33   | 33.33     |
| African-American   |          |                         |           |         |           |
| African-American Students without Disabilities                   |          |                         |           |         |           |
| African-American Non-English Learner                             |          |                         |           |         |           |
| African-American Non-English Learner without Disabilities        |          |                         |           |         |           |
| African-American Female  |          |                         |           |         |           |
| African-American Female without Disabilities                     |          |                         |           |         |           |
| African-American Female Non-English Learner                      |          |                         |           |         |           |
| African-American Female Non-English Learner without Disabilities |          |                         |           |         |           |
| Hispanic   |          |                         |           |         |           |
| Hispanic Students with Disabilities                              |          |                         |           |         |           |
| Hispanic Students without Disabilities                           |          |                         |           |         |           |
| Hispanic Non-English Learner                                     |          |                         |           |         |           |
| Hispanic Non-English Learner with Disabilities                   |          |                         |           |         |           |

| Hispanic Female with Disabilities   |   | 2020-2021 |       |      |       |       |  |
|---|---|-----------|-------|------|-------|-------|--|
| Ispanic Female with Disabilities  | Hispanic Non-English Learner without Disabilities         |           |       |      |       |       |  |
| Inspanic Female without Disabilities   .  | Hispanic Female   |           |       |      |       |       |  |
| Inspanic Female Non-English Learner with Disabilities   | Hispanic Female with Disabilities                         |           |       |      |       |       |  |
| Inspanic Female Non-English Learner with Disabilities   | Hispanic Female without Disabilities                      |           |       |      |       |       |  |
| Ispanic Female Non-English Learner without Disabilities   | Hispanic Female Non-English Learner                       |           |       |      |       |       |  |
| Inspanic Male   | Hispanic Female Non-English Learner with Disabilities     |           |       |      |       |       |  |
| Inspanic Male with Disabilities   | Hispanic Female Non-English Learner without Disabilities  |           |       |      |       |       |  |
| Inspanic Male without Disabilities  | Hispanic Male   |           |       |      |       |       |  |
| Inspanic Male Non-English Learner with Disabilities   | Hispanic Male with Disabilities                           |           |       |      |       |       |  |
|   | Hispanic Male without Disabilities                        |           |       |      |       |       |  |
| Spanic Male Non-English Learner without Disabilities  | Hispanic Male Non-English Learner                         |           |       |      |       |       |  |
| Caucasian         >95%         28.57         RV         RV         30.16           Caucasian Students with Disabilities         N<10  | Hispanic Male Non-English Learner with Disabilities       |           |       |      |       |       |  |
| Caucasian Students with Disabilities         N<10         N<10        | Hispanic Male Non-English Learner without Disabilities    |           |       |      |       |       |  |
| Caucasian Students without Disabilities         >95%         RV         RV         31.48         33.33           Caucasian English Learner         N<10   | Caucasian   | >95%      | 28.57 | RV   | RV    | 30.16 |  |
| Caucasian English Learner         N<10                   | Caucasian Students with Disabilities                      | N<10      | N<10  | N<10 | N<10  | N<10  |  |
| Caucasian Non-English Learner         >95%         29.03         RV         RV         29.03           Caucasian English Learner without Disabilities         N<10  | Caucasian Students without Disabilities                   | >95%      | RV    | RV   | 31.48 | 33.33 |  |
| Caucasian English Learner without Disabilities         N<10         N | Caucasian English Learner                                 | N<10      | N<10  | N<10 | N<10  | N<10  |  |
| Caucasian Non-English Learner with Disabilities         N<10          | Caucasian Non-English Learner                             | >95%      | 29.03 | RV   | RV    | 29.03 |  |
| Caucasian Non-English Learner without Disabilities         >95%         RV         RV         32.08         32.08           Caucasian Female         >95%         33.33         RV         RV         30           Caucasian Female with Disabilities         N<10  | Caucasian English Learner without Disabilities            | N<10      | N<10  | N<10 | N<10  | N<10  |  |
| Caucasian Female         >95%         33.33         RV         RV         30           Caucasian Female with Disabilities         N<10  | Caucasian Non-English Learner with Disabilities           | N<10      | N<10  | N<10 | N<10  | N<10  |  |
| Caucasian Female with Disabilities         N<10          | Caucasian Non-English Learner without Disabilities        | >95%      | RV    | RV   | 32.08 | 32.08 |  |
| Caucasian Female without Disabilities         >95%         RV         RV         29.63         33.33           Caucasian Female English Learner         N<10  | Caucasian Female  | >95%      | 33.33 | RV   | RV    | 30    |  |
| Caucasian Female English Learner         N<10            | Caucasian Female with Disabilities                        | N<10      | N<10  | N<10 | N<10  | N<10  |  |
| Caucasian Female Non-English Learner without Disabilities         N<10  | Caucasian Female without Disabilities                     | >95%      | RV    | RV   | 29.63 | 33.33 |  |
| Caucasian Female English Learner without Disabilities         N<10         N<10    | Caucasian Female English Learner                          | N<10      | N<10  | N<10 | N<10  | N<10  |  |
| Caucasian Female Non-English Learner with Disabilities         N<10         N<10   | Caucasian Female Non-English Learner                      | >95%      | 34.48 | RV   | RV    | 27.59 |  |
| Caucasian Female Non-English Learner without Disabilities         >95%         RV         RV         30.77         30.77           Caucasian Male         >95%         RV         RV         27.27         30.3           Caucasian Male with Disabilities         N<10   | Caucasian Female English Learner without Disabilities     | N<10      | N<10  | N<10 | N<10  | N<10  |  |
| Caucasian Male         >95%         RV         RV         27.27         30.3           Caucasian Male with Disabilities         N<10  | Caucasian Female Non-English Learner with Disabilities    | N<10      | N<10  | N<10 | N<10  | N<10  |  |
| Caucasian Male with Disabilities         N<10            | Caucasian Female Non-English Learner without Disabilities | >95%      | RV    | RV   | 30.77 | 30.77 |  |
| Caucasian Male without Disabilities         >95%         RV         RV         33.33         33.33           Caucasian Male Non-English Learner         >95%         RV         RV         27.27         30.3           Caucasian Male Non-English Learner with Disabilities         N<10   | Caucasian Male  | >95%      | RV    | RV   | 27.27 | 30.3  |  |
| Caucasian Male Non-English Learner >95% RV RV 27.27 30.3 Caucasian Male Non-English Learner with Disabilities N<10 N<10 N<10 N<10 N<10  | Caucasian Male with Disabilities                          | N<10      | N<10  | N<10 | N<10  | N<10  |  |
| Caucasian Male Non-English Learner with Disabilities N<10 N<10 N<10 N<10 N<10   | Caucasian Male without Disabilities                       | >95%      | RV    | RV   | 33.33 | 33.33 |  |
| •   | Caucasian Male Non-English Learner                        | >95%      | RV    | RV   | 27.27 | 30.3  |  |
| Caucasian Male Non-English Learner without Disabilities >95% RV RV 33.33 33.33  | Caucasian Male Non-English Learner with Disabilities      | N<10      | N<10  | N<10 | N<10  | N<10  |  |
|   | Caucasian Male Non-English Learner without Disabilities   | >95%      | RV    | RV   | 33.33 | 33.33 |  |



|   |          |                         | 2020-2021 |         |           |
|---|----------|-------------------------|-----------|---------|-----------|
|   | % Tested | % In Need<br>of Support | % Close   | % Ready | % Exceeds |
| Grade 7 English Language Arts (ELA)                                 |          |                         |           |         |           |
| All   | >95%     | 24.1                    | 25.3      | 20.48   | 30.12     |
| Students with Disabilities  | N<10     | N<10                    | N<10      | N<10    | N<10      |
| Students without Disabilities                                       | >95%     | 17.57                   | 25.68     | 22.97   | 33.78     |
| English Learner   |          |                         |           |         |           |
| Non-English Learner   | >95%     | 24.1                    | 25.3      | 20.48   | 30.12     |
| English Learner Students without Disabilities                       |          |                         |           |         |           |
| Non-English Learner Students with Disabilities                      | N<10     | N<10                    | N<10      | N<10    | N<10      |
| Non-English Learner Students without Disabilities                   | >95%     | 17.57                   | 25.68     | 22.97   | 33.78     |
| Female  | >95%     | RV                      | RV        | 27.27   | 48.48     |
| Female Students with Disabilities                                   | N<10     | N<10                    | N<10      | N<10    | N<10      |
| Female Students without Disabilities                                | >95%     | RV                      | RV        | 29.03   | 51.61     |
| Female English Learner  |          |                         |           |         |           |
| Female Non-English Learner  | >95%     | RV                      | RV        | 27.27   | 48.48     |
| Female English Learner without Disabilities                         |          |                         |           |         |           |
| Female Non-English Learner with Disabilities                        | N<10     | N<10                    | N<10      | N<10    | N<10      |
| Female Non-English Learner without Disabilities                     | >95%     | RV                      | RV        | 29.03   | 51.61     |
| Male  | >95%     | 32                      | 34        | RV      | RV        |
| Male Students with Disabilities                                     | N<10     | N<10                    | N<10      | N<10    | N<10      |
| Male Students without Disabilities                                  | >95%     | 23.26                   | 37.21     | RV      | RV        |
| Male English Learner  |          |                         |           |         |           |
| Male Non-English Learner  | >95%     | 32                      | 34        | RV      | RV        |
| Male English Learner without Disabilities                           |          |                         |           |         |           |
| Male Non-English Learner with Disabilities                          | N<10     | N<10                    | N<10      | N<10    | N<10      |
| Male Non-English Learner without Disabilities                       | >95%     | 23.26                   | 37.21     | RV      | RV        |
| African-American  |          |                         |           |         |           |
| African-American Students without Disabilities                      |          |                         |           |         |           |
| African-American Non-English Learner                                |          |                         |           |         |           |
| African-American Non-English Learner without Disabilities           |          |                         |           |         |           |
| African-American Female   |          |                         |           |         |           |
| African-American Female without Disabilities                        |          |                         |           |         |           |
| African-American Female Non-English Learner                         |          |                         |           |         |           |
| African-American Female Non-English Learner without<br>Disabilities |          |                         |           |         |           |
| Hispanic  | N<10     | N<10                    | N<10      | N<10    | N<10      |
| Hispanic Students with Disabilities                                 |          |                         |           |         |           |
| Hispanic Students without Disabilities                              | N<10     | N<10                    | N<10      | N<10    | N<10      |
| Hispanic Non-English Learner  | N<10     | N<10                    | N<10      | N<10    | N<10      |
| Hispanic Non-English Learner with Disabilities                      |          |                         |           |         |           |

|   |      |            | 2020-2021  |            |            |
|---|------|------------|------------|------------|------------|
| Hispanic Non-English Learner without Disabilities                                       | N<10 | N<10       | N<10       | N<10       | N<10       |
| Hispanic Female   | N<10 | N<10       | N<10       | N<10       | N<10       |
| Hispanic Female with Disabilities   |      |            |            |            |            |
| Hispanic Female without Disabilities  | N<10 | N<10       | N<10       | N<10       | N<10       |
| Hispanic Female Non-English Learner   | N<10 | N<10       | N<10       | N<10       | N<10       |
| Hispanic Female Non-English Learner with Disabilities                                   |      |            |            |            |            |
| Hispanic Female Non-English Learner without Disabilities                                | N<10 | N<10       | N<10       | N<10       | N<10       |
| Hispanic Male   |      |            |            |            |            |
| Hispanic Male with Disabilities   |      |            |            |            |            |
| Hispanic Male without Disabilities  |      |            |            |            |            |
| Hispanic Male Non-English Learner   |      |            |            |            |            |
| Hispanic Male Non-English Learner with Disabilities                                     |      |            |            |            |            |
| Hispanic Male Non-English Learner without Disabilities                                  |      |            |            |            |            |
| Caucasian   | >95% | 25.32      | 26.58      | 17.72      | 30.38      |
| Caucasian Students with Disabilities  | N<10 | N<10       | N<10       | N<10       | N<10       |
| Caucasian Students without Disabilities   | >95% | 18.57      | 27.14      | 20         | 34.29      |
| Caucasian English Learner   |      |            |            |            |            |
| Caucasian Non-English Learner   | >95% | 25.32      | 26.58      | 17.72      | 30.38      |
| Caucasian English Learner without Disabilities  |      |            |            |            |            |
| Caucasian Non-English Learner with Disabilities   | N<10 | N<10       | N<10       | N<10       | N<10       |
| Caucasian Non-English Learner without Disabilities                                      | >95% | 18.57      | 27.14      | 20         | 34.29      |
| Caucasian Female  | >95% | RV         | RV         | 20.69      | 51.72      |
| Caucasian Female with Disabilities  | N<10 | N<10       | N<10       | N<10       | N<10       |
| Caucasian Female without Disabilities   | >95% | RV         | RV         | 22.22      | 55.56      |
| Caucasian Female English Learner  |      |            |            |            |            |
| Caucasian Female Non-English Learner  | >95% | RV         | RV         | 20.69      | 51.72      |
| Caucasian Female English Learner without Disabilities                                   |      |            |            |            |            |
| Caucasian Female Non-English Learner with Disabilities                                  | N<10 | N<10       | N<10       | N<10       | N<10       |
| Caucasian Female Non-English Learner without Disabilities                               | >95% | RV         | RV         | 22.22      | 55.56      |
| Caucasian Male  | >95% | 32         | 34         | RV         | RV         |
| Caucasian Male with Disabilities  | N<10 | N<10       | N<10       | N<10       | N<10       |
| Caucasian Male without Disabilities   | >95% | 23.26      | 37.21      | RV         | RV         |
|   |      |            |            |            |            |
| Caucasian Male Non-English Learner  | >95% | 32         | 34         | RV         | RV         |
| Caucasian Male Non-English Learner Caucasian Male Non-English Learner with Disabilities |      | 32<br>N<10 | 34<br>N<10 | RV<br>N<10 | RV<br>N<10 |



|  |          |                      | 2020-2021 |         |           |
|--|----------|----------------------|-----------|---------|-----------|
|  | % Tested | % In Need of Support | % Close   | % Ready | % Exceeds |
| Grade 7 Mathematics  |          |                      |           |         |           |
| All  | >95%     | 15.66                | 32.53     | 30.12   | 21.69     |
| Students with Disabilities                                       | N<10     | N<10                 | N<10      | N<10    | N<10      |
| Students without Disabilities                                    | >95%     | RV                   | 35.14     | 33.78   | RV        |
| English Learner  |          |                      |           |         |           |
| Non-English Learner  | >95%     | 15.66                | 32.53     | 30.12   | 21.69     |
| English Learner Students without Disabilities                    |          |                      |           |         |           |
| Non-English Learner Students with Disabilities                   | N<10     | N<10                 | N<10      | N<10    | N<10      |
| Non-English Learner Students without Disabilities                | >95%     | RV                   | 35.14     | 33.78   | RV        |
| Female   | >95%     | RV                   | RV        | 30.3    | 36.36     |
| Female Students with Disabilities                                | N<10     | N<10                 | N<10      | N<10    | N<10      |
| Female Students without Disabilities                             | >95%     | RV                   | RV        | 32.26   | 38.71     |
| Female English Learner   |          |                      |           |         |           |
| Female Non-English Learner                                       | >95%     | RV                   | RV        | 30.3    | 36.36     |
| Female English Learner without Disabilities                      |          |                      |           |         |           |
| Female Non-English Learner with Disabilities                     | N<10     | N<10                 | N<10      | N<10    | N<10      |
| Female Non-English Learner without Disabilities                  | >95%     | RV                   | RV        | 32.26   | 38.71     |
| Male   | >95%     | RV                   | 36        | 30      | RV        |
| Male Students with Disabilities                                  | N<10     | N<10                 | N<10      | N<10    | N<10      |
| Male Students without Disabilities                               | >95%     | RV                   | 41.86     | 34.88   | RV        |
| Male English Learner   |          |                      |           |         |           |
| Male Non-English Learner   | >95%     | RV                   | 36        | 30      | RV        |
| Male English Learner without Disabilities                        |          |                      |           |         |           |
| Male Non-English Learner with Disabilities                       | N<10     | N<10                 | N<10      | N<10    | N<10      |
| Male Non-English Learner without Disabilities                    | >95%     | RV                   | 41.86     | 34.88   | RV        |
| African-American   |          |                      |           |         |           |
| African-American Students without Disabilities                   |          |                      |           |         |           |
| African-American Non-English Learner                             |          |                      |           |         |           |
| African-American Non-English Learner without Disabilities        |          |                      |           |         |           |
| African-American Female  |          |                      |           |         |           |
| African-American Female without Disabilities                     |          |                      |           |         |           |
| African-American Female Non-English Learner                      |          |                      |           |         |           |
| African-American Female Non-English Learner without Disabilities |          |                      |           |         |           |
| Hispanic   | N<10     | N<10                 | N<10      | N<10    | N<10      |
| Hispanic Students with Disabilities                              |          |                      |           |         |           |
| Hispanic Students without Disabilities                           | N<10     | N<10                 | N<10      | N<10    | N<10      |
| Hispanic Non-English Learner                                     | N<10     | N<10                 | N<10      | N<10    | Nado      |
|  |          | 14 - 10              | 14-10     | N-10    | N<10      |

|   |      |       | 2020-2021 |       |       |
|---|------|-------|-----------|-------|-------|
| Hispanic Non-English Learner without Disabilities         | N<10 | N<10  | N<10      | N<10  | N<10  |
| Hispanic Female   | N<10 | N<10  | N<10      | N<10  | N<10  |
| Hispanic Female with Disabilities                         |      |       |           |       |       |
| Hispanic Female without Disabilities                      | N<10 | N<10  | N<10      | N<10  | N<10  |
| Hispanic Female Non-English Learner                       | N<10 | N<10  | N<10      | N<10  | N<10  |
| Hispanic Female Non-English Learner with Disabilities     |      |       |           |       |       |
| Hispanic Female Non-English Learner without Disabilities  | N<10 | N<10  | N<10      | N<10  | N<10  |
| Hispanic Male   |      |       |           |       |       |
| Hispanic Male with Disabilities                           |      |       |           |       |       |
| Hispanic Male without Disabilities                        |      |       |           |       |       |
| Hispanic Male Non-English Learner                         |      |       |           |       |       |
| Hispanic Male Non-English Learner with Disabilities       |      |       |           |       |       |
| Hispanic Male Non-English Learner without Disabilities    |      |       |           |       |       |
| Caucasian   | >95% | 16.46 | 32.91     | 30.38 | 20.25 |
| Caucasian Students with Disabilities                      | N<10 | N<10  | N<10      | N<10  | N<10  |
| Caucasian Students without Disabilities                   | >95% | RV    | 35.71     | 34.29 | RV    |
| Caucasian English Learner                                 |      |       |           |       |       |
| Caucasian Non-English Learner                             | >95% | 16.46 | 32.91     | 30.38 | 20.25 |
| Caucasian English Learner without Disabilities            |      |       |           |       |       |
| Caucasian Non-English Learner with Disabilities           | N<10 | N<10  | N<10      | N<10  | N<10  |
| Caucasian Non-English Learner without Disabilities        | >95% | RV    | 35.71     | 34.29 | RV    |
| Caucasian Female  | >95% | RV    | RV        | 31.03 | 34.48 |
| Caucasian Female with Disabilities                        | N<10 | N<10  | N<10      | N<10  | N<10  |
| Caucasian Female without Disabilities                     | >95% | RV    | RV        | 33.33 | 37.04 |
| Caucasian Female English Learner                          |      |       |           |       |       |
| Caucasian Female Non-English Learner                      | >95% | RV    | RV        | 31.03 | 34.48 |
| Caucasian Female English Learner without Disabilities     |      |       |           |       |       |
| Caucasian Female Non-English Learner with Disabilities    | N<10 | N<10  | N<10      | N<10  | N<10  |
| Caucasian Female Non-English Learner without Disabilities | >95% | RV    | RV        | 33.33 | 37.04 |
| Caucasian Male  | >95% | RV    | 36        | 30    | RV    |
| Caucasian Male with Disabilities                          | N<10 | N<10  | N<10      | N<10  | N<10  |
| Caucasian Male without Disabilities                       | >95% | RV    | 41.86     | 34.88 | RV    |
| Caucasian Male Non-English Learner                        | >95% | RV    | 36        | 30    | RV    |
| Caucasian Male Non-English Learner with Disabilities      | N<10 | N<10  | N<10      | N<10  | N<10  |
| Caucasian Male Non-English Learner without Disabilities   | >95% | RV    | 41.86     | 34.88 | RV    |



|   | 2020-2021 |                      |         |         |           |  |
|---|-----------|----------------------|---------|---------|-----------|--|
|   | % Tested  | % In Need of Support | % Close | % Ready | % Exceeds |  |
| Grade 7 Science   |           |                      |         |         |           |  |
| All   | >95%      | 25.3                 | 19.28   | 28.92   | 26.51     |  |
| Students with Disabilities  | N<10      | N<10                 | N<10    | N<10    | N<10      |  |
| Students without Disabilities                                       | >95%      | 18.92                | 20.27   | 31.08   | 29.73     |  |
| English Learner   |           |                      |         |         |           |  |
| Non-English Learner   | >95%      | 25.3                 | 19.28   | 28.92   | 26.51     |  |
| English Learner Students without Disabilities                       |           |                      |         |         |           |  |
| Non-English Learner Students with Disabilities                      | N<10      | N<10                 | N<10    | N<10    | N<10      |  |
| Non-English Learner Students without Disabilities                   | >95%      | 18.92                | 20.27   | 31.08   | 29.73     |  |
| Female  | >95%      | RV                   | RV      | 33.33   | 36.36     |  |
| Female Students with Disabilities                                   | N<10      | N<10                 | N<10    | N<10    | N<10      |  |
| Female Students without Disabilities                                | >95%      | RV                   | RV      | 35.48   | 38.71     |  |
| Female English Learner  |           |                      |         |         |           |  |
| Female Non-English Learner  | >95%      | RV                   | RV      | 33.33   | 36.36     |  |
| Female English Learner without Disabilities                         |           |                      |         |         |           |  |
| Female Non-English Learner with Disabilities                        | N<10      | N<10                 | N<10    | N<10    | N<10      |  |
| Female Non-English Learner without Disabilities                     | >95%      | RV                   | RV      | 35.48   | 38.71     |  |
| Male  | >95%      | 32                   | 22      | 26      | 20        |  |
| Male Students with Disabilities                                     | N<10      | N<10                 | N<10    | N<10    | N<10      |  |
| Male Students without Disabilities                                  | >95%      | 23.26                | 25.58   | 27.91   | 23.26     |  |
| Male English Learner  |           |                      |         |         |           |  |
| Male Non-English Learner  | >95%      | 32                   | 22      | 26      | 20        |  |
| Male English Learner without Disabilities                           |           |                      |         |         |           |  |
| Male Non-English Learner with Disabilities                          | N<10      | N<10                 | N<10    | N<10    | N<10      |  |
| Male Non-English Learner without Disabilities                       | >95%      | 23.26                | 25.58   | 27.91   | 23.26     |  |
| African-American  |           |                      |         |         |           |  |
| African-American Students without Disabilities                      |           |                      |         |         |           |  |
| African-American Non-English Learner                                |           |                      |         |         |           |  |
| African-American Non-English Learner without Disabilities           |           |                      |         |         |           |  |
| African-American Female   |           |                      |         |         |           |  |
| African-American Female without Disabilities                        |           |                      |         |         |           |  |
| African-American Female Non-English Learner                         |           |                      |         |         |           |  |
| African-American Female Non-English Learner without<br>Disabilities |           |                      |         |         |           |  |
| Hispanic  | N<10      | N<10                 | N<10    | N<10    | N<10      |  |
| Hispanic Students with Disabilities                                 |           |                      |         |         |           |  |
| Hispanic Students without Disabilities                              | N<10      | N<10                 | N<10    | N<10    | N<10      |  |
| Hispanic Non-English Learner  | N<10      | N<10                 | N<10    | N<10    | N<10      |  |
| Hispanic Non-English Learner with Disabilities                      |           |                      |         |         |           |  |

|   |      |       | 2020-2021 |       |       |
|---|------|-------|-----------|-------|-------|
| Hispanic Non-English Learner without Disabilities         | N<10 | N<10  | N<10      | N<10  | N<10  |
| Hispanic Female   | N<10 | N<10  | N<10      | N<10  | N<10  |
| Hispanic Female with Disabilities                         |      |       |           |       |       |
| Hispanic Female without Disabilities                      | N<10 | N<10  | N<10      | N<10  | N<10  |
| Hispanic Female Non-English Learner                       | N<10 | N<10  | N<10      | N<10  | N<10  |
| Hispanic Female Non-English Learner with Disabilities     |      |       |           |       |       |
| Hispanic Female Non-English Learner without Disabilities  | N<10 | N<10  | N<10      | N<10  | N<10  |
| Hispanic Male   |      |       |           |       |       |
| Hispanic Male with Disabilities                           |      |       |           |       |       |
| Hispanic Male without Disabilities                        |      |       |           |       |       |
| Hispanic Male Non-English Learner                         |      |       |           |       |       |
| Hispanic Male Non-English Learner with Disabilities       |      |       |           |       |       |
| Hispanic Male Non-English Learner without Disabilities    |      |       |           |       |       |
| Caucasian   | >95% | 26.58 | 20.25     | 26.58 | 26.58 |
| Caucasian Students with Disabilities                      | N<10 | N<10  | N<10      | N<10  | N<10  |
| Caucasian Students without Disabilities                   | >95% | 20    | 21.43     | 28.57 | 30    |
| Caucasian English Learner                                 |      |       |           |       |       |
| Caucasian Non-English Learner                             | >95% | 26.58 | 20.25     | 26.58 | 26.58 |
| Caucasian English Learner without Disabilities            |      |       |           |       |       |
| Caucasian Non-English Learner with Disabilities           | N<10 | N<10  | N<10      | N<10  | N<10  |
| Caucasian Non-English Learner without Disabilities        | >95% | 20    | 21.43     | 28.57 | 30    |
| Caucasian Female  | >95% | RV    | RV        | 27.59 | 37.93 |
| Caucasian Female with Disabilities                        | N<10 | N<10  | N<10      | N<10  | N<10  |
| Caucasian Female without Disabilities                     | >95% | RV    | RV        | 29.63 | 40.74 |
| Caucasian Female English Learner                          |      |       |           |       |       |
| Caucasian Female Non-English Learner                      | >95% | RV    | RV        | 27.59 | 37.93 |
| Caucasian Female English Learner without Disabilities     |      |       |           |       |       |
| Caucasian Female Non-English Learner with Disabilities    | N<10 | N<10  | N<10      | N<10  | N<10  |
| Caucasian Female Non-English Learner without Disabilities | >95% | RV    | RV        | 29.63 | 40.74 |
| Caucasian Male  | >95% | 32    | 22        | 26    | 20    |
| Caucasian Male with Disabilities                          | N<10 | N<10  | N<10      | N<10  | N<10  |
| Caucasian Male without Disabilities                       | >95% | 23.26 | 25.58     | 27.91 | 23.26 |
| Caucasian Male Non-English Learner                        | >95% | 32    | 22        | 26    | 20    |
| Caucasian Male Non-English Learner with Disabilities      | N<10 | N<10  | N<10      | N<10  | N<10  |
| Caucasian Male Non-English Learner without Disabilities   | >95% | 23.26 | 25.58     | 27.91 | 23.26 |
|   |      |       |           |       |       |



|  |          | 2020-2021            |         |         |           |  |  |
|--|----------|----------------------|---------|---------|-----------|--|--|
|  | % Tested | % In Need of Support | % Close | % Ready | % Exceeds |  |  |
| Grade 8 English Language Arts (ELA)                              |          |                      |         |         |           |  |  |
| All  | >95%     | 16.67                | 16.67   | 27.27   | 39.39     |  |  |
| Students with Disabilities                                       | >95%     | RV                   | RV      | <5%     | 10        |  |  |
| Students without Disabilities                                    | >95%     | RV                   | RV      | 32.14   | 44.64     |  |  |
| English Learner  |          |                      |         |         |           |  |  |
| Non-English Learner  | >95%     | 16.67                | 16.67   | 27.27   | 39.39     |  |  |
| English Learner Students without Disabilities                    |          |                      |         |         |           |  |  |
| Non-English Learner Students with Disabilities                   | >95%     | RV                   | RV      | <5%     | 10        |  |  |
| Non-English Learner Students without Disabilities                | >95%     | RV                   | RV      | 32.14   | 44.64     |  |  |
| Female   | >95%     | RV                   | RV      | 20      | 42.86     |  |  |
| Female Students with Disabilities                                | N<10     | N<10                 | N<10    | N<10    | N<10      |  |  |
| Female Students without Disabilities                             | >95%     | RV                   | RV      | 23.33   | 50        |  |  |
| Female English Learner   |          |                      |         |         |           |  |  |
| Female Non-English Learner                                       | >95%     | RV                   | RV      | 20      | 42.86     |  |  |
| Female English Learner without Disabilities                      |          |                      |         |         |           |  |  |
| Female Non-English Learner with Disabilities                     | N<10     | N<10                 | N<10    | N<10    | N<10      |  |  |
| Female Non-English Learner without Disabilities                  | >95%     | RV                   | RV      | 23.33   | 50        |  |  |
| Male   | >95%     | RV                   | RV      | 35.48   | 35.48     |  |  |
| Male Students with Disabilities                                  | N<10     | N<10                 | N<10    | N<10    | N<10      |  |  |
| Male Students without Disabilities                               | >95%     | RV                   | RV      | 42.31   | 38.46     |  |  |
| Male English Learner   |          |                      |         |         |           |  |  |
| Male Non-English Learner   | >95%     | RV                   | RV      | 35.48   | 35.48     |  |  |
| Male English Learner without Disabilities                        |          |                      |         |         |           |  |  |
| Male Non-English Learner with Disabilities                       | N<10     | N<10                 | N<10    | N<10    | N<10      |  |  |
| Male Non-English Learner without Disabilities                    | >95%     | RV                   | RV      | 42.31   | 38.46     |  |  |
| African-American   |          |                      |         |         |           |  |  |
| African-American Students without Disabilities                   |          |                      |         |         |           |  |  |
| African-American Non-English Learner                             |          |                      |         |         |           |  |  |
| African-American Non-English Learner without Disabilities        |          |                      |         |         |           |  |  |
| African-American Female  |          |                      |         |         |           |  |  |
| African-American Female without Disabilities                     |          |                      |         |         |           |  |  |
| African-American Female Non-English Learner                      |          |                      |         |         |           |  |  |
| African-American Female Non-English Learner without Disabilities |          |                      |         |         |           |  |  |
| Hispanic   | N<10     | N<10                 | N<10    | N<10    | N<10      |  |  |
| Hispanic Students with Disabilities                              |          |                      |         |         |           |  |  |
| Hispanic Students without Disabilities                           | N<10     | N<10                 | N<10    | N<10    | N<10      |  |  |
| Hispanic Non-English Learner                                     | N<10     | N<10                 | N<10    | N<10    | N<10      |  |  |
| Hispanic Non-English Learner with Disabilities                   |          |                      |         |         |           |  |  |

| Hispanic Non-English Learner without Disabilities         N-10         N-10 <t< th=""><th>  Ispanic Non-English Learner without Disabilities   N&lt;10</th><th></th><th></th><th></th><th></th><th></th><th></th></t<>  | Ispanic Non-English Learner without Disabilities   N<10  |   |      |       |           |       |       |
|--|--|---|------|-------|-----------|-------|-------|
| Hispanic Female  | Sispanic Female  |   |      |       | 2020-2021 |       |       |
| Hispanic Female with Disabilities  | Ispanic Female with Disabilities   | Hispanic Non-English Learner without Disabilities         | N<10 | N<10  | N<10      | N<10  | N<10  |
| Hispanic Female without Disabilities   | Ispanic Female without Disabilities  | Hispanic Female   |      |       |           |       |       |
| Hispanic Female Non-English Learner with Disabilities  | Ispanic Female Non-English Learner with Disabilities   | Hispanic Female with Disabilities                         |      |       |           |       |       |
| Hispanic Female Non-English Learner with Disabilities  | Ispanic Female Non-English Learner with Disabilities   | Hispanic Female without Disabilities                      |      |       |           |       |       |
| Hispanic Female Non-English Learner without Disabilities   | Ispanic Female Non-English Learner without Disabilities  | Hispanic Female Non-English Learner                       |      |       |           |       |       |
| Hispanic Male         N<10   | Ispanic Male   N<10  | Hispanic Female Non-English Learner with Disabilities     |      |       |           |       |       |
| Hispanic Male with Disabilities  | Ispanic Male with Disabilities   | Hispanic Female Non-English Learner without Disabilities  |      |       |           |       |       |
| Hispanic Male without Disabilities         N<10   | Ispanic Male without Disabilities  | Hispanic Male   | N<10 | N<10  | N<10      | N<10  | N<10  |
| Hispanic Male Non-English Learner with Disabilities  | Ispanic Male Non-English Learner with Disabilities   | Hispanic Male with Disabilities                           |      |       |           |       |       |
| Hispanic Male Non-English Learner with Disabilities  | Ispanic Male Non-English Learner with Disabilities   | Hispanic Male without Disabilities                        | N<10 | N<10  | N<10      | N<10  | N<10  |
| Hispanic Male Non-English Learner without Disabilities         N<10  | N<10 N<10 N<10 N<10 N<10 N<10 N<10 N<10  | Hispanic Male Non-English Learner                         | N<10 | N<10  | N<10      | N<10  | N<10  |
| Caucasian         >95%         18.97         17.24         27.59         36.21           Caucasian Students with Disabilities         N<10   | Accession Students with Disabilities N<10 N<10 N<10 N<10 N<10 N<10 N<10 N<10   | Hispanic Male Non-English Learner with Disabilities       |      |       |           |       |       |
| Caucasian Students with Disabilities         N<10         20.65         42.86 <td>N&lt;10 N&lt;10 N&lt;10 N&lt;10 N&lt;10 N&lt;10 N&lt;10 N&lt;10</td> <td>Hispanic Male Non-English Learner without Disabilities</td> <td>N&lt;10</td> <td>N&lt;10</td> <td>N&lt;10</td> <td>N&lt;10</td> <td>N&lt;10</td> | N<10 N<10 N<10 N<10 N<10 N<10 N<10 N<10  | Hispanic Male Non-English Learner without Disabilities    | N<10 | N<10  | N<10      | N<10  | N<10  |
| Caucasian Students without Disabilities         >95%         RV         RV         32.65         42.86           Caucasian English Learner   | Aucasian Students without Disabilities  >95% RV RV 32.65 42.86  Aucasian English Learner   Aucasian Non-English Learner without Disabilities   Aucasian Non-English Learner without Disabilities   Aucasian Non-English Learner without Disabilities  N<10 N<10 N<10 N<10 N<10 N<10  N<10 N<10 N<10  Aucasian Female with Disabilities  N<10 N<10 N<10 N<10 N<10 N<10  Aucasian Female with Disabilities  N<10 N<10 N<10 N<10 N<10  Aucasian Female with Disabilities  N<10 N<10 N<10 N<10 N<10  Aucasian Female English Learner   Aucasian Female Ron-English Learner   | Caucasian   | >95% | 18.97 | 17.24     | 27.59 | 36.21 |
| Caucasian English Learner <t< td=""><td>Jaucasian English Learner  </td></t<> <td>Caucasian Students with Disabilities</td> <td>N&lt;10</td> <td>N&lt;10</td> <td>N&lt;10</td> <td>N&lt;10</td> <td>N&lt;10</td>   | Jaucasian English Learner  | Caucasian Students with Disabilities                      | N<10 | N<10  | N<10      | N<10  | N<10  |
| Caucasian Non-English Learner       >95%       18.97       17.24       27.59       36.21         Caucasian English Learner without Disabilities               Caucasian Non-English Learner with Disabilities       N<10   | Accucasian Non-English Learner without Disabilities  | Caucasian Students without Disabilities                   | >95% | RV    | RV        | 32.65 | 42.86 |
| Caucasian English Learner without Disabilities <td>Accucasian English Learner without Disabilities</td> <td>Caucasian English Learner</td> <td></td> <td></td> <td></td> <td></td> <td></td>   | Accucasian English Learner without Disabilities  | Caucasian English Learner                                 |      |       |           |       |       |
| Caucasian Non-English Learner with Disabilities         N<10   | Raucasian Non-English Learner with Disabilities N<10 N<10 N<10 N<10 N<10 N<10 N<10 N<10  | Caucasian Non-English Learner                             | >95% | 18.97 | 17.24     | 27.59 | 36.21 |
| Caucasian Non-English Learner without Disabilities         >95%         RV         RV         32.65         42.86           Caucasian Female         >95%         RV         RV         21.88         40.63           Caucasian Female with Disabilities         N<10  | Raucasian Non-English Learner without Disabilities >95% RV RV 21.88 40.63 Raucasian Female with Disabilities N<10 N<10 N<10 N<10 N<10 N<10 N<10 N<10   | Caucasian English Learner without Disabilities            |      |       |           |       |       |
| Caucasian Female         >95%         RV         RV         21.88         40.63           Caucasian Female with Disabilities         N<10  | January State         Section         PS%         RV         RV         21.88         40.63           State Casin Female with Disabilities         N<10  | Caucasian Non-English Learner with Disabilities           | N<10 | N<10  | N<10      | N<10  | N<10  |
| Caucasian Female with Disabilities         N<10   | Action of the second of the se | Caucasian Non-English Learner without Disabilities        | >95% | RV    | RV        | 32.65 | 42.86 |
| Caucasian Female without Disabilities         >95%         RV         RV         25.93         48.15           Caucasian Female English Learner <td>A saucasian Female without Disabilities  &gt;95% RV RV 25.93 48.15  A saucasian Female English Learner   A saucasian Female English Learner                   </td> <td>Caucasian Female</td> <td>&gt;95%</td> <td>RV</td> <td>RV</td> <td>21.88</td> <td>40.63</td>   | A saucasian Female without Disabilities  >95% RV RV 25.93 48.15  A saucasian Female English Learner   A saucasian Female English Learner   | Caucasian Female  | >95% | RV    | RV        | 21.88 | 40.63 |
| Caucasian Female English Learner <td< td=""><td>Saucasian Female English Learner   </td><td>Caucasian Female with Disabilities</td><td>N&lt;10</td><td>N&lt;10</td><td>N&lt;10</td><td>N&lt;10</td><td>N&lt;10</td></td<>  | Saucasian Female English Learner   | Caucasian Female with Disabilities                        | N<10 | N<10  | N<10      | N<10  | N<10  |
| Caucasian Female Non-English Learner >95% RV RV 21.88 40.63  | Raucasian Female Non-English Learner without Disabilities  <   | Caucasian Female without Disabilities                     | >95% | RV    | RV        | 25.93 | 48.15 |
| 3  | Baucasian Female English Learner without Disabilities  | Caucasian Female English Learner                          |      |       |           |       |       |
| Caucasian Female English Learner without Disabilities  | Reducasian Female Non-English Learner with Disabilities         N<10   | Caucasian Female Non-English Learner                      | >95% | RV    | RV        | 21.88 | 40.63 |
|  | Reducasian Female Non-English Learner without Disabilities         >95%         RV         RV         25.93         48.15           Equicasian Male         >95%         RV         RV         34.62         30.77           Equicasian Male with Disabilities         N<10  | Caucasian Female English Learner without Disabilities     |      |       |           |       |       |
| Caucasian Female Non-English Learner with Disabilities N<10 N<10 N<10 N<10 N<10 N<10   | Reducasian Male         >95%         RV         RV         34.62         30.77           Paucasian Male with Disabilities         N<10   | Caucasian Female Non-English Learner with Disabilities    | N<10 | N<10  | N<10      | N<10  | N<10  |
| Caucasian Female Non-English Learner without Disabilities >95% RV RV 25.93 48.15   | Raucasian Male with Disabilities         N<10   | Caucasian Female Non-English Learner without Disabilities | >95% | RV    | RV        | 25.93 | 48.15 |
| Caucasian Male >95% RV RV 34.62 30.77  | caucasian Male without Disabilities >95% RV RV 40.91 36.36 caucasian Male Non-English Learner >95% RV RV 34.62 30.77 caucasian Male Non-English Learner with Disabilities N<10 N<10 N<10 N<10 N<10   | Caucasian Male  | >95% | RV    | RV        | 34.62 | 30.77 |
| Caucasian Male with Disabilities N<10 N<10 N<10 N<10 N<10 N<10   | caucasian Male Non-English Learner >95% RV RV 34.62 30.77 caucasian Male Non-English Learner with Disabilities N<10 N<10 N<10 N<10 N<10  | Caucasian Male with Disabilities                          | N<10 | N<10  | N<10      | N<10  | N<10  |
| Caucasian Male without Disabilities >95% RV RV 40.91 36.36   | caucasian Male Non-English Learner with Disabilities N<10 N<10 N<10 N<10 N<10  | Caucasian Male without Disabilities                       | >95% | RV    | RV        | 40.91 | 36.36 |
| Caucasian Male Non-English Learner >95% RV RV 34.62 30.77  | 3  | Caucasian Male Non-English Learner                        | >95% | RV    | RV        | 34.62 | 30.77 |
| Caucasian Male Non-English Learner with Disabilities N<10 N<10 N<10 N<10 N<10  | caucasian Male Non-English Learner without Disabilities >95% RV RV 40.91 36.36   | Caucasian Male Non-English Learner with Disabilities      | N<10 | N<10  | N<10      | N<10  | N<10  |
| Caucasian Male Non-English Learner without Disabilities >95% RV RV 40.91 36.36   |  | Caucasian Male Non-English Learner without Disabilities   | >95% | RV    | RV        | 40.91 | 36.36 |



|  | 2020-2021 |                      |         |         |           |  |  |
|--|-----------|----------------------|---------|---------|-----------|--|--|
|  | % Tested  | % In Need of Support | % Close | % Ready | % Exceeds |  |  |
| Grade 8 Mathematics  |           |                      |         |         |           |  |  |
| All  | >95%      | 18.18                | 18.18   | 27.27   | 36.36     |  |  |
| Students with Disabilities                                       | >95%      | RV                   | RV      | <5%     | 10        |  |  |
| Students without Disabilities                                    | >95%      | RV                   | RV      | 32.14   | 41.07     |  |  |
| English Learner  |           |                      |         |         |           |  |  |
| Non-English Learner  | >95%      | 18.18                | 18.18   | 27.27   | 36.36     |  |  |
| English Learner Students without Disabilities                    |           |                      |         |         |           |  |  |
| Non-English Learner Students with Disabilities                   | >95%      | RV                   | RV      | <5%     | 10        |  |  |
| Non-English Learner Students without Disabilities                | >95%      | RV                   | RV      | 32.14   | 41.07     |  |  |
| Female   | >95%      | RV                   | RV      | 37.14   | 28.57     |  |  |
| Female Students with Disabilities                                | N<10      | N<10                 | N<10    | N<10    | N<10      |  |  |
| Female Students without Disabilities                             | >95%      | RV                   | RV      | 43.33   | 33.33     |  |  |
| Female English Learner   |           |                      |         |         |           |  |  |
| Female Non-English Learner                                       | >95%      | RV                   | RV      | 37.14   | 28.57     |  |  |
| Female English Learner without Disabilities                      |           |                      |         |         |           |  |  |
| Female Non-English Learner with Disabilities                     | N<10      | N<10                 | N<10    | N<10    | N<10      |  |  |
| Female Non-English Learner without Disabilities                  | >95%      | RV                   | RV      | 43.33   | 33.33     |  |  |
| Male   | >95%      | RV                   | RV      | 16.13   | 45.16     |  |  |
| Male Students with Disabilities                                  | N<10      | N<10                 | N<10    | N<10    | N<10      |  |  |
| Male Students without Disabilities                               | >95%      | RV                   | RV      | 19.23   | 50        |  |  |
| Male English Learner   |           |                      |         |         |           |  |  |
| Male Non-English Learner   | >95%      | RV                   | RV      | 16.13   | 45.16     |  |  |
| Male English Learner without Disabilities                        |           |                      |         |         |           |  |  |
| Male Non-English Learner with Disabilities                       | N<10      | N<10                 | N<10    | N<10    | N<10      |  |  |
| Male Non-English Learner without Disabilities                    | >95%      | RV                   | RV      | 19.23   | 50        |  |  |
| African-American   |           |                      |         |         |           |  |  |
| African-American Students without Disabilities                   |           |                      |         |         |           |  |  |
| African-American Non-English Learner                             |           |                      |         |         |           |  |  |
| African-American Non-English Learner without Disabilities        |           |                      |         |         |           |  |  |
| African-American Female  |           |                      |         |         |           |  |  |
| African-American Female without Disabilities                     |           |                      |         |         |           |  |  |
| African-American Female Non-English Learner                      |           |                      |         |         |           |  |  |
| African-American Female Non-English Learner without Disabilities |           |                      |         |         |           |  |  |
| Hispanic   | N<10      | N<10                 | N<10    | N<10    | N<10      |  |  |
| Hispanic Students with Disabilities                              |           |                      |         |         |           |  |  |
| Hispanic Students without Disabilities                           | N<10      | N<10                 | N<10    | N<10    | N<10      |  |  |
| Hispanic Non-English Learner                                     | N<10      | N<10                 | N<10    | N<10    | N<10      |  |  |
| Hispanic Non-English Learner with Disabilities                   |           |                      |         |         |           |  |  |

|   |      |       | 2020-2021 |       |       |
|---|------|-------|-----------|-------|-------|
| Hispanic Non-English Learner without Disabilities         | N<10 | N<10  | N<10      | N<10  | N<10  |
| Hispanic Female   |      |       |           |       |       |
| Hispanic Female with Disabilities                         |      |       |           |       |       |
| Hispanic Female without Disabilities                      |      |       |           |       |       |
| Hispanic Female Non-English Learner                       |      |       |           |       |       |
| Hispanic Female Non-English Learner with Disabilities     |      |       |           |       |       |
| Hispanic Female Non-English Learner without Disabilities  |      |       |           |       |       |
| Hispanic Male   | N<10 | N<10  | N<10      | N<10  | N<10  |
| Hispanic Male with Disabilities                           |      |       |           |       |       |
| Hispanic Male without Disabilities                        | N<10 | N<10  | N<10      | N<10  | N<10  |
| Hispanic Male Non-English Learner                         | N<10 | N<10  | N<10      | N<10  | N<10  |
| Hispanic Male Non-English Learner with Disabilities       |      |       |           |       |       |
| Hispanic Male Non-English Learner without Disabilities    | N<10 | N<10  | N<10      | N<10  | N<10  |
| Caucasian   | >95% | 18.97 | 18.97     | 27.59 | 34.48 |
| Caucasian Students with Disabilities                      | N<10 | N<10  | N<10      | N<10  | N<10  |
| Caucasian Students without Disabilities                   | >95% | RV    | RV        | 32.65 | 40.82 |
| Caucasian English Learner                                 |      |       |           |       |       |
| Caucasian Non-English Learner                             | >95% | 18.97 | 18.97     | 27.59 | 34.48 |
| Caucasian English Learner without Disabilities            |      |       |           |       |       |
| Caucasian Non-English Learner with Disabilities           | N<10 | N<10  | N<10      | N<10  | N<10  |
| Caucasian Non-English Learner without Disabilities        | >95% | RV    | RV        | 32.65 | 40.82 |
| Caucasian Female  | >95% | RV    | RV        | 37.5  | 28.13 |
| Caucasian Female with Disabilities                        | N<10 | N<10  | N<10      | N<10  | N<10  |
| Caucasian Female without Disabilities                     | >95% | RV    | RV        | 44.44 | 33.33 |
| Caucasian Female English Learner                          |      |       |           |       |       |
| Caucasian Female Non-English Learner                      | >95% | RV    | RV        | 37.5  | 28.13 |
| Caucasian Female English Learner without Disabilities     |      |       |           |       |       |
| Caucasian Female Non-English Learner with Disabilities    | N<10 | N<10  | N<10      | N<10  | N<10  |
| Caucasian Female Non-English Learner without Disabilities | >95% | RV    | RV        | 44.44 | 33.33 |
| Caucasian Male  | >95% | RV    | RV        | 15.38 | 42.31 |
| Caucasian Male with Disabilities                          | N<10 | N<10  | N<10      | N<10  | N<10  |
| Caucasian Male without Disabilities                       | >95% | RV    | RV        | 18.18 | 50    |
| Caucasian Male Non-English Learner                        | >95% | RV    | RV        | 15.38 | 42.31 |
| Caucasian Male Non-English Learner with Disabilities      | N<10 | N<10  | N<10      | N<10  | N<10  |
|   |      |       |           |       |       |



|  |          |                      | 2020-2021 |         |           |
|--|----------|----------------------|-----------|---------|-----------|
|  | % Tested | % In Need of Support | % Close   | % Ready | % Exceeds |
| Grade 8 Science  |          |                      |           |         |           |
| All  | >95%     | 31.82                | 18.18     | 24.24   | 25.76     |
| Students with Disabilities                                       | >95%     | RV                   | RV        | 10      | <5%       |
| Students without Disabilities                                    | >95%     | 21.43                | 21.43     | 26.79   | 30.36     |
| English Learner  |          |                      |           |         |           |
| Non-English Learner  | >95%     | 31.82                | 18.18     | 24.24   | 25.76     |
| English Learner Students without Disabilities                    |          |                      |           |         |           |
| Non-English Learner Students with Disabilities                   | >95%     | RV                   | RV        | 10      | <5%       |
| Non-English Learner Students without Disabilities                | >95%     | 21.43                | 21.43     | 26.79   | 30.36     |
| Female   | >95%     | 40                   | RV        | RV      | 17.14     |
| Female Students with Disabilities                                | N<10     | N<10                 | N<10      | N<10    | N<10      |
| Female Students without Disabilities                             | >95%     | RV                   | RV        | 20      | 20        |
| Female English Learner   |          |                      |           |         |           |
| Female Non-English Learner                                       | >95%     | 40                   | RV        | RV      | 17.14     |
| Female English Learner without Disabilities                      |          |                      |           |         |           |
| Female Non-English Learner with Disabilities                     | N<10     | N<10                 | N<10      | N<10    | N<10      |
| Female Non-English Learner without Disabilities                  | >95%     | RV                   | RV        | 20      | 20        |
| Male   | >95%     | RV                   | RV        | 32.26   | 35.48     |
| Male Students with Disabilities                                  | N<10     | N<10                 | N<10      | N<10    | N<10      |
| Male Students without Disabilities                               | >95%     | RV                   | RV        | 34.62   | 42.31     |
| Male English Learner   |          |                      |           |         |           |
| Male Non-English Learner   | >95%     | RV                   | RV        | 32.26   | 35.48     |
| Male English Learner without Disabilities                        |          |                      |           |         |           |
| Male Non-English Learner with Disabilities                       | N<10     | N<10                 | N<10      | N<10    | N<10      |
| Male Non-English Learner without Disabilities                    | >95%     | RV                   | RV        | 34.62   | 42.31     |
| African-American   |          |                      |           |         |           |
| African-American Students without Disabilities                   |          |                      |           |         |           |
| African-American Non-English Learner                             |          |                      |           |         |           |
| African-American Non-English Learner without Disabilities        |          |                      |           |         |           |
| African-American Female  |          |                      |           |         |           |
| African-American Female without Disabilities                     |          |                      |           |         |           |
| African-American Female Non-English Learner                      |          |                      |           |         |           |
| African-American Female Non-English Learner without Disabilities |          |                      |           |         |           |
| Hispanic   | N<10     | N<10                 | N<10      | N<10    | N<10      |
| Hispanic Students with Disabilities                              |          |                      |           |         |           |
| Hispanic Students without Disabilities                           | N<10     | N<10                 | N<10      | N<10    | N<10      |
| Hispanic Non-English Learner                                     | N<10     | N<10                 | N<10      | N<10    | N<10      |
| Hispanic Non-English Learner with Disabilities                   |          |                      |           |         |           |

|   |      |       | 2020-2021 |       |       |
|---|------|-------|-----------|-------|-------|
| Hispanic Non-English Learner without Disabilities         | N<10 | N<10  | N<10      | N<10  | N<10  |
| Hispanic Female   |      |       |           |       |       |
| Hispanic Female with Disabilities                         |      |       |           |       |       |
| Hispanic Female without Disabilities                      |      |       |           |       |       |
| Hispanic Female Non-English Learner                       |      |       |           |       |       |
| Hispanic Female Non-English Learner with Disabilities     |      |       |           |       |       |
| Hispanic Female Non-English Learner without Disabilities  |      |       |           |       |       |
| Hispanic Male   | N<10 | N<10  | N<10      | N<10  | N<10  |
| Hispanic Male with Disabilities                           |      |       |           |       |       |
| Hispanic Male without Disabilities                        | N<10 | N<10  | N<10      | N<10  | N<10  |
| Hispanic Male Non-English Learner                         | N<10 | N<10  | N<10      | N<10  | N<10  |
| Hispanic Male Non-English Learner with Disabilities       |      |       |           |       |       |
| Hispanic Male Non-English Learner without Disabilities    | N<10 | N<10  | N<10      | N<10  | N<10  |
| Caucasian   | >95% | 34.48 | 18.97     | 20.69 | 25.86 |
| Caucasian Students with Disabilities                      | N<10 | N<10  | N<10      | N<10  | N<10  |
| Caucasian Students without Disabilities                   | >95% | 22.45 | 22.45     | 24.49 | 30.61 |
| Caucasian English Learner                                 |      |       |           |       |       |
| Caucasian Non-English Learner                             | >95% | 34.48 | 18.97     | 20.69 | 25.86 |
| Caucasian English Learner without Disabilities            |      |       |           |       |       |
| Caucasian Non-English Learner with Disabilities           | N<10 | N<10  | N<10      | N<10  | N<10  |
| Caucasian Non-English Learner without Disabilities        | >95% | 22.45 | 22.45     | 24.49 | 30.61 |
| Caucasian Female  | >95% | 40.63 | RV        | RV    | 15.63 |
| Caucasian Female with Disabilities                        | N<10 | N<10  | N<10      | N<10  | N<10  |
| Caucasian Female without Disabilities                     | >95% | RV    | RV        | 18.52 | 18.52 |
| Caucasian Female English Learner                          |      |       |           |       |       |
| Caucasian Female Non-English Learner                      | >95% | 40.63 | RV        | RV    | 15.63 |
| Caucasian Female English Learner without Disabilities     |      |       |           |       |       |
| Caucasian Female Non-English Learner with Disabilities    | N<10 | N<10  | N<10      | N<10  | N<10  |
| Caucasian Female Non-English Learner without Disabilities | >95% | RV    | RV        | 18.52 | 18.52 |
| Caucasian Male  | >95% | RV    | RV        | 26.92 | 38.46 |
| Caucasian Male with Disabilities                          | N<10 | N<10  | N<10      | N<10  | N<10  |
| Caucasian Male without Disabilities                       | >95% | RV    | RV        | 31.82 | 45.45 |
| Caucasian Male Non-English Learner                        | >95% | RV    | RV        | 26.92 | 38.46 |
| Caucasian Male Non-English Learner with Disabilities      | N<10 | N<10  | N<10      | N<10  | N<10  |
|   |      |       |           |       |       |



|   | 2020-2021 |                      |         |         |           |  |
|---|-----------|----------------------|---------|---------|-----------|--|
|   | % Tested  | % In Need of Support | % Close | % Ready | % Exceeds |  |
| Grade 9 English Language Arts (ELA)                                 |           |                      |         |         |           |  |
| All   | >95%      | 30.56                | RV      | RV      | 30.56     |  |
| Students with Disabilities  | N<10      | N<10                 | N<10    | N<10    | N<10      |  |
| Students without Disabilities                                       | >95%      | RV                   | RV      | 30.3    | 33.33     |  |
| English Learner   |           |                      |         |         |           |  |
| Non-English Learner   | >95%      | 30.56                | RV      | RV      | 30.56     |  |
| English Learner Students without Disabilities                       |           |                      |         |         |           |  |
| Non-English Learner Students with Disabilities                      | N<10      | N<10                 | N<10    | N<10    | N<10      |  |
| Non-English Learner Students without Disabilities                   | >95%      | RV                   | RV      | 30.3    | 33.33     |  |
| Female  | >95%      | RV                   | RV      | 39.39   | 42.42     |  |
| Female Students with Disabilities                                   | N<10      | N<10                 | N<10    | N<10    | N<10      |  |
| Female Students without Disabilities                                | >95%      | RV                   | RV      | 40.63   | 43.75     |  |
| Female English Learner  |           |                      |         |         |           |  |
| Female Non-English Learner  | >95%      | RV                   | RV      | 39.39   | 42.42     |  |
| Female English Learner without Disabilities                         |           |                      |         |         |           |  |
| Female Non-English Learner with Disabilities                        | N<10      | N<10                 | N<10    | N<10    | N<10      |  |
| Female Non-English Learner without Disabilities                     | >95%      | RV                   | RV      | 40.63   | 43.75     |  |
| Male  | >95%      | 46.15                | RV      | RV      | 20.51     |  |
| Male Students with Disabilities                                     | N<10      | N<10                 | N<10    | N<10    | N<10      |  |
| Male Students without Disabilities                                  | >95%      | 38.24                | RV      | RV      | 23.53     |  |
| Male English Learner  |           |                      |         |         |           |  |
| Male Non-English Learner  | >95%      | 46.15                | RV      | RV      | 20.51     |  |
| Male English Learner without Disabilities                           |           |                      |         |         |           |  |
| Male Non-English Learner with Disabilities                          | N<10      | N<10                 | N<10    | N<10    | N<10      |  |
| Male Non-English Learner without Disabilities                       | >95%      | 38.24                | RV      | RV      | 23.53     |  |
| African-American  |           |                      |         |         |           |  |
| African-American Students without Disabilities                      |           |                      |         |         |           |  |
| African-American Non-English Learner                                |           |                      |         |         |           |  |
| African-American Non-English Learner without Disabilities           |           |                      |         |         |           |  |
| African-American Female   |           |                      |         |         |           |  |
| African-American Female without Disabilities                        |           |                      |         |         |           |  |
| African-American Female Non-English Learner                         |           |                      |         |         |           |  |
| African-American Female Non-English Learner without<br>Disabilities |           |                      |         |         |           |  |
| Hispanic  | N<10      | N<10                 | N<10    | N<10    | N<10      |  |
| Hispanic Students with Disabilities                                 |           |                      |         |         |           |  |
| Hispanic Students without Disabilities                              | N<10      | N<10                 | N<10    | N<10    | N<10      |  |
| Hispanic Non-English Learner  | N<10      | N<10                 | N<10    | N<10    | N<10      |  |
| Hispanic Non-English Learner with Disabilities                      |           |                      |         |         |           |  |

|   |      |       | 2020-2021 |       |       |
|---|------|-------|-----------|-------|-------|
| Hispanic Non-English Learner without Disabilities         | N<10 | N<10  | N<10      | N<10  | N<10  |
| Hispanic Female   |      |       |           |       |       |
| Hispanic Female with Disabilities                         |      |       |           |       |       |
| Hispanic Female without Disabilities                      |      |       |           |       |       |
| Hispanic Female Non-English Learner                       |      |       |           |       |       |
| Hispanic Female Non-English Learner with Disabilities     |      |       |           |       |       |
| Hispanic Female Non-English Learner without Disabilities  |      |       |           |       |       |
| Hispanic Male   | N<10 | N<10  | N<10      | N<10  | N<10  |
| Hispanic Male with Disabilities                           |      |       |           |       |       |
| Hispanic Male without Disabilities                        | N<10 | N<10  | N<10      | N<10  | N<10  |
| Hispanic Male Non-English Learner                         | N<10 | N<10  | N<10      | N<10  | N<10  |
| Hispanic Male Non-English Learner with Disabilities       |      |       |           |       |       |
| Hispanic Male Non-English Learner without Disabilities    | N<10 | N<10  | N<10      | N<10  | N<10  |
| Caucasian   | >95% | RV    | RV        | 28.57 | 31.75 |
| Caucasian Students with Disabilities                      | N<10 | N<10  | N<10      | N<10  | N<10  |
| Caucasian Students without Disabilities                   | >95% | RV    | RV        | 31.03 | 34.48 |
| Caucasian English Learner                                 |      |       |           |       |       |
| Caucasian Non-English Learner                             | >95% | RV    | RV        | 28.57 | 31.75 |
| Caucasian English Learner without Disabilities            |      |       |           |       |       |
| Caucasian Non-English Learner with Disabilities           | N<10 | N<10  | N<10      | N<10  | N<10  |
| Caucasian Non-English Learner without Disabilities        | >95% | RV    | RV        | 31.03 | 34.48 |
| Caucasian Female  | >95% | RV    | RV        | 36.67 | 43.33 |
| Caucasian Female with Disabilities                        | N<10 | N<10  | N<10      | N<10  | N<10  |
| Caucasian Female without Disabilities                     | >95% | RV    | RV        | 37.93 | 44.83 |
| Caucasian Female English Learner                          |      |       |           |       |       |
| Caucasian Female Non-English Learner                      | >95% | RV    | RV        | 36.67 | 43.33 |
| Caucasian Female English Learner without Disabilities     |      |       |           |       |       |
| Caucasian Female Non-English Learner with Disabilities    | N<10 | N<10  | N<10      | N<10  | N<10  |
| Caucasian Female Non-English Learner without Disabilities | >95% | RV    | RV        | 37.93 | 44.83 |
| Caucasian Male  | >95% | 39.39 | RV        | RV    | 21.21 |
| Caucasian Male with Disabilities                          | N<10 | N<10  | N<10      | N<10  | N<10  |
| Caucasian Male without Disabilities                       | >95% | RV    | RV        | 24.14 | 24.14 |
| Caucasian Male Non-English Learner                        | >95% | 39.39 | RV        | RV    | 21.21 |
| Caucasian Male Non-English Learner with Disabilities      | N<10 | N<10  | N<10      | N<10  | N<10  |
| Caucasian Male Non-English Learner without Disabilities   | >95% | RV    | RV        | 24.14 | 24.14 |



|  |          | 2020-2021            |         |         |           |  |
|--|----------|----------------------|---------|---------|-----------|--|
|  | % Tested | % In Need of Support | % Close | % Ready | % Exceeds |  |
| Grade 9 Mathematics  |          |                      |         |         |           |  |
| All  | >95%     | 31.94                | RV      | 31.94   | RV        |  |
| Students with Disabilities                                       | N<10     | N<10                 | N<10    | N<10    | N<10      |  |
| Students without Disabilities                                    | >95%     | RV                   | 27.27   | 34.85   | RV        |  |
| English Learner  |          |                      |         |         |           |  |
| Non-English Learner  | >95%     | 31.94                | RV      | 31.94   | RV        |  |
| English Learner Students without Disabilities                    |          |                      |         |         |           |  |
| Non-English Learner Students with Disabilities                   | N<10     | N<10                 | N<10    | N<10    | N<10      |  |
| Non-English Learner Students without Disabilities                | >95%     | RV                   | 27.27   | 34.85   | RV        |  |
| Female   | >95%     | RV                   | 33.33   | 30.3    | RV        |  |
| Female Students with Disabilities                                | N<10     | N<10                 | N<10    | N<10    | N<10      |  |
| Female Students without Disabilities                             | >95%     | RV                   | 34.38   | 31.25   | RV        |  |
| Female English Learner   |          |                      |         |         |           |  |
| Female Non-English Learner                                       | >95%     | RV                   | 33.33   | 30.3    | RV        |  |
| Female English Learner without Disabilities                      |          |                      |         |         |           |  |
| Female Non-English Learner with Disabilities                     | N<10     | N<10                 | N<10    | N<10    | N<10      |  |
| Female Non-English Learner without Disabilities                  | >95%     | RV                   | 34.38   | 31.25   | RV        |  |
| Male   | >95%     | 38.46                | RV      | 33.33   | RV        |  |
| Male Students with Disabilities                                  | N<10     | N<10                 | N<10    | N<10    | N<10      |  |
| Male Students without Disabilities                               | >95%     | 29.41                | RV      | 38.24   | RV        |  |
| Male English Learner   |          |                      |         |         |           |  |
| Male Non-English Learner   | >95%     | 38.46                | RV      | 33.33   | RV        |  |
| Male English Learner without Disabilities                        |          |                      |         |         |           |  |
| Male Non-English Learner with Disabilities                       | N<10     | N<10                 | N<10    | N<10    | N<10      |  |
| Male Non-English Learner without Disabilities                    | >95%     | 29.41                | RV      | 38.24   | RV        |  |
| African-American   |          |                      |         |         |           |  |
| African-American Students without Disabilities                   |          |                      |         |         |           |  |
| African-American Non-English Learner                             |          |                      |         |         |           |  |
| African-American Non-English Learner without Disabilities        |          |                      |         |         |           |  |
| African-American Female  |          |                      |         |         |           |  |
| African-American Female without Disabilities                     |          |                      |         |         |           |  |
| African-American Female Non-English Learner                      |          |                      |         |         |           |  |
| African-American Female Non-English Learner without Disabilities |          |                      |         |         |           |  |
| Hispanic   | N<10     | N<10                 | N<10    | N<10    | N<10      |  |
| Hispanic Students with Disabilities                              |          |                      |         |         |           |  |
| Hispanic Students without Disabilities                           | N<10     | N<10                 | N<10    | N<10    | N<10      |  |
| Hispanic Non-English Learner                                     | N<10     | N<10                 | N<10    | N<10    | N<10      |  |
| Hispanic Non-English Learner with Disabilities                   |          |                      |         |         |           |  |

| Hispanic Non-English Learner without Disabilities         N<10   | N<10 N<10 N<10 N<10              |
|--|----------------------------------|
| Hispanic Female               Hispanic Female with Disabilities               Hispanic Female without Disabilities               Hispanic Female Non-English Learner with Disabilities               Hispanic Female Non-English Learner without Disabilities               Hispanic Male         N<10         N<10         N<10         N<10           Hispanic Male with Disabilities         N<10         N<10         N<10         N<10           Hispanic Male without Disabilities         N<10         N<10         N<10         N<10 | N<10 N<10                        |
| Hispanic Female with Disabilities  | N<10 N<10 N<10                   |
| Hispanic Female without Disabilities   | N<10 N<10 N<10                   |
| Hispanic Female Non-English Learner               Hispanic Female Non-English Learner with Disabilities               Hispanic Female Non-English Learner without Disabilities         N<10  | <br><br>N<10<br><br>N<10<br>N<10 |
| Hispanic Female Non-English Learner with Disabilities <td< td=""><td><br/>N&lt;10<br/><br/>N&lt;10<br/>N&lt;10</td></td<>  | <br>N<10<br><br>N<10<br>N<10     |
| Hispanic Female Non-English Learner without Disabilities   | N<10<br><br>N<10<br>N<10         |
| Hispanic Male         N<10         N<10         N<10         N<10           Hispanic Male with Disabilities               Hispanic Male without Disabilities         N<10  | N<10<br><br>N<10<br>N<10         |
| Hispanic Male with Disabilities               Hispanic Male without Disabilities         N<10  | <br>N<10<br>N<10                 |
| Hispanic Male without Disabilities N<10 N<10 N<10 N<10 N<10 Hispanic Male Non-English Learner N<10 N<10 N<10 N<10 N<10 N<10 N<10 N<10  | N<10<br>N<10                     |
| Hispanic Male Non-English Learner N<10 N<10 N<10 N<10  | N<10                             |
|  |                                  |
| Hispanic Male Non-English Learner with Disabilities  |                                  |
|  |                                  |
| Hispanic Male Non-English Learner without Disabilities N<10 N<10 N<10 N<10   | N<10                             |
| Caucasian >95% 31.75 RV 33.33  | RV                               |
| Caucasian Students with Disabilities N<10 N<10 N<10 N<10   | N<10                             |
| Caucasian Students without Disabilities >95% RV 27.59 36.21  | RV                               |
| Caucasian English Learner  |                                  |
| Caucasian Non-English Learner >95% 31.75 RV 33.33  | RV                               |
| Caucasian English Learner without Disabilities   |                                  |
| Caucasian Non-English Learner with Disabilities N<10 N<10 N<10 N<10  | N<10                             |
| Caucasian Non-English Learner without Disabilities >95% RV 27.59 36.21   | RV                               |
| Caucasian Female >95% RV RV 30   | 13.33                            |
| Caucasian Female with Disabilities N<10 N<10 N<10 N<10   | N<10                             |
| Caucasian Female without Disabilities >95% RV RV 31.03   | 13.79                            |
| Caucasian Female English Learner   |                                  |
| Caucasian Female Non-English Learner >95% RV RV 30   | 13.33                            |
| Caucasian Female English Learner without Disabilities  |                                  |
| Caucasian Female Non-English Learner with Disabilities N<10 N<10 N<10 N<10   | N<10                             |
| Caucasian Female Non-English Learner without Disabilities >95% RV RV 31.03   | 13.79                            |
| Caucasian Male >95% 36.36 RV 36.36   | RV                               |
| Caucasian Male with Disabilities N<10 N<10 N<10 N<10   | N<10                             |
| Caucasian Male without Disabilities >95% RV RV 41.38   | 6.9                              |
| Caucasian Male Non-English Learner >95% 36.36 RV 36.36   | RV                               |
| Caucasian Male Non-English Learner with Disabilities N<10 N<10 N<10 N<10   | N<10                             |
| Caucasian Male Non-English Learner without Disabilities >95% RV RV 41.38   | 6.9                              |



|   |          | 2020-2021            |         |         |           |  |
|---|----------|----------------------|---------|---------|-----------|--|
|   | % Tested | % In Need of Support | % Close | % Ready | % Exceeds |  |
| Grade 9 Science   |          |                      |         |         |           |  |
| All   | >95%     | 33.33                | 19.44   | 29.17   | 18.06     |  |
| Students with Disabilities  | N<10     | N<10                 | N<10    | N<10    | N<10      |  |
| Students without Disabilities                                       | >95%     | 27.27                | 21.21   | 31.82   | 19.7      |  |
| English Learner   |          |                      |         |         |           |  |
| Non-English Learner   | >95%     | 33.33                | 19.44   | 29.17   | 18.06     |  |
| English Learner Students without Disabilities                       |          |                      |         |         |           |  |
| Non-English Learner Students with Disabilities                      | N<10     | N<10                 | N<10    | N<10    | N<10      |  |
| Non-English Learner Students without Disabilities                   | >95%     | 27.27                | 21.21   | 31.82   | 19.7      |  |
| Female  | >95%     | RV                   | RV      | 51.52   | 15.15     |  |
| Female Students with Disabilities                                   | N<10     | N<10                 | N<10    | N<10    | N<10      |  |
| Female Students without Disabilities                                | >95%     | RV                   | RV      | 53.13   | 15.63     |  |
| Female English Learner  |          |                      |         |         |           |  |
| Female Non-English Learner  | >95%     | RV                   | RV      | 51.52   | 15.15     |  |
| Female English Learner without Disabilities                         |          |                      |         |         |           |  |
| Female Non-English Learner with Disabilities                        | N<10     | N<10                 | N<10    | N<10    | N<10      |  |
| Female Non-English Learner without Disabilities                     | >95%     | RV                   | RV      | 53.13   | 15.63     |  |
| Male  | >95%     | 48.72                | RV      | RV      | 20.51     |  |
| Male Students with Disabilities                                     | N<10     | N<10                 | N<10    | N<10    | N<10      |  |
| Male Students without Disabilities                                  | >95%     | 41.18                | RV      | RV      | 23.53     |  |
| Male English Learner  |          |                      |         |         |           |  |
| Male Non-English Learner  | >95%     | 48.72                | RV      | RV      | 20.51     |  |
| Male English Learner without Disabilities                           |          |                      |         |         |           |  |
| Male Non-English Learner with Disabilities                          | N<10     | N<10                 | N<10    | N<10    | N<10      |  |
| Male Non-English Learner without Disabilities                       | >95%     | 41.18                | RV      | RV      | 23.53     |  |
| African-American  |          |                      |         |         |           |  |
| African-American Students without Disabilities                      |          |                      |         |         |           |  |
| African-American Non-English Learner                                |          |                      |         |         |           |  |
| African-American Non-English Learner without Disabilities           |          |                      |         |         |           |  |
| African-American Female   |          |                      |         |         |           |  |
| African-American Female without Disabilities                        |          |                      |         |         |           |  |
| African-American Female Non-English Learner                         |          |                      |         |         |           |  |
| African-American Female Non-English Learner without<br>Disabilities |          |                      |         |         |           |  |
| Hispanic  | N<10     | N<10                 | N<10    | N<10    | N<10      |  |
| Hispanic Students with Disabilities                                 |          |                      |         |         |           |  |
| Hispanic Students without Disabilities                              | N<10     | N<10                 | N<10    | N<10    | N<10      |  |
| Hispanic Non-English Learner  | N<10     | N<10                 | N<10    | N<10    | N<10      |  |
| Hispanic Non-English Learner with Disabilities                      |          |                      |         |         |           |  |

|   |      |       | 2020-2021 |       |       |
|---|------|-------|-----------|-------|-------|
| Hispanic Non-English Learner without Disabilities         | N<10 | N<10  | N<10      | N<10  | N<10  |
| Hispanic Female   |      |       |           |       |       |
| Hispanic Female with Disabilities                         |      |       |           |       |       |
| Hispanic Female without Disabilities                      |      |       |           |       |       |
| Hispanic Female Non-English Learner                       |      |       |           |       |       |
| Hispanic Female Non-English Learner with Disabilities     |      |       |           |       |       |
| Hispanic Female Non-English Learner without Disabilities  |      |       |           |       |       |
| Hispanic Male   | N<10 | N<10  | N<10      | N<10  | N<10  |
| Hispanic Male with Disabilities                           |      |       |           |       |       |
| Hispanic Male without Disabilities                        | N<10 | N<10  | N<10      | N<10  | N<10  |
| Hispanic Male Non-English Learner                         | N<10 | N<10  | N<10      | N<10  | N<10  |
| Hispanic Male Non-English Learner with Disabilities       |      |       |           |       |       |
| Hispanic Male Non-English Learner without Disabilities    | N<10 | N<10  | N<10      | N<10  | N<10  |
| Caucasian   | >95% | 33.33 | 19.05     | 28.57 | 19.05 |
| Caucasian Students with Disabilities                      | N<10 | N<10  | N<10      | N<10  | N<10  |
| Caucasian Students without Disabilities                   | >95% | 27.59 | 20.69     | 31.03 | 20.69 |
| Caucasian English Learner                                 |      |       |           |       |       |
| Caucasian Non-English Learner                             | >95% | 33.33 | 19.05     | 28.57 | 19.05 |
| Caucasian English Learner without Disabilities            |      |       |           |       |       |
| Caucasian Non-English Learner with Disabilities           | N<10 | N<10  | N<10      | N<10  | N<10  |
| Caucasian Non-English Learner without Disabilities        | >95% | 27.59 | 20.69     | 31.03 | 20.69 |
| Caucasian Female  | >95% | RV    | RV        | 50    | 16.67 |
| Caucasian Female with Disabilities                        | N<10 | N<10  | N<10      | N<10  | N<10  |
| Caucasian Female without Disabilities                     | >95% | RV    | RV        | 51.72 | 17.24 |
| Caucasian Female English Learner                          |      |       |           |       |       |
| Caucasian Female Non-English Learner                      | >95% | RV    | RV        | 50    | 16.67 |
| Caucasian Female English Learner without Disabilities     |      |       |           |       |       |
| Caucasian Female Non-English Learner with Disabilities    | N<10 | N<10  | N<10      | N<10  | N<10  |
| Caucasian Female Non-English Learner without Disabilities | >95% | RV    | RV        | 51.72 | 17.24 |
| Caucasian Male  | >95% | 48.48 | RV        | RV    | 21.21 |
| Caucasian Male with Disabilities                          | N<10 | N<10  | N<10      | N<10  | N<10  |
| Caucasian Male without Disabilities                       | >95% | 41.38 | RV        | RV    | 24.14 |
| Caucasian Male Non-English Learner                        | >95% | 48.48 | RV        | RV    | 21.21 |
| Caucasian Male Non-English Learner with Disabilities      | N<10 | N<10  | N<10      | N<10  | N<10  |
| Caucasian Male Non-English Learner without Disabilities   | >95% | 41.38 | RV        | RV    | 24.14 |



|  |          | 2020-2021            |         |         |           |  |
|--|----------|----------------------|---------|---------|-----------|--|
|  | % Tested | % In Need of Support | % Close | % Ready | % Exceeds |  |
| Grade 10 English Language Arts (ELA)                             |          |                      |         |         |           |  |
| All  | >95%     | 36.51                | 19.05   | 22.22   | 22.22     |  |
| Students with Disabilities                                       | N<10     | N<10                 | N<10    | N<10    | N<10      |  |
| Students without Disabilities                                    | >95%     | 31.58                | 19.3    | 24.56   | 24.56     |  |
| English Learner  | N<10     | N<10                 | N<10    | N<10    | N<10      |  |
| Non-English Learner  | >95%     | 35                   | 18.33   | 23.33   | 23.33     |  |
| English Learner Students without Disabilities                    | N<10     | N<10                 | N<10    | N<10    | N<10      |  |
| Non-English Learner Students with Disabilities                   | N<10     | N<10                 | N<10    | N<10    | N<10      |  |
| Non-English Learner Students without Disabilities                | >95%     | 29.63                | 18.52   | 25.93   | 25.93     |  |
| Female   | >95%     | RV                   | RV      | 28      | 24        |  |
| Female Students with Disabilities                                | N<10     | N<10                 | N<10    | N<10    | N<10      |  |
| Female Students without Disabilities                             | >95%     | RV                   | RV      | 33.33   | 28.57     |  |
| Female English Learner   | N<10     | N<10                 | N<10    | N<10    | N<10      |  |
| Female Non-English Learner                                       | >95%     | RV                   | RV      | 30.43   | 26.09     |  |
| Female English Learner without Disabilities                      | N<10     | N<10                 | N<10    | N<10    | N<10      |  |
| Female Non-English Learner with Disabilities                     | N<10     | N<10                 | N<10    | N<10    | N<10      |  |
| Female Non-English Learner without Disabilities                  | >95%     | RV                   | RV      | 36.84   | 31.58     |  |
| Male   | >95%     | 39.47                | RV      | RV      | 21.05     |  |
| Male Students with Disabilities                                  | N<10     | N<10                 | N<10    | N<10    | N<10      |  |
| Male Students without Disabilities                               | >95%     | 36.11                | RV      | RV      | 22.22     |  |
| Male English Learner   | N<10     | N<10                 | N<10    | N<10    | N<10      |  |
| Male Non-English Learner   | >95%     | 37.84                | RV      | RV      | 21.62     |  |
| Male English Learner without Disabilities                        | N<10     | N<10                 | N<10    | N<10    | N<10      |  |
| Male Non-English Learner with Disabilities                       | N<10     | N<10                 | N<10    | N<10    | N<10      |  |
| Male Non-English Learner without Disabilities                    | >95%     | 34.29                | RV      | RV      | 22.86     |  |
| African-American   |          |                      |         |         |           |  |
| African-American Students without Disabilities                   |          |                      |         |         |           |  |
| African-American Non-English Learner                             |          |                      |         |         |           |  |
| African-American Non-English Learner without Disabilities        |          |                      |         |         |           |  |
| African-American Female  |          |                      |         |         |           |  |
| African-American Female without Disabilities                     |          |                      |         |         |           |  |
| African-American Female Non-English Learner                      |          |                      |         |         |           |  |
| African-American Female Non-English Learner without Disabilities |          |                      |         |         |           |  |
| Hispanic   | N<10     | N<10                 | N<10    | N<10    | N<10      |  |
| Hispanic Students with Disabilities                              | N<10     | N<10                 | N<10    | N<10    | N<10      |  |
| Hispanic Students without Disabilities                           | N<10     | N<10                 | N<10    | N<10    | N<10      |  |
| Hispanic Non-English Learner                                     | N<10     | N<10                 | N<10    | N<10    | N<10      |  |
| Hispanic Non-English Learner with Disabilities                   | N<10     | N<10                 | N<10    | N<10    | N<10      |  |

|   |      |       | 2020-2021 |       |       |
|---|------|-------|-----------|-------|-------|
| Hispanic Non-English Learner without Disabilities         | N<10 | N<10  | N<10      | N<10  | N<10  |
| Hispanic Female   |      |       |           |       |       |
| Hispanic Female with Disabilities                         |      |       |           |       |       |
| Hispanic Female without Disabilities                      |      |       |           |       |       |
| Hispanic Female Non-English Learner                       |      |       |           |       |       |
| Hispanic Female Non-English Learner with Disabilities     |      |       |           |       |       |
| Hispanic Female Non-English Learner without Disabilities  |      |       |           |       |       |
| Hispanic Male   | N<10 | N<10  | N<10      | N<10  | N<10  |
| Hispanic Male with Disabilities                           | N<10 | N<10  | N<10      | N<10  | N<10  |
| Hispanic Male without Disabilities                        | N<10 | N<10  | N<10      | N<10  | N<10  |
| Hispanic Male Non-English Learner                         | N<10 | N<10  | N<10      | N<10  | N<10  |
| Hispanic Male Non-English Learner with Disabilities       | N<10 | N<10  | N<10      | N<10  | N<10  |
| Hispanic Male Non-English Learner without Disabilities    | N<10 | N<10  | N<10      | N<10  | N<10  |
| Caucasian   | >95% | 33.33 | 19.3      | 22.81 | 24.56 |
| Caucasian Students with Disabilities                      | N<10 | N<10  | N<10      | N<10  | N<10  |
| Caucasian Students without Disabilities                   | >95% | 28.85 | 19.23     | 25    | 26.92 |
| Caucasian English Learner                                 | N<10 | N<10  | N<10      | N<10  | N<10  |
| Caucasian Non-English Learner                             | >95% | 32.14 | 19.64     | 23.21 | 25    |
| Caucasian English Learner without Disabilities            | N<10 | N<10  | N<10      | N<10  | N<10  |
| Caucasian Non-English Learner with Disabilities           | N<10 | N<10  | N<10      | N<10  | N<10  |
| Caucasian Non-English Learner without Disabilities        | >95% | 27.45 | 19.61     | 25.49 | 27.45 |
| Caucasian Female  | >95% | RV    | RV        | 30.43 | 26.09 |
| Caucasian Female with Disabilities                        | N<10 | N<10  | N<10      | N<10  | N<10  |
| Caucasian Female without Disabilities                     | >95% | RV    | RV        | 36.84 | 31.58 |
| Caucasian Female English Learner                          | N<10 | N<10  | N<10      | N<10  | N<10  |
| Caucasian Female Non-English Learner                      | >95% | RV    | RV        | 31.82 | 27.27 |
| Caucasian Female English Learner without Disabilities     | N<10 | N<10  | N<10      | N<10  | N<10  |
| Caucasian Female Non-English Learner with Disabilities    | N<10 | N<10  | N<10      | N<10  | N<10  |
| Caucasian Female Non-English Learner without Disabilities | >95% | RV    | RV        | 38.89 | 33.33 |
| Caucasian Male  | >95% | 35.29 | RV        | RV    | 23.53 |
| Caucasian Male with Disabilities                          | N<10 | N<10  | N<10      | N<10  | N<10  |
| Caucasian Male without Disabilities                       | >95% | 33.33 | RV        | RV    | 24.24 |
| Caucasian Male Non-English Learner                        | >95% | 35.29 | RV        | RV    | 23.53 |
| Caucasian Male Non-English Learner with Disabilities      | N<10 | N<10  | N<10      | N<10  | N<10  |
| Caucasian Male Non-English Learner without Disabilities   | >95% | 33.33 | RV        | RV    | 24.24 |



|  |          | 2020-2021            |         |         |           |  |
|--|----------|----------------------|---------|---------|-----------|--|
|  | % Tested | % In Need of Support | % Close | % Ready | % Exceeds |  |
| Grade 10 Mathematics   |          |                      |         |         |           |  |
| All  | >95%     | 42.86                | 26.98   | RV      | RV        |  |
| Students with Disabilities                                       | N<10     | N<10                 | N<10    | N<10    | N<10      |  |
| Students without Disabilities                                    | >95%     | 40.35                | RV      | 26.32   | RV        |  |
| English Learner  | N<10     | N<10                 | N<10    | N<10    | N<10      |  |
| Non-English Learner  | >95%     | 40                   | 28.33   | RV      | RV        |  |
| English Learner Students without Disabilities                    | N<10     | N<10                 | N<10    | N<10    | N<10      |  |
| Non-English Learner Students with Disabilities                   | N<10     | N<10                 | N<10    | N<10    | N<10      |  |
| Non-English Learner Students without Disabilities                | >95%     | 37.04                | RV      | 27.78   | RV        |  |
| Female   | >95%     | 60                   | RV      | RV      | <5%       |  |
| Female Students with Disabilities                                | N<10     | N<10                 | N<10    | N<10    | N<10      |  |
| Female Students without Disabilities                             | >95%     | RV                   | RV      | 23.81   | <5%       |  |
| Female English Learner   | N<10     | N<10                 | N<10    | N<10    | N<10      |  |
| Female Non-English Learner                                       | >95%     | 56.52                | RV      | RV      | <5%       |  |
| Female English Learner without Disabilities                      | N<10     | N<10                 | N<10    | N<10    | N<10      |  |
| Female Non-English Learner with Disabilities                     | N<10     | N<10                 | N<10    | N<10    | N<10      |  |
| Female Non-English Learner without Disabilities                  | >95%     | RV                   | RV      | 26.32   | 5.26      |  |
| Male   | >95%     | 31.58                | 34.21   | RV      | RV        |  |
| Male Students with Disabilities                                  | N<10     | N<10                 | N<10    | N<10    | N<10      |  |
| Male Students without Disabilities                               | >95%     | RV                   | 36.11   | 27.78   | RV        |  |
| Male English Learner   | N<10     | N<10                 | N<10    | N<10    | N<10      |  |
| Male Non-English Learner   | >95%     | 29.73                | 35.14   | RV      | RV        |  |
| Male English Learner without Disabilities                        | N<10     | N<10                 | N<10    | N<10    | N<10      |  |
| Male Non-English Learner with Disabilities                       | N<10     | N<10                 | N<10    | N<10    | N<10      |  |
| Male Non-English Learner without Disabilities                    | >95%     | RV                   | 37.14   | 28.57   | RV        |  |
| African-American   |          |                      |         |         |           |  |
| African-American Students without Disabilities                   |          |                      |         |         |           |  |
| African-American Non-English Learner                             |          |                      |         |         |           |  |
| African-American Non-English Learner without Disabilities        |          |                      |         |         |           |  |
| African-American Female  |          |                      |         |         |           |  |
| African-American Female without Disabilities                     |          |                      |         |         |           |  |
| African-American Female Non-English Learner                      |          |                      |         |         |           |  |
| African-American Female Non-English Learner without Disabilities |          |                      |         |         |           |  |
| Hispanic   | N<10     | N<10                 | N<10    | N<10    | N<10      |  |
| Hispanic Students with Disabilities                              | N<10     | N<10                 | N<10    | N<10    | N<10      |  |
| Hispanic Students without Disabilities                           | N<10     | N<10                 | N<10    | N<10    | N<10      |  |
| Hispanic Non-English Learner                                     | N<10     | N<10                 | N<10    | N<10    | N<10      |  |
| Hispanic Non-English Learner with Disabilities                   | N<10     | N<10                 | N<10    | N<10    | N<10      |  |



|   |      |       | 2020-202 |       |      |
|---|------|-------|----------|-------|------|
| Hispanic Non-English Learner without Disabilities         | N<10 | N<10  | N<10     | N<10  | N<10 |
| Hispanic Female   |      |       |          |       |      |
| Hispanic Female with Disabilities                         |      |       |          |       |      |
| Hispanic Female without Disabilities                      |      |       |          |       |      |
| Hispanic Female Non-English Learner                       |      |       |          |       |      |
| Hispanic Female Non-English Learner with Disabilities     |      |       |          |       |      |
| Hispanic Female Non-English Learner without Disabilities  |      |       |          |       |      |
| Hispanic Male   | N<10 | N<10  | N<10     | N<10  | N<10 |
| Hispanic Male with Disabilities                           | N<10 | N<10  | N<10     | N<10  | N<10 |
| Hispanic Male without Disabilities                        | N<10 | N<10  | N<10     | N<10  | N<10 |
| Hispanic Male Non-English Learner                         | N<10 | N<10  | N<10     | N<10  | N<10 |
| Hispanic Male Non-English Learner with Disabilities       | N<10 | N<10  | N<10     | N<10  | N<10 |
| Hispanic Male Non-English Learner without Disabilities    | N<10 | N<10  | N<10     | N<10  | N<10 |
| Caucasian   | >95% | 40.35 | 28.07    | RV    | RV   |
| Caucasian Students with Disabilities                      | N<10 | N<10  | N<10     | N<10  | N<10 |
| Caucasian Students without Disabilities                   | >95% | 38.46 | RV       | 26.92 | RV   |
| Caucasian English Learner                                 | N<10 | N<10  | N<10     | N<10  | N<10 |
| Caucasian Non-English Learner                             | >95% | 39.29 | 28.57    | RV    | RV   |
| Caucasian English Learner without Disabilities            | N<10 | N<10  | N<10     | N<10  | N<10 |
| Caucasian Non-English Learner with Disabilities           | N<10 | N<10  | N<10     | N<10  | N<10 |
| Caucasian Non-English Learner without Disabilities        | >95% | 37.25 | RV       | 27.45 | RV   |
| Caucasian Female  | >95% | 56.52 | RV       | RV    | <5%  |
| Caucasian Female with Disabilities                        | N<10 | N<10  | N<10     | N<10  | N<10 |
| Caucasian Female without Disabilities                     | >95% | RV    | RV       | 26.32 | 5.26 |
| Caucasian Female English Learner                          | N<10 | N<10  | N<10     | N<10  | N<10 |
| Caucasian Female Non-English Learner                      | >95% | 54.55 | RV       | RV    | <5%  |
| Caucasian Female English Learner without Disabilities     | N<10 | N<10  | N<10     | N<10  | N<10 |
| Caucasian Female Non-English Learner with Disabilities    | N<10 | N<10  | N<10     | N<10  | N<10 |
| Caucasian Female Non-English Learner without Disabilities | >95% | RV    | RV       | 27.78 | 5.56 |
| Caucasian Male  | >95% | 29.41 | 35.29    | RV    | RV   |
| Caucasian Male with Disabilities                          | N<10 | N<10  | N<10     | N<10  | N<10 |
| Caucasian Male without Disabilities                       | >95% | RV    | 36.36    | RV    | 9.09 |
| Caucasian Male Non-English Learner                        | >95% | 29.41 | 35.29    | RV    | RV   |
| Caucasian Male Non-English Learner with Disabilities      | N<10 | N<10  | N<10     | N<10  | N<10 |
| Caucasian Male Non-English Learner without Disabilities   | >95% | RV    | 36.36    | RV    | 9.09 |
|   |      |       |          |       |      |



|   |          | 2020-2021            |         |         |           |  |
|---|----------|----------------------|---------|---------|-----------|--|
|   | % Tested | % In Need of Support | % Close | % Ready | % Exceeds |  |
| Grade 10 Science  |          |                      |         |         |           |  |
| All   | >95%     | 34.92                | 34.92   | RV      | RV        |  |
| Students with Disabilities  | N<10     | N<10                 | N<10    | N<10    | N<10      |  |
| Students without Disabilities                                       | >95%     | 31.58                | 35.09   | RV      | RV        |  |
| English Learner   | N<10     | N<10                 | N<10    | N<10    | N<10      |  |
| Non-English Learner   | >95%     | 35                   | 33.33   | RV      | RV        |  |
| English Learner Students without Disabilities                       | N<10     | N<10                 | N<10    | N<10    | N<10      |  |
| Non-English Learner Students with Disabilities                      | N<10     | N<10                 | N<10    | N<10    | N<10      |  |
| Non-English Learner Students without Disabilities                   | >95%     | 31.48                | 33.33   | RV      | RV        |  |
| Female  | >95%     | RV                   | RV      | 28      | <5%       |  |
| Female Students with Disabilities                                   | N<10     | N<10                 | N<10    | N<10    | N<10      |  |
| Female Students without Disabilities                                | >95%     | RV                   | RV      | 33.33   | <5%       |  |
| Female English Learner  | N<10     | N<10                 | N<10    | N<10    | N<10      |  |
| Female Non-English Learner  | >95%     | RV                   | RV      | 30.43   | <5%       |  |
| Female English Learner without Disabilities                         | N<10     | N<10                 | N<10    | N<10    | N<10      |  |
| Female Non-English Learner with Disabilities                        | N<10     | N<10                 | N<10    | N<10    | N<10      |  |
| Female Non-English Learner without Disabilities                     | >95%     | RV                   | RV      | 36.84   | 5.26      |  |
| Male  | >95%     | 36.84                | 34.21   | RV      | RV        |  |
| Male Students with Disabilities                                     | N<10     | N<10                 | N<10    | N<10    | N<10      |  |
| Male Students without Disabilities                                  | >95%     | 33.33                | 36.11   | RV      | RV        |  |
| Male English Learner  | N<10     | N<10                 | N<10    | N<10    | N<10      |  |
| Male Non-English Learner  | >95%     | 35.14                | 35.14   | RV      | RV        |  |
| Male English Learner without Disabilities                           | N<10     | N<10                 | N<10    | N<10    | N<10      |  |
| Male Non-English Learner with Disabilities                          | N<10     | N<10                 | N<10    | N<10    | N<10      |  |
| Male Non-English Learner without Disabilities                       | >95%     | 31.43                | 37.14   | RV      | RV        |  |
| African-American  |          |                      |         |         |           |  |
| African-American Students without Disabilities                      |          |                      |         |         |           |  |
| African-American Non-English Learner                                |          |                      |         |         |           |  |
| African-American Non-English Learner without Disabilities           |          |                      |         |         |           |  |
| African-American Female   |          |                      |         |         |           |  |
| African-American Female without Disabilities                        |          |                      |         |         |           |  |
| African-American Female Non-English Learner                         |          |                      |         |         |           |  |
| African-American Female Non-English Learner without<br>Disabilities |          |                      |         |         |           |  |
| Hispanic  | N<10     | N<10                 | N<10    | N<10    | N<10      |  |
| Hispanic Students with Disabilities                                 | N<10     | N<10                 | N<10    | N<10    | N<10      |  |
| Hispanic Students without Disabilities                              | N<10     | N<10                 | N<10    | N<10    | N<10      |  |
| Hispanic Non-English Learner  | N<10     | N<10                 | N<10    | N<10    | N<10      |  |
| Hispanic Non-English Learner with Disabilities                      | N<10     | N<10                 | N<10    | N<10    | N<10      |  |

| spanic Non-English Learner without Disabilities<br>spanic Female | N<10 |       | 2020-2021 |       |      |
|--|------|-------|-----------|-------|------|
| · •  | N<10 |       |           |       |      |
| spanic Female  |      | N<10  | N<10      | N<10  | N<10 |
|  |      |       |           |       |      |
| spanic Female with Disabilities                                  |      |       |           |       |      |
| spanic Female without Disabilities                               |      |       |           |       |      |
| spanic Female Non-English Learner                                |      |       |           |       |      |
| spanic Female Non-English Learner with Disabilities              |      |       |           |       |      |
| spanic Female Non-English Learner without Disabilities           |      |       |           |       |      |
| spanic Male  | N<10 | N<10  | N<10      | N<10  | N<10 |
| spanic Male with Disabilities                                    | N<10 | N<10  | N<10      | N<10  | N<10 |
| spanic Male without Disabilities                                 | N<10 | N<10  | N<10      | N<10  | N<10 |
| spanic Male Non-English Learner                                  | N<10 | N<10  | N<10      | N<10  | N<10 |
| spanic Male Non-English Learner with Disabilities                | N<10 | N<10  | N<10      | N<10  | N<10 |
| spanic Male Non-English Learner without Disabilities             | N<10 | N<10  | N<10      | N<10  | N<10 |
| aucasian   | >95% | 33.33 | 33.33     | RV    | RV   |
| aucasian Students with Disabilities                              | N<10 | N<10  | N<10      | N<10  | N<10 |
| aucasian Students without Disabilities                           | >95% | 30.77 | 32.69     | RV    | RV   |
| aucasian English Learner   | N<10 | N<10  | N<10      | N<10  | N<10 |
| aucasian Non-English Learner                                     | >95% | 33.93 | 32.14     | RV    | RV   |
| aucasian English Learner without Disabilities                    | N<10 | N<10  | N<10      | N<10  | N<10 |
| aucasian Non-English Learner with Disabilities                   | N<10 | N<10  | N<10      | N<10  | N<10 |
| aucasian Non-English Learner without Disabilities                | >95% | 31.37 | 31.37     | RV    | RV   |
| aucasian Female  | >95% | RV    | RV        | 30.43 | <5%  |
| aucasian Female with Disabilities                                | N<10 | N<10  | N<10      | N<10  | N<10 |
| aucasian Female without Disabilities                             | >95% | RV    | RV        | 36.84 | 5.26 |
| aucasian Female English Learner                                  | N<10 | N<10  | N<10      | N<10  | N<10 |
| aucasian Female Non-English Learner                              | >95% | RV    | RV        | 31.82 | <5%  |
| aucasian Female English Learner without Disabilities             | N<10 | N<10  | N<10      | N<10  | N<10 |
| aucasian Female Non-English Learner with Disabilities            | N<10 | N<10  | N<10      | N<10  | N<10 |
| aucasian Female Non-English Learner without Disabilities         | >95% | RV    | RV        | 38.89 | 5.56 |
| aucasian Male  | >95% | 35.29 | 32.35     | RV    | RV   |
| aucasian Male with Disabilities                                  | N<10 | N<10  | N<10      | N<10  | N<10 |
| aucasian Male without Disabilities                               | >95% | 33.33 | 33.33     | RV    | RV   |
| aucasian Male Non-English Learner                                | >95% | 35.29 | 32.35     | RV    | RV   |
| aucasian Male Non-English Learner with Disabilities              | N<10 | N<10  | N<10      | N<10  | N<10 |
| aucasian Male Non-English Learner without Disabilities           | >95% | 33.33 | 33.33     | RV    | RV   |



|  |          | 2020-2021            |         |         |           |  |
|--|----------|----------------------|---------|---------|-----------|--|
|  | % Tested | % In Need of Support | % Close | % Ready | % Exceeds |  |
| All Grades English Language Arts (ELA)                           |          |                      |         |         |           |  |
| All  | >97%     | 26.52                | 18.94   | 21.97   | 32.58     |  |
| Students with Disabilities                                       | >95%     | 70.37                | 14.81   | RV      | RV        |  |
| Students without Disabilities                                    | >97%     | 18.57                | 19.69   | 24.38   | 37.36     |  |
| English Learner  | N<10     | N<10                 | N<10    | N<10    | N<10      |  |
| Non-English Learner  | >97%     | 26.39                | 18.93   | 22.18   | 32.5      |  |
| English Learner Students without Disabilities                    | N<10     | N<10                 | N<10    | N<10    | N<10      |  |
| Non-English Learner Students with Disabilities                   | >95%     | 70.37                | 14.81   | RV      | RV        |  |
| Non-English Learner Students without Disabilities                | >97%     | 18.33                | 19.68   | 24.66   | 37.33     |  |
| Female   | >95%     | 19.01                | 14.88   | 24.38   | 41.74     |  |
| Female Students with Disabilities                                | >95%     | RV                   | RV      | <5%     | 7.41      |  |
| Female Students without Disabilities                             | >95%     | 12.56                | 13.95   | 27.44   | 46.05     |  |
| Female English Learner   | N<10     | N<10                 | N<10    | N<10    | N<10      |  |
| Female Non-English Learner                                       | >95%     | 18.91                | 14.71   | 24.79   | 41.6      |  |
| Female English Learner without Disabilities                      | N<10     | N<10                 | N<10    | N<10    | N<10      |  |
| Female Non-English Learner with Disabilities                     | >95%     | RV                   | RV      | <5%     | 7.41      |  |
| Female Non-English Learner without Disabilities                  | >95%     | 12.32                | 13.74   | 27.96   | 45.97     |  |
| Male   | >95%     | 32.87                | 22.38   | 19.93   | 24.83     |  |
| Male Students with Disabilities                                  | >95%     | 70.37                | RV      | RV      | 5.56      |  |
| Male Students without Disabilities                               | >95%     | 24.14                | 25      | 21.55   | 29.31     |  |
| Male English Learner   | N<10     | N<10                 | N<10    | N<10    | N<10      |  |
| Male Non-English Learner   | >95%     | 32.63                | 22.46   | 20      | 24.91     |  |
| Male English Learner without Disabilities                        | N<10     | N<10                 | N<10    | N<10    | N<10      |  |
| Male Non-English Learner with Disabilities                       | >95%     | 70.37                | RV      | RV      | 5.56      |  |
| Male Non-English Learner without Disabilities                    | >95%     | 23.81                | 25.11   | 21.65   | 29.44     |  |
| African-American   |          |                      |         |         |           |  |
| African-American Students without Disabilities                   |          |                      |         |         |           |  |
| African-American Non-English Learner                             |          |                      |         |         |           |  |
| African-American Non-English Learner without Disabilities        |          |                      |         |         |           |  |
| African-American Female  |          |                      |         |         |           |  |
| African-American Female without Disabilities                     |          |                      |         |         |           |  |
| African-American Female Non-English Learner                      |          |                      |         |         |           |  |
| African-American Female Non-English Learner without Disabilities |          |                      |         |         |           |  |
| Hispanic   | >95%     | RV                   | RV      | 35.71   | 28.57     |  |
| Hispanic Students with Disabilities                              | N<10     | N<10                 | N<10    | N<10    | N<10      |  |
| Hispanic Students without Disabilities                           | >95%     | RV                   | RV      | 38.46   | 30.77     |  |
| Hispanic Non-English Learner                                     | >95%     | RV                   | RV      | 35.71   | 28.57     |  |
| Hispanic Non-English Learner with Disabilities                   | N<10     | N<10                 | N<10    | N<10    | N<10      |  |

|   |      |       | 2020-202 |       |       |
|---|------|-------|----------|-------|-------|
| Hispanic Non-English Learner without Disabilities         | >95% | RV    | RV       | 38.46 | 30.77 |
| Hispanic Female   | N<10 | N<10  | N<10     | N<10  | N<10  |
| Hispanic Female with Disabilities                         |      |       |          |       |       |
| Hispanic Female without Disabilities                      | N<10 | N<10  | N<10     | N<10  | N<10  |
| Hispanic Female Non-English Learner                       | N<10 | N<10  | N<10     | N<10  | N<10  |
| Hispanic Female Non-English Learner with Disabilities     |      |       |          |       |       |
| Hispanic Female Non-English Learner without Disabilities  | N<10 | N<10  | N<10     | N<10  | N<10  |
| Hispanic Male   | >95% | RV    | RV       | 27.27 | 27.27 |
| Hispanic Male with Disabilities                           | N<10 | N<10  | N<10     | N<10  | N<10  |
| Hispanic Male without Disabilities                        | >95% | RV    | RV       | 30    | 30    |
| Hispanic Male Non-English Learner                         | >95% | RV    | RV       | 27.27 | 27.27 |
| Hispanic Male Non-English Learner with Disabilities       | N<10 | N<10  | N<10     | N<10  | N<10  |
| Hispanic Male Non-English Learner without Disabilities    | >95% | RV    | RV       | 30    | 30    |
| Caucasian   | >97% | 25.51 | 20       | 21.43 | 33.06 |
| Caucasian Students with Disabilities                      | >95% | 69.74 | 15.79    | RV    | RV    |
| Caucasian Students without Disabilities                   | >97% | 17.39 | 20.77    | 23.67 | 38.16 |
| Caucasian English Learner                                 | N<10 | N<10  | N<10     | N<10  | N<10  |
| Caucasian Non-English Learner                             | >97% | 25.46 | 20.12    | 21.56 | 32.85 |
| Caucasian English Learner without Disabilities            | N<10 | N<10  | N<10     | N<10  | N<10  |
| Caucasian Non-English Learner with Disabilities           | >95% | 69.74 | 15.79    | RV    | RV    |
| Caucasian Non-English Learner without Disabilities        | >97% | 17.27 | 20.92    | 23.84 | 37.96 |
| Caucasian Female  | >95% | 19.47 | 15.04    | 23.01 | 42.48 |
| Caucasian Female with Disabilities                        | >95% | RV    | RV       | <5%   | 7.41  |
| Caucasian Female without Disabilities                     | >95% | 12.56 | 14.07    | 26.13 | 47.24 |
| Caucasian Female English Learner                          | N<10 | N<10  | N<10     | N<10  | N<10  |
| Caucasian Female Non-English Learner                      | >95% | 19.28 | 15.25    | 23.32 | 42.15 |
| Caucasian Female English Learner without Disabilities     | N<10 | N<10  | N<10     | N<10  | N<10  |
| Caucasian Female Non-English Learner with Disabilities    | >95% | RV    | RV       | <5%   | 7.41  |
| Caucasian Female Non-English Learner without Disabilities | >95% | 12.24 | 14.29    | 26.53 | 46.94 |
| Caucasian Male  | >95% | 30.68 | 24.24    | 20.08 | 25    |
| Caucasian Male with Disabilities                          | >95% | 69.39 | RV       | RV    | <5%   |
| Caucasian Male without Disabilities                       | >95% | 21.86 | 26.98    | 21.4  | 29.77 |
| Caucasian Male Non-English Learner                        | >95% | 30.68 | 24.24    | 20.08 | 25    |
| Caucasian Male Non-English Learner with Disabilities      | >95% | 69.39 | RV       | RV    | <5%   |
| Caucasian Male Non-English Learner without Disabilities   | >95% | 21.86 | 26.98    | 21.4  | 29.77 |
|   |      |       |          |       |       |



|  |          | 2020-2021            |         |         |           |  |
|--|----------|----------------------|---------|---------|-----------|--|
|  | % Tested | % In Need of Support | % Close | % Ready | % Exceeds |  |
| All Grades Mathematics   |          |                      |         |         |           |  |
| All  | >97%     | 19.7                 | 27.65   | 33.9    | 18.75     |  |
| Students with Disabilities                                       | >95%     | 53.09                | 30.86   | RV      | RV        |  |
| Students without Disabilities                                    | >97%     | 13.65                | 27.07   | 38.7    | 20.58     |  |
| English Learner  | N<10     | N<10                 | N<10    | N<10    | N<10      |  |
| Non-English Learner  | >97%     | 19.31                | 27.92   | 34.23   | 18.55     |  |
| English Learner Students without Disabilities                    | N<10     | N<10                 | N<10    | N<10    | N<10      |  |
| Non-English Learner Students with Disabilities                   | >95%     | 53.09                | 30.86   | RV      | RV        |  |
| Non-English Learner Students without Disabilities                | >97%     | 13.12                | 27.38   | 39.14   | 20.36     |  |
| Female   | >95%     | 16.94                | 26.03   | 38.02   | 19.01     |  |
| Female Students with Disabilities                                | >95%     | 48.15                | 40.74   | RV      | RV        |  |
| Female Students without Disabilities                             | >95%     | 13.02                | 24.19   | 41.86   | 20.93     |  |
| Female English Learner   | N<10     | N<10                 | N<10    | N<10    | N<10      |  |
| Female Non-English Learner                                       | >95%     | 16.39                | 26.47   | 38.66   | 18.49     |  |
| Female English Learner without Disabilities                      | N<10     | N<10                 | N<10    | N<10    | N<10      |  |
| Female Non-English Learner with Disabilities                     | >95%     | 48.15                | 40.74   | RV      | RV        |  |
| Female Non-English Learner without Disabilities                  | >95%     | 12.32                | 24.64   | 42.65   | 20.38     |  |
| Male   | >95%     | 22.03                | 29.02   | 30.42   | 18.53     |  |
| Male Students with Disabilities                                  | >95%     | 55.56                | 25.93   | RV      | RV        |  |
| Male Students without Disabilities                               | >95%     | 14.22                | 29.74   | 35.78   | 20.26     |  |
| Male English Learner   | N<10     | N<10                 | N<10    | N<10    | N<10      |  |
| Male Non-English Learner   | >95%     | 21.75                | 29.12   | 30.53   | 18.6      |  |
| Male English Learner without Disabilities                        | N<10     | N<10                 | N<10    | N<10    | N<10      |  |
| Male Non-English Learner with Disabilities                       | >95%     | 55.56                | 25.93   | RV      | RV        |  |
| Male Non-English Learner without Disabilities                    | >95%     | 13.85                | 29.87   | 35.93   | 20.35     |  |
| African-American   |          |                      |         |         |           |  |
| African-American Students without Disabilities                   |          |                      |         |         |           |  |
| African-American Non-English Learner                             |          |                      |         |         |           |  |
| African-American Non-English Learner without Disabilities        |          |                      |         |         |           |  |
| African-American Female  |          |                      |         |         |           |  |
| African-American Female without Disabilities                     |          |                      |         |         |           |  |
| African-American Female Non-English Learner                      |          |                      |         |         |           |  |
| African-American Female Non-English Learner without Disabilities |          |                      |         |         |           |  |
| Hispanic   | >95%     | RV                   | RV      | 35.71   | 21.43     |  |
| Hispanic Students with Disabilities                              | N<10     | N<10                 | N<10    | N<10    | N<10      |  |
| Hispanic Students without Disabilities                           | >95%     | RV                   | RV      | 38.46   | 23.08     |  |
| Hispanic Non-English Learner                                     | >95%     | RV                   | RV      | 35.71   | 21.43     |  |
| Hispanic Non-English Learner with Disabilities                   | N<10     | N<10                 | N<10    | N<10    | N<10      |  |

|   |      |       | 2020-2021 |       |       |
|---|------|-------|-----------|-------|-------|
| Hispanic Non-English Learner without Disabilities         | >95% | RV    | RV        | 38.46 | 23.08 |
| Hispanic Female   | N<10 | N<10  | N<10      | N<10  | N<10  |
| Hispanic Female with Disabilities                         |      |       |           |       |       |
| Hispanic Female without Disabilities                      | N<10 | N<10  | N<10      | N<10  | N<10  |
| Hispanic Female Non-English Learner                       | N<10 | N<10  | N<10      | N<10  | N<10  |
| Hispanic Female Non-English Learner with Disabilities     |      |       |           |       |       |
| Hispanic Female Non-English Learner without Disabilities  | N<10 | N<10  | N<10      | N<10  | N<10  |
| Hispanic Male   | >95% | RV    | RV        | 36.36 | 18.18 |
| Hispanic Male with Disabilities                           | N<10 | N<10  | N<10      | N<10  | N<10  |
| Hispanic Male without Disabilities                        | >95% | RV    | RV        | 40    | 20    |
| Hispanic Male Non-English Learner                         | >95% | RV    | RV        | 36.36 | 18.18 |
| Hispanic Male Non-English Learner with Disabilities       | N<10 | N<10  | N<10      | N<10  | N<10  |
| Hispanic Male Non-English Learner without Disabilities    | >95% | RV    | RV        | 40    | 20    |
| Caucasian   | >97% | 18.98 | 27.96     | 34.49 | 18.57 |
| Caucasian Students with Disabilities                      | >95% | 52.63 | 31.58     | RV    | RV    |
| Caucasian Students without Disabilities                   | >97% | 12.8  | 27.29     | 39.37 | 20.53 |
| Caucasian English Learner                                 | N<10 | N<10  | N<10      | N<10  | N<10  |
| Caucasian Non-English Learner                             | >97% | 18.89 | 28.13     | 34.7  | 18.28 |
| Caucasian English Learner without Disabilities            | N<10 | N<10  | N<10      | N<10  | N<10  |
| Caucasian Non-English Learner with Disabilities           | >95% | 52.63 | 31.58     | RV    | RV    |
| Caucasian Non-English Learner without Disabilities        | >97% | 12.65 | 27.49     | 39.66 | 20.19 |
| Caucasian Female  | >95% | 16.81 | 26.11     | 38.05 | 19.03 |
| Caucasian Female with Disabilities                        | >95% | 48.15 | 40.74     | RV    | RV    |
| Caucasian Female without Disabilities                     | >95% | 12.56 | 24.12     | 42.21 | 21.11 |
| Caucasian Female English Learner                          | N<10 | N<10  | N<10      | N<10  | N<10  |
| Caucasian Female Non-English Learner                      | >95% | 16.59 | 26.46     | 38.57 | 18.39 |
| Caucasian Female English Learner without Disabilities     | N<10 | N<10  | N<10      | N<10  | N<10  |
| Caucasian Female Non-English Learner with Disabilities    | >95% | 48.15 | 40.74     | RV    | RV    |
| Caucasian Female Non-English Learner without Disabilities | >95% | 12.24 | 24.49     | 42.86 | 20.41 |
| Caucasian Male  | >95% | 20.83 | 29.55     | 31.44 | 18.18 |
| Caucasian Male with Disabilities                          | >95% | 55.1  | 26.53     | RV    | RV    |
| Caucasian Male without Disabilities                       | >95% | 13.02 | 30.23     | 36.74 | 20    |
| Caucasian Male Non-English Learner                        | >95% | 20.83 | 29.55     | 31.44 | 18.18 |
| Caucasian Male Non-English Learner with Disabilities      | >95% | 55.1  | 26.53     | RV    | RV    |
| Caucasian Male Non-English Learner without Disabilities   | >95% | 13.02 | 30.23     | 36.74 | 20    |



MODULE: Crosstab - ACT Aspire

|   |          |                      | 2020-2021 |         |           |
|---|----------|----------------------|-----------|---------|-----------|
|   | % Tested | % In Need of Support | % Close   | % Ready | % Exceeds |
| All Grades Science  |          |                      |           |         |           |
| All   | >97%     | 30.87                | 21.02     | 26.14   | 21.97     |
| Students with Disabilities  | >95%     | 72.84                | 14.81     | RV      | RV        |
| Students without Disabilities                                       | >97%     | 23.27                | 22.15     | 29.75   | 24.83     |
| English Learner   | N<10     | N<10                 | N<10      | N<10    | N<10      |
| Non-English Learner   | >97%     | 30.98                | 20.84     | 26.39   | 21.8      |
| English Learner Students without Disabilities                       | N<10     | N<10                 | N<10      | N<10    | N<10      |
| Non-English Learner Students with Disabilities                      | >95%     | 72.84                | 14.81     | RV      | RV        |
| Non-English Learner Students without Disabilities                   | >97%     | 23.3                 | 21.95     | 30.09   | 24.66     |
| Female  | >95%     | 27.69                | 21.49     | 30.58   | 20.25     |
| Female Students with Disabilities                                   | >95%     | RV                   | RV        | <5%     | <5%       |
| Female Students without Disabilities                                | >95%     | 21.86                | 21.4      | 34.42   | 22.33     |
| Female English Learner  | N<10     | N<10                 | N<10      | N<10    | N<10      |
| Female Non-English Learner  | >95%     | 28.15                | 21.01     | 31.09   | 19.75     |
| Female English Learner without Disabilities                         | N<10     | N<10                 | N<10      | N<10    | N<10      |
| Female Non-English Learner with Disabilities                        | >95%     | RV                   | RV        | <5%     | <5%       |
| Female Non-English Learner without Disabilities                     | >95%     | 22.27                | 20.85     | 35.07   | 21.8      |
| Male  | >95%     | 33.57                | 20.63     | 22.38   | 23.43     |
| Male Students with Disabilities                                     | >95%     | 72.22                | RV        | RV      | 7.41      |
| Male Students without Disabilities                                  | >95%     | 24.57                | 22.84     | 25.43   | 27.16     |
| Male English Learner  | N<10     | N<10                 | N<10      | N<10    | N<10      |
| Male Non-English Learner  | >95%     | 33.33                | 20.7      | 22.46   | 23.51     |
| Male English Learner without Disabilities                           | N<10     | N<10                 | N<10      | N<10    | N<10      |
| Male Non-English Learner with Disabilities                          | >95%     | 72.22                | RV        | RV      | 7.41      |
| Male Non-English Learner without Disabilities                       | >95%     | 24.24                | 22.94     | 25.54   | 27.27     |
| African-American  |          |                      |           |         |           |
| African-American Students without Disabilities                      |          |                      |           |         |           |
| African-American Non-English Learner                                |          |                      |           |         |           |
| African-American Non-English Learner without Disabilities           |          |                      |           |         |           |
| African-American Female   |          |                      |           |         |           |
| African-American Female without Disabilities                        |          |                      |           |         |           |
| African-American Female Non-English Learner                         |          |                      |           |         |           |
| African-American Female Non-English Learner without<br>Disabilities |          |                      |           |         |           |
| Hispanic  | >95%     | RV                   | RV        | 28.57   | 14.29     |
| Hispanic Students with Disabilities                                 | N<10     | N<10                 | N<10      | N<10    | N<10      |
| Hispanic Students without Disabilities                              | >95%     | RV                   | RV        | 30.77   | 15.38     |
| Hispanic Non-English Learner  | >95%     | RV                   | RV        | 28.57   | 14.29     |
| Hispanic Non-English Learner with Disabilities                      | N<10     | N<10                 | N<10      | N<10    | N<10      |

|   |      |       | 2020-2021 |       |       |
|---|------|-------|-----------|-------|-------|
| Hispanic Non-English Learner without Disabilities         | >95% | RV    | RV        | 30.77 | 15.38 |
| Hispanic Female   | N<10 | N<10  | N<10      | N<10  | N<10  |
| Hispanic Female with Disabilities                         |      |       |           |       |       |
| Hispanic Female without Disabilities                      | N<10 | N<10  | N<10      | N<10  | N<10  |
| Hispanic Female Non-English Learner                       | N<10 | N<10  | N<10      | N<10  | N<10  |
| Hispanic Female Non-English Learner with Disabilities     |      |       |           |       |       |
| Hispanic Female Non-English Learner without Disabilities  | N<10 | N<10  | N<10      | N<10  | N<10  |
| Hispanic Male   | >95% | RV    | RV        | 9.09  | 18.18 |
| Hispanic Male with Disabilities                           | N<10 | N<10  | N<10      | N<10  | N<10  |
| Hispanic Male without Disabilities                        | >95% | RV    | RV        | 10    | 20    |
| Hispanic Male Non-English Learner                         | >95% | RV    | RV        | 9.09  | 18.18 |
| Hispanic Male Non-English Learner with Disabilities       | N<10 | N<10  | N<10      | N<10  | N<10  |
| Hispanic Male Non-English Learner without Disabilities    | >95% | RV    | RV        | 10    | 20    |
| Caucasian   | >97% | 30.61 | 21.02     | 25.51 | 22.86 |
| Caucasian Students with Disabilities                      | >95% | 72.37 | 15.79     | RV    | RV    |
| Caucasian Students without Disabilities                   | >97% | 22.95 | 21.98     | 29.23 | 25.85 |
| Caucasian English Learner                                 | N<10 | N<10  | N<10      | N<10  | N<10  |
| Caucasian Non-English Learner                             | >97% | 30.8  | 20.94     | 25.67 | 22.59 |
| Caucasian English Learner without Disabilities            | N<10 | N<10  | N<10      | N<10  | N<10  |
| Caucasian Non-English Learner with Disabilities           | >95% | 72.37 | 15.79     | RV    | RV    |
| Caucasian Non-English Learner without Disabilities        | >97% | 23.11 | 21.9      | 29.44 | 25.55 |
| Caucasian Female  | >95% | 28.32 | 21.68     | 29.2  | 20.8  |
| Caucasian Female with Disabilities                        | >95% | RV    | RV        | <5%   | <5%   |
| Caucasian Female without Disabilities                     | >95% | 22.11 | 21.61     | 33.17 | 23.12 |
| Caucasian Female English Learner                          | N<10 | N<10  | N<10      | N<10  | N<10  |
| Caucasian Female Non-English Learner                      | >95% | 28.7  | 21.52     | 29.6  | 20.18 |
| Caucasian Female English Learner without Disabilities     | N<10 | N<10  | N<10      | N<10  | N<10  |
| Caucasian Female Non-English Learner with Disabilities    | >95% | RV    | RV        | <5%   | <5%   |
| Caucasian Female Non-English Learner without Disabilities | >95% | 22.45 | 21.43     | 33.67 | 22.45 |
| Caucasian Male  | >95% | 32.58 | 20.45     | 22.35 | 24.62 |
| Caucasian Male with Disabilities                          | >95% | 71.43 | RV        | RV    | 8.16  |
| Caucasian Male without Disabilities                       | >95% | 23.72 | 22.33     | 25.58 | 28.37 |
| Caucasian Male Non-English Learner                        | >95% | 32.58 | 20.45     | 22.35 | 24.62 |
| Caucasian Male Non-English Learner with Disabilities      | >95% | 71.43 | RV        | RV    | 8.16  |
|   |      |       |           |       |       |



## **MODULE: Crosstab - Graduation Rates**

|  | 2020-2021 |
|--|-----------|
| Four Year Graduation Rates                                       |           |
| All  | >95%      |
| Students with Disabilities                                       | N<10      |
| Students without Disabilities                                    | >95%      |
| English Learner  |           |
| Non-English Learner  | >95%      |
| English Learner Students without Disabilities                    |           |
| Non-English Learner Students with Disabilities                   | N<10      |
| Non-English Learner Students without Disabilities                | >95%      |
| Female   | >95%      |
| Female Students with Disabilities                                | N<10      |
| Female Students without Disabilities                             | >95%      |
| Female English Learner   |           |
| Female Non-English Learner                                       | >95%      |
| Female English Learner without Disabilities                      |           |
| Female Non-English Learner with Disabilities                     | N<10      |
| Female Non-English Learner without Disabilities                  | >95%      |
| Male   | >95%      |
| Male Students with Disabilities                                  | N<10      |
| Male Students without Disabilities                               | >95%      |
| Male Non-English Learner   | >95%      |
| Male Non-English Learner with Disabilities                       | N<10      |
| Male Non-English Learner without Disabilities                    | >95%      |
| African-American   | N<10      |
| African-American Students without Disabilities                   | N<10      |
| African-American Non-English Learner                             | N<10      |
| African-American Non-English Learner without Disabilities        | N<10      |
| African-American Female  | N<10      |
| African-American Female without Disabilities                     | N<10      |
| African-American Female Non-English Learner                      | N<10      |
| African-American Female Non-English Learner without Disabilities | N<10      |
| Hispanic   | N<10      |
| Hispanic Students with Disabilities                              | N<10      |
| Hispanic Students without Disabilities                           | N<10      |
| Hispanic English Learner   |           |
| Hispanic Non-English Learner                                     | N<10      |
| Hispanic English Learner without Disabilities                    |           |
| Hispanic Non-English Learner with Disabilities                   | N<10      |
| Hispanic Non-English Learner without Disabilities                | N<10      |
| Hispanic Female  | N<10      |
| Hispanic Female with Disabilities                                | N<10      |
| D 147  |           |

|   | 2020-2021 |
|---|-----------|
| Hispanic Female without Disabilities                      | N<10      |
| Hispanic Female English Learner                           |           |
| Hispanic Female Non-English Learner                       | N<10      |
| Hispanic Female English Learner without Disabilities      |           |
| Hispanic Female Non-English Learner with Disabilities     | N<10      |
| Hispanic Female Non-English Learner without Disabilities  | N<10      |
| Hispanic Male   |           |
| Hispanic Male without Disabilities                        |           |
| Hispanic Male Non-English Learner                         |           |
| Hispanic Male Non-English Learner without Disabilities    |           |
| Caucasian   | >95%      |
| Caucasian Students with Disabilities                      | N<10      |
| Caucasian Students without Disabilities                   | >95%      |
| Caucasian English Learner                                 |           |
| Caucasian Non-English Learner                             | >95%      |
| Caucasian English Learner without Disabilities            |           |
| Caucasian Non-English Learner with Disabilities           | N<10      |
| Caucasian Non-English Learner without Disabilities        | >95%      |
| Caucasian Female  | >95%      |
| Caucasian Female with Disabilities                        | N<10      |
| Caucasian Female without Disabilities                     | >95%      |
| Caucasian Female English Learner                          |           |
| Caucasian Female Non-English Learner                      | >95%      |
| Caucasian Female English Learner without Disabilities     |           |
| Caucasian Female Non-English Learner with Disabilities    | N<10      |
| Caucasian Female Non-English Learner without Disabilities | >95%      |
| Caucasian Male  | >95%      |
| Caucasian Male with Disabilities                          | N<10      |
| Caucasian Male without Disabilities                       | >95%      |
| Caucasian Male Non-English Learner                        | >95%      |
| Caucasian Male Non-English Learner with Disabilities      | N<10      |
| Caucasian Male Non-English Learner without Disabilities   | >95%      |



## **MODULE: Crosstab - Graduation Rates**

|  | 2020-2021 |
|--|-----------|
| Five Year Graduation Rates                                       |           |
| All  | >95%      |
| Students with Disabilities                                       | N<10      |
| Students without Disabilities                                    | >95%      |
| English Learner  |           |
| Non-English Learner  | >95%      |
| English Learner Students without Disabilities                    |           |
| Non-English Learner Students with Disabilities                   | N<10      |
| Non-English Learner Students without Disabilities                | >95%      |
| Female   | >95%      |
| Female Students with Disabilities                                | N<10      |
| Female Students without Disabilities                             | >95%      |
| Female English Learner   |           |
| Female Non-English Learner                                       | >95%      |
| Female English Learner without Disabilities                      |           |
| Female Non-English Learner with Disabilities                     | N<10      |
| Female Non-English Learner without Disabilities                  | >95%      |
| Male   | >95%      |
| Male Students with Disabilities                                  | N<10      |
| Male Students without Disabilities                               | >95%      |
| Male Non-English Learner   | >95%      |
| Male Non-English Learner with Disabilities                       | N<10      |
| Male Non-English Learner without Disabilities                    | >95%      |
| African-American   | N<10      |
| African-American Students without Disabilities                   | N<10      |
| African-American Non-English Learner                             | N<10      |
| African-American Non-English Learner without Disabilities        | N<10      |
| African-American Female  | N<10      |
| African-American Female without Disabilities                     | N<10      |
| African-American Female Non-English Learner                      | N<10      |
| African-American Female Non-English Learner without Disabilities | N<10      |
| Hispanic   | N<10      |
| Hispanic Students without Disabilities                           | N<10      |
| Hispanic English Learner   |           |
| Hispanic Non-English Learner                                     | N<10      |
| Hispanic English Learner without Disabilities                    |           |
| Hispanic Non-English Learner without Disabilities                | N<10      |
| Hispanic Female  | N<10      |
| Hispanic Female without Disabilities                             | N<10      |
| Hispanic Female English Learner                                  |           |
| Hispanic Female Non-English Learner                              | N<10      |
| Dana 140   |           |



|   | 2020-2021 |
|---|-----------|
| Hispanic Female English Learner without Disabilities      |           |
| Hispanic Female Non-English Learner without Disabilities  | N<10      |
| Hispanic Male   | N<10      |
| Hispanic Male without Disabilities                        | N<10      |
| Hispanic Male Non-English Learner                         | N<10      |
| Hispanic Male Non-English Learner without Disabilities    | N<10      |
| Caucasian   | >95%      |
| Caucasian Students with Disabilities                      | N<10      |
| Caucasian Students without Disabilities                   | >95%      |
| Caucasian English Learner                                 |           |
| Caucasian Non-English Learner                             | >95%      |
| Caucasian English Learner without Disabilities            |           |
| Caucasian Non-English Learner with Disabilities           | N<10      |
| Caucasian Non-English Learner without Disabilities        | >95%      |
| Caucasian Female  | >95%      |
| Caucasian Female with Disabilities                        | N<10      |
| Caucasian Female without Disabilities                     | >95%      |
| Caucasian Female English Learner                          |           |
| Caucasian Female Non-English Learner                      | >95%      |
| Caucasian Female English Learner without Disabilities     |           |
| Caucasian Female Non-English Learner with Disabilities    | N<10      |
| Caucasian Female Non-English Learner without Disabilities | >95%      |
| Caucasian Male  | >95%      |
| Caucasian Male with Disabilities                          | N<10      |
| Caucasian Male without Disabilities                       | >95%      |
| Caucasian Male Non-English Learner                        | >95%      |
| Caucasian Male Non-English Learner with Disabilities      | N<10      |
| Caucasian Male Non-English Learner without Disabilities   | >95%      |



MODULE: Crosstab - Growth

|  |                  |                 | 2020                   | 0-2021                 |                 |                              |
|--|------------------|-----------------|------------------------|------------------------|-----------------|------------------------------|
|  | Mean Math<br>VAS | Mean ELA<br>VAS | Mean<br>Content<br>VAS | Mean<br>Science<br>VAS | Mean ELP<br>VAS | Mean<br>Content<br>w/ELP VAS |
| Grade 3  |                  |                 |                        |                        |                 |                              |
| All  | 77.44            | 84.05           | 80.64                  | N<10                   | N<10            |                              |
| Students with Disabilities                                       | 77.7             | 83.08           | 80.36                  | N<10                   | N<10            |                              |
| Students without Disabilities                                    | 77.33            | 84.5            | 80.77                  | N<10                   | N<10            |                              |
| English Learner  |                  |                 |                        |                        |                 |                              |
| Non-English Learner  | 77.44            | 84.05           | 80.64                  | N<10                   | N<10            |                              |
| English Learner Students without Disabilities                    |                  |                 |                        |                        |                 |                              |
| Non-English Learner Students with Disabilities                   | 77.7             | 83.08           | 80.36                  | N<10                   | N<10            |                              |
| Non-English Learner Students without Disabilities                | 77.33            | 84.5            | 80.77                  | N<10                   | N<10            |                              |
| Female   | 76.62            | 87.46           | 81.49                  | N<10                   | N<10            |                              |
| Female Students with Disabilities                                | N<10             | N<10            | N<10                   | N<10                   | N<10            |                              |
| Female Students without Disabilities                             | 79.1             | 89.24           | 83.44                  | N<10                   | N<10            |                              |
| Female English Learner   |                  |                 |                        |                        |                 |                              |
| Female Non-English Learner                                       | 76.62            | 87.46           | 81.49                  | N<10                   | N<10            |                              |
| Female English Learner without Disabilities                      |                  |                 |                        |                        |                 |                              |
| Female Non-English Learner with Disabilities                     | N<10             | N<10            | N<10                   | N<10                   | N<10            |                              |
| Female Non-English Learner without Disabilities                  | 79.1             | 89.24           | 83.44                  | N<10                   | N<10            |                              |
| Male   | 77.97            | 82.1            | 80.13                  | N<10                   | N<10            |                              |
| Male Students with Disabilities                                  | 81.49            | 83.99           | 82.54                  | N<10                   | N<10            |                              |
| Male Students without Disabilities                               | 75.77            | 80.87           | 78.56                  | N<10                   | N<10            |                              |
| Male English Learner   |                  |                 |                        |                        |                 |                              |
| Male Non-English Learner   | 77.97            | 82.1            | 80.13                  | N<10                   | N<10            |                              |
| Male English Learner without Disabilities                        |                  |                 |                        |                        |                 |                              |
| Male Non-English Learner with Disabilities                       | 81.49            | 83.99           | 82.54                  | N<10                   | N<10            |                              |
| Male Non-English Learner without Disabilities                    | 75.77            | 80.87           | 78.56                  | N<10                   | N<10            |                              |
| African-American   |                  |                 |                        |                        |                 |                              |
| African-American Students without Disabilities                   |                  |                 |                        |                        |                 |                              |
| African-American Non-English Learner                             |                  |                 |                        |                        |                 |                              |
| African-American Non-English Learner without Disabilities        |                  |                 |                        |                        |                 |                              |
| African-American Female  |                  |                 |                        |                        |                 |                              |
| African-American Female without Disabilities                     |                  |                 |                        |                        |                 |                              |
| African-American Female Non-English Learner                      |                  |                 |                        |                        |                 |                              |
| African-American Female Non-English Learner without Disabilities |                  |                 |                        |                        |                 |                              |
| Hispanic   | N<10             | N<10            | N<10                   | N<10                   | N<10            |                              |
| Hispanic Students with Disabilities                              |                  |                 |                        |                        |                 |                              |
| Hispanic Students without Disabilities                           | N<10             | N<10            | N<10                   | N<10                   | N<10            |                              |
| Hispanic English Learner   |                  |                 |                        |                        |                 |                              |
| Hispanic Non-English Learner                                     | N<10             | N<10            | N<10                   | N<10                   | N<10            |                              |

|   | ,                |                 |                        |                        |                 |                              |
|---|------------------|-----------------|------------------------|------------------------|-----------------|------------------------------|
|   |                  |                 | 202                    | 0-2021                 |                 |                              |
| Hispanic English Learner without Disabilities             |                  |                 |                        |                        |                 |                              |
| Hispanic Non-English Learner with Disabilities            |                  |                 |                        |                        |                 |                              |
| Hispanic Non-English Learner without Disabilities         | N<10             | N<10            | N<10                   | N<10                   | N<10            |                              |
| Hispanic Female   |                  |                 |                        |                        |                 |                              |
| Hispanic Female without Disabilities                      |                  |                 |                        |                        |                 |                              |
| Hispanic Female English Learner                           |                  |                 |                        |                        |                 |                              |
| Hispanic Female Non-English Learner                       |                  |                 |                        |                        |                 |                              |
| Hispanic Female English Learner without Disabilities      |                  |                 |                        |                        |                 |                              |
| Hispanic Female Non-English Learner without Disabilities  |                  |                 |                        |                        |                 |                              |
| Hispanic Male   | N<10             | N<10            | N<10                   | N<10                   | N<10            |                              |
| Hispanic Male with Disabilities                           |                  |                 |                        |                        |                 |                              |
| Hispanic Male without Disabilities                        | N<10             | N<10            | N<10                   | N<10                   | N<10            |                              |
| Hispanic Male Non-English Learner                         | N<10             | N<10            | N<10                   | N<10                   | N<10            |                              |
| Hispanic Male Non-English Learner with Disabilities       |                  |                 |                        |                        |                 |                              |
| Hispanic Male Non-English Learner without Disabilities    | N<10             | N<10            | N<10                   | N<10                   | N<10            |                              |
| Caucasian   | 78.69            | 84.96           | 81.87                  | N<10                   | N<10            |                              |
| Caucasian Students with Disabilities                      | 77.7             | 83.08           | 80.36                  | N<10                   | N<10            |                              |
| Caucasian Students without Disabilities                   | 79.17            | 85.9            | 82.62                  | N<10                   | N<10            |                              |
| Caucasian Non-English Learner                             | 78.69            | 84.96           | 81.87                  | N<10                   | N<10            |                              |
| Caucasian Non-English Learner with Disabilities           | 77.7             | 83.08           | 80.36                  | N<10                   | N<10            |                              |
| Caucasian Non-English Learner without Disabilities        | 79.17            | 85.9            | 82.62                  | N<10                   | N<10            |                              |
| Caucasian Female  | 77.11            | 87.46           | 82.29                  | N<10                   | N<10            |                              |
| Caucasian Female with Disabilities                        | N<10             | N<10            | N<10                   | N<10                   | N<10            |                              |
| Caucasian Female without Disabilities                     | 79.9             | 89.24           | 84.57                  | N<10                   | N<10            |                              |
| Caucasian Female Non-English Learner                      | 77.11            | 87.46           | 82.29                  | N<10                   | N<10            |                              |
| Caucasian Female Non-English Learner with Disabilities    | N<10             | N<10            | N<10                   | N<10                   | N<10            |                              |
| Caucasian Female Non-English Learner without Disabilities | 79.9             | 89.24           | 84.57                  | N<10                   | N<10            |                              |
| Caucasian Male  | 79.75            | 83.43           | 81.62                  | N<10                   | N<10            |                              |
| Caucasian Male with Disabilities                          | 81.49            | 83.99           | 82.54                  | N<10                   | N<10            |                              |
| Caucasian Male without Disabilities                       | 78.51            | 83.01           | 80.94                  | N<10                   | N<10            |                              |
| Caucasian Male Non-English Learner                        | 79.75            | 83.43           | 81.62                  | N<10                   | N<10            |                              |
| Caucasian Male Non-English Learner with Disabilities      | 81.49            | 83.99           | 82.54                  | N<10                   | N<10            |                              |
| Caucasian Male Non-English Learner without Disabilities   | 78.51            | 83.01           | 80.94                  | N<10                   | N<10            |                              |
|   | Mean Math<br>VAS | Mean ELA<br>VAS | Mean<br>Content<br>VAS | Mean<br>Science<br>VAS | Mean ELP<br>VAS | Mean<br>Content<br>w/ELP VAS |
| Grade 4   |                  |                 |                        |                        |                 |                              |
| All   | 88.32            | 80.8            | 84.81                  | N<10                   | N<10            |                              |
| Students with Disabilities                                | 82.96            | 79.14           | 80.33                  | N<10                   | N<10            |                              |
| Students without Disabilities                             | 89.63            | 81.18           | 85.91                  | N<10                   | N<10            |                              |
| English Learner   |                  |                 |                        |                        |                 |                              |
| Non-English Learner                                       | 88.32            | 80.8            | 84.81                  | N<10                   | N<10            |                              |
| English Learner Students without Disabilities             |                  |                 |                        |                        |                 |                              |
| Non-English Learner Students with Disabilities            | 82.96            | 79.14           | 80.33                  | N<10                   | N<10            |                              |

| Non-English Learner Students without Disabilities   89.63   81.18   85.91   N<10   N<10  |
|--|
| Female         88.6         81.35         84.92         N<10         N<10            Female Students with Disabilities         N<10  |
| Female Students with Disabilities         N<10         N<10         N<10         N<10         N<10         N<10            Female Students without Disabilities         89.12         81.61         85.64         N<10 |
| Female Students without Disabilities       89.12       81.61       85.64       N<10       N<10          Female English Learner <t< td=""></t<>   |
| Female English Learner   |
| Female Non-English Learner         88.6         81.35         84.92         N<10         N<10            Female English Learner without Disabilities   |
| Female English Learner without Disabilities  |
| Female Non-English Learner with DisabilitiesN<10N<10N<10N<10N<10Female Non-English Learner without Disabilities89.1281.6185.64N<10   |
| Female Non-English Learner without Disabilities 89.12 81.61 85.64 N<10 N<10  |
|  |
| Male 87.99 80.17 84.69 N<10 N<10   |
| 2.022 2.002 10.00  |
| Male Students with Disabilities N<10 N<10 N<10 N<10  |
| Male Students without Disabilities 90.28 80.64 86.24 N<10 N<10   |
| Male English Learner   |
| Male Non-English Learner 87.99 80.17 84.69 N<10 N<10   |
| Male English Learner without Disabilities  |
| Male Non-English Learner with Disabilities N<10 N<10 N<10 N<10   |
| Male Non-English Learner without Disabilities 90.28 80.64 86.24 N<10 N<10  |
| African-American   |
| African-American Students without Disabilities   |
| African-American Non-English Learner   |
| African-American Non-English Learner without Disabilities  |
| African-American Female  |
| African-American Female without Disabilities   |
| African-American Female Non-English Learner  |
| African-American Female Non-English Learner without Disabilities   |
| Hispanic N<10 N<10 N<10 N<10 N<10  |
| Hispanic Students with Disabilities  |
| Hispanic Students without Disabilities N<10 N<10 N<10 N<10 ···   |
| Hispanic English Learner   |
| Hispanic Non-English Learner N<10 N<10 N<10 N<10 N<10  |
| Hispanic English Learner without Disabilities  |
| Hispanic Non-English Learner with Disabilities   |
| Hispanic Non-English Learner without Disabilities N<10 N<10 N<10 N<10  |
| Hispanic Female N<10 N<10 N<10 N<10 N<10   |
| Hispanic Female without Disabilities N<10 N<10 N<10 N<10 N<10  |
| Hispanic Female English Learner  |
|  |
| Hispanic Female Non-English Learner N<10 N<10 N<10 N<10 N<10   |
| Hispanic Female Non-English Learner         N<10         N<10         N<10         N<10         N<10   |
| ·  |
| Hispanic Female English Learner without Disabilities   |

|  |  |   | 202  | 0-2021  |   |                 |
|--|--|---|--|---|---|-----------------|
|  |  |   | 202  | U-2U21  |   |                 |
| Hispanic Male Non-English Learner without Disabilities   | N<10   | N<10  | N<10   | N<10  | N<10  |                 |
| Caucasian  | 88.18  | 80.75   | 84.74  | N<10  | N<10  |                 |
| Caucasian Students with Disabilities   | 85.02  | N<10  | 81.27  | N<10  | N<10  |                 |
| Caucasian Students without Disabilities  | 88.91  | 81.11   | 85.54  | N<10  | N<10  |                 |
| Caucasian Non-English Learner  | 88.18  | 80.75   | 84.74  | N<10  | N<10  |                 |
| Caucasian Non-English Learner with Disabilities  | 85.02  | N<10  | 81.27  | N<10  | N<10  |                 |
| Caucasian Non-English Learner without Disabilities   | 88.91  | 81.11   | 85.54  | N<10  | N<10  |                 |
| Caucasian Female   | 87.85  | 81.31   | 84.52  | N<10  | N<10  |                 |
| Caucasian Female with Disabilities   | N<10   | N<10  | N<10   | N<10  | N<10  |                 |
| Caucasian Female without Disabilities  | 88.23  | 81.56   | 85.19  | N<10  | N<10  |                 |
| Caucasian Female Non-English Learner   | 87.85  | 81.31   | 84.52  | N<10  | N<10  |                 |
| Caucasian Female Non-English Learner with Disabilities   | N<10   | N<10  | N<10   | N<10  | N<10  |                 |
| Caucasian Female Non-English Learner without Disabilities  | 88.23  | 81.56   | 85.19  | N<10  | N<10  |                 |
| Caucasian Male   | 88.57  | 80.1  | 85   | N<10  | N<10  |                 |
| Caucasian Male with Disabilities   | N<10   | N<10  | N<10   | N<10  | N<10  |                 |
| Caucasian Male without Disabilities  | 89.78  | 80.54   | 85.99  | N<10  | N<10  |                 |
| Caucasian Male Non-English Learner   | 88.57  | 80.1  | 85   | N<10  | N<10  |                 |
| Caucasian Male Non-English Learner with Disabilities   | N<10   | N<10  | N<10   | N<10  | N<10  |                 |
| Caucasian Male Non-English Learner without Disabilities  | 89.78  | 80.54   | 85.99  | N<10  | N<10  |                 |
|  | Mean Math<br>VAS   | Mean ELA<br>VAS   | Mean<br>Content  | Mean<br>Science   | Mean ELP<br>VAS   | Mean<br>Content |
|  |  |   | VAS  | VAS   |   | w/ELP VAS       |
| Grade 5  |  |   | VAS  | VAS   |   | w/ELP VAS       |
| Grade 5  | 95.39  | 88.89   | VAS<br>92.14   | VAS<br>87.8   | N<10  | w/ELP VAS       |
|  | 95.39<br>91.15   | 88.89<br>79.9   |  |   | N<10<br>N<10  |                 |
| All  |  |   | 92.14  | 87.8  |   |                 |
| All<br>Students with Disabilities  | 91.15  | 79.9  | 92.14<br>85.52   | 87.8<br>77.3  | N<10  |                 |
| All Students with Disabilities Students without Disabilities   | 91.15<br>96.35   | 79.9<br>90.92   | 92.14<br>85.52<br>93.63  | 87.8<br>77.3<br>89.98   | N<10<br>N<10  |                 |
| All Students with Disabilities Students without Disabilities English Learner   | 91.15<br>96.35   | 79.9<br>90.92<br>   | 92.14<br>85.52<br>93.63  | 87.8<br>77.3<br>89.98   | N<10<br>N<10  |                 |
| All Students with Disabilities Students without Disabilities English Learner Non-English Learner   | 91.15<br>96.35<br><br>95.39  | 79.9<br>90.92<br><br>88.89  | 92.14<br>85.52<br>93.63<br><br>92.14   | 87.8<br>77.3<br>89.98<br>   | N<10<br>N<10<br><br>N<10  |                 |
| All Students with Disabilities Students without Disabilities English Learner Non-English Learner English Learner Students without Disabilities   | 91.15<br>96.35<br><br>95.39  | 79.9<br>90.92<br><br>88.89  | 92.14<br>85.52<br>93.63<br><br>92.14   | 87.8<br>77.3<br>89.98<br><br>87.8   | N<10<br>N<10<br><br>N<10  |                 |
| All Students with Disabilities Students without Disabilities English Learner Non-English Learner English Learner Students without Disabilities Non-English Learner Students with Disabilities  | 91.15<br>96.35<br><br>95.39<br><br>91.15   | 79.9<br>90.92<br><br>88.89<br><br>79.9                                    | 92.14<br>85.52<br>93.63<br><br>92.14<br><br>85.52  | 87.8<br>77.3<br>89.98<br><br>87.8<br><br>77.3   | N<10<br>N<10<br><br>N<10<br><br>N<10                                  |                 |
| All Students with Disabilities Students without Disabilities English Learner Non-English Learner English Learner Students without Disabilities Non-English Learner Students with Disabilities Non-English Learner Students with Disabilities   | 91.15<br>96.35<br><br>95.39<br><br>91.15<br>96.35  | 79.9<br>90.92<br><br>88.89<br><br>79.9                                    | 92.14<br>85.52<br>93.63<br><br>92.14<br><br>85.52<br>93.63   | 87.8<br>77.3<br>89.98<br><br>87.8<br><br>77.3   | N<10<br>N<10<br><br>N<10<br><br>N<10<br>N<10                          |                 |
| All Students with Disabilities Students without Disabilities English Learner Non-English Learner English Learner Students without Disabilities Non-English Learner Students with Disabilities Non-English Learner Students with Disabilities Female  | 91.15<br>96.35<br><br>95.39<br><br>91.15<br>96.35<br>96.44   | 79.9<br>90.92<br><br>88.89<br><br>79.9<br>90.92<br>89.97                  | 92.14<br>85.52<br>93.63<br><br>92.14<br><br>85.52<br>93.63<br>93.21  | 87.8<br>77.3<br>89.98<br><br>87.8<br><br>77.3<br>89.98<br>86.28                                       | N<10<br>N<10<br><br>N<10<br><br>N<10<br>N<10<br>N<10                  |                 |
| All Students with Disabilities Students without Disabilities English Learner Non-English Learner English Learner Students without Disabilities Non-English Learner Students with Disabilities Non-English Learner Students without Disabilities Female Female Students with Disabilities   | 91.15<br>96.35<br><br>95.39<br><br>91.15<br>96.35<br>96.44<br>N<10   | 79.9<br>90.92<br><br>88.89<br><br>79.9<br>90.92<br>89.97<br>N<10          | 92.14<br>85.52<br>93.63<br><br>92.14<br><br>85.52<br>93.63<br>93.21<br>N<10  | 87.8<br>77.3<br>89.98<br><br>87.8<br><br>77.3<br>89.98<br>86.28<br>N<10                               | N<10 N<10 N<10 N<10 N<10 N<10 N<10 N<10                               |                 |
| All Students with Disabilities Students without Disabilities English Learner Non-English Learner English Learner Students without Disabilities Non-English Learner Students with Disabilities Non-English Learner Students with Disabilities Female Female Students with Disabilities Female Students with Disabilities  | 91.15<br>96.35<br><br>95.39<br><br>91.15<br>96.35<br>96.44<br>N<10<br>96.5   | 79.9<br>90.92<br><br>88.89<br><br>79.9<br>90.92<br>89.97<br>N<10          | 92.14<br>85.52<br>93.63<br><br>92.14<br><br>85.52<br>93.63<br>93.21<br>N<10<br>93.65                               | 87.8<br>77.3<br>89.98<br><br>87.8<br><br>77.3<br>89.98<br>86.28<br>N<10<br>86.95                      | N<10 N<10 N<10 N<10 N<10 N<10 N<10 N<10 N<10                          |                 |
| All Students with Disabilities Students without Disabilities English Learner Non-English Learner Students without Disabilities Non-English Learner Students without Disabilities Non-English Learner Students with Disabilities Non-English Learner Students without Disabilities Female Female Students with Disabilities Female Students without Disabilities Female English Learner   | 91.15<br>96.35<br><br>95.39<br><br>91.15<br>96.35<br>96.44<br>N<10<br>96.5   | 79.9<br>90.92<br><br>88.89<br><br>79.9<br>90.92<br>89.97<br>N<10<br>90.81 | 92.14<br>85.52<br>93.63<br><br>92.14<br><br>85.52<br>93.63<br>93.21<br>N<10<br>93.65                               | 87.8<br>77.3<br>89.98<br><br>87.8<br><br>77.3<br>89.98<br>86.28<br>N<10<br>86.95                      | N<10                |                 |
| All Students with Disabilities Students without Disabilities English Learner Non-English Learner Students without Disabilities Non-English Learner Students with Disabilities Non-English Learner Students with Disabilities Non-English Learner Students without Disabilities Female Female Students with Disabilities Female Students without Disabilities Female English Learner Female Non-English Learner   | 91.15<br>96.35<br><br>95.39<br><br>91.15<br>96.35<br>96.44<br>N<10<br>96.5<br><br>96.44                              | 79.9 90.92 88.89 79.9 90.92 89.97 N<10 90.81 89.97                        | 92.14<br>85.52<br>93.63<br><br>92.14<br><br>85.52<br>93.63<br>93.21<br>N<10<br>93.65<br><br>93.21                  | 87.8<br>77.3<br>89.98<br><br>87.8<br><br>77.3<br>89.98<br>86.28<br>N<10<br>86.95<br><br>86.28         | N<10                     |                 |
| All Students with Disabilities Students without Disabilities English Learner Non-English Learner Students without Disabilities Non-English Learner Students with Disabilities Non-English Learner Students with Disabilities Non-English Learner Students without Disabilities Female Female Students with Disabilities Female Students without Disabilities Female English Learner Female Non-English Learner Female English Learner without Disabilities   | 91.15<br>96.35<br><br>95.39<br><br>91.15<br>96.35<br>96.44<br>N<10<br>96.5<br><br>96.44                              | 79.9 90.92 88.89 79.9 90.92 89.97 N<10 90.81 89.97                        | 92.14<br>85.52<br>93.63<br><br>92.14<br><br>85.52<br>93.63<br>93.21<br>N<10<br>93.65<br><br>93.21                  | 87.8<br>77.3<br>89.98<br><br>87.8<br><br>77.3<br>89.98<br>86.28<br>N<10<br>86.95<br><br>86.28         | N<10                |                 |
| All Students with Disabilities Students without Disabilities English Learner Non-English Learner Students without Disabilities Non-English Learner Students with Disabilities Non-English Learner Students with Disabilities Non-English Learner Students without Disabilities Female Female Students with Disabilities Female Students with Disabilities Female English Learner Female English Learner Female Non-English Learner without Disabilities Female Non-English Learner with Disabilities   | 91.15<br>96.35<br><br>95.39<br><br>91.15<br>96.35<br>96.44<br>N<10<br>96.5<br><br>96.44<br><br>N<10                  | 79.9 90.92 88.89 79.9 90.92 89.97 N<10 90.81 89.97 N<10                   | 92.14<br>85.52<br>93.63<br><br>92.14<br><br>85.52<br>93.63<br>93.21<br>N<10<br>93.65<br><br>93.21<br>              | 87.8<br>77.3<br>89.98<br><br>87.8<br><br>77.3<br>89.98<br>86.28<br>N<10<br>86.95<br><br>86.28         | N<10 |                 |
| All Students with Disabilities Students without Disabilities English Learner Non-English Learner English Learner Students without Disabilities Non-English Learner Students with Disabilities Non-English Learner Students with Disabilities Non-English Learner Students without Disabilities Female Female Students with Disabilities Female Students without Disabilities Female English Learner Female Ron-English Learner without Disabilities Female Non-English Learner with Disabilities Female Non-English Learner without Disabilities Female Non-English Learner without Disabilities   | 91.15<br>96.35<br><br>95.39<br><br>91.15<br>96.35<br>96.44<br>N<10<br>96.5<br><br>N<10<br>96.5                       | 79.9 90.92 88.89 79.9 90.92 89.97 N<10 90.81 N<10 90.81                   | 92.14<br>85.52<br>93.63<br><br>92.14<br><br>85.52<br>93.63<br>93.21<br>N<10<br>93.65<br><br>N<10<br>93.65          | 87.8<br>77.3<br>89.98<br><br>87.8<br><br>77.3<br>89.98<br>86.28<br>N<10<br>86.95<br><br>N<10<br>86.95 | N<10                |                 |
| All Students with Disabilities Students without Disabilities English Learner Non-English Learner English Learner Students without Disabilities Non-English Learner Students with Disabilities Non-English Learner Students without Disabilities Female Female Students with Disabilities Female Students without Disabilities Female English Learner Female English Learner Female Non-English Learner without Disabilities Female Non-English Learner with Disabilities Female Non-English Learner without Disabilities Female Non-English Learner without Disabilities Female Non-English Learner without Disabilities Male                | 91.15<br>96.35<br><br>95.39<br><br>91.15<br>96.35<br>96.44<br>N<10<br>96.5<br><br>96.44<br><br>N<10<br>96.5<br>96.44 | 79.9 90.92 88.89 79.9 90.92 89.97 N<10 90.81 N<10 90.81 87.62             | 92.14<br>85.52<br>93.63<br><br>92.14<br><br>85.52<br>93.63<br>93.21<br>N<10<br>93.65<br><br>N<10<br>93.65<br>93.21 | 87.8 77.3 89.98 87.8 77.3 89.98 86.28 N<10 86.95 N<10 86.95 89.64                                     | N<10                |                 |
| All Students with Disabilities Students without Disabilities English Learner Non-English Learner Students without Disabilities Non-English Learner Students with Disabilities Non-English Learner Students with Disabilities Non-English Learner Students without Disabilities Female Female Students with Disabilities Female Students without Disabilities Female English Learner Female English Learner Female Ron-English Learner without Disabilities Female Non-English Learner with Disabilities Female Non-English Learner without Disabilities Female Non-English Learner without Disabilities Male Male Students with Disabilities | 91.15<br>96.35<br><br>95.39<br><br>91.15<br>96.35<br>96.44<br>N<10<br>96.5<br><br>N<10<br>96.5<br>96.44<br><br>N<10  | 79.9 90.92 88.89 79.9 90.92 89.97 N<10 90.81 N<10 90.81 87.62 N<10        | 92.14 85.52 93.63 92.14 85.52 93.63 93.21 N<10 93.65 N<10 93.65 90.89 N<10   | 87.8 77.3 89.98 87.8 77.3 89.98 86.28 N<10 86.95 N<10 86.95 86.28 N<10                                | N<10                |                 |

|  |       |       | 202   | 0-2021 |      |  |
|--|-------|-------|-------|--------|------|--|
| Male English Learner without Disabilities                        |       |       |       |        |      |  |
| Male Non-English Learner with Disabilities                       | N<10  | N<10  | N<10  | N<10   | N<10 |  |
| Male Non-English Learner without Disabilities                    | 96.13 | 91.09 | 93.61 | 94.25  | N<10 |  |
| African-American   |       |       |       |        |      |  |
| African-American Students without Disabilities                   |       |       |       |        |      |  |
| African-American Non-English Learner                             |       |       |       |        |      |  |
| African-American Non-English Learner without Disabilities        |       |       |       |        |      |  |
| African-American Female  |       |       |       |        |      |  |
| African-American Female without Disabilities                     |       |       |       |        |      |  |
| African-American Female Non-English Learner                      |       |       |       |        |      |  |
| African-American Female Non-English Learner without Disabilities |       |       |       |        |      |  |
| Hispanic   | N<10  | N<10  | N<10  | N<10   | N<10 |  |
| Hispanic Students with Disabilities                              |       |       |       |        |      |  |
| Hispanic Students without Disabilities                           | N<10  | N<10  | N<10  | N<10   | N<10 |  |
| Hispanic English Learner   |       |       |       |        |      |  |
| Hispanic Non-English Learner                                     | N<10  | N<10  | N<10  | N<10   | N<10 |  |
| Hispanic English Learner without Disabilities                    |       |       |       |        |      |  |
| Hispanic Non-English Learner with Disabilities                   |       |       |       |        |      |  |
| Hispanic Non-English Learner without Disabilities                | N<10  | N<10  | N<10  | N<10   | N<10 |  |
| Hispanic Female  |       |       |       |        |      |  |
| Hispanic Female without Disabilities                             |       |       |       |        |      |  |
| Hispanic Female English Learner                                  |       |       |       |        |      |  |
| Hispanic Female Non-English Learner                              |       |       |       |        |      |  |
| Hispanic Female English Learner without Disabilities             |       |       |       |        |      |  |
| Hispanic Female Non-English Learner without Disabilities         |       |       |       |        |      |  |
| Hispanic Male  | N<10  | N<10  | N<10  | N<10   | N<10 |  |
| Hispanic Male with Disabilities                                  |       |       |       |        |      |  |
| Hispanic Male without Disabilities                               | N<10  | N<10  | N<10  | N<10   | N<10 |  |
| Hispanic Male Non-English Learner                                | N<10  | N<10  | N<10  | N<10   | N<10 |  |
| Hispanic Male Non-English Learner with Disabilities              |       |       |       |        |      |  |
| Hispanic Male Non-English Learner without Disabilities           | N<10  | N<10  | N<10  | N<10   | N<10 |  |
| Caucasian  | 95.26 | 88.48 | 91.87 | 87.75  | N<10 |  |
| Caucasian Students with Disabilities                             | 90.5  | 79.47 | 84.98 | 76.86  | N<10 |  |
| Caucasian Students without Disabilities                          | 96.33 | 90.51 | 93.42 | 89.98  | N<10 |  |
| Caucasian Non-English Learner                                    | 95.26 | 88.48 | 91.87 | 87.75  | N<10 |  |
| Caucasian Non-English Learner with Disabilities                  | 90.5  | 79.47 | 84.98 | 76.86  | N<10 |  |
| Caucasian Non-English Learner without Disabilities               | 96.33 | 90.51 | 93.42 | 89.98  | N<10 |  |
| Caucasian Female   | 95.8  | 89.2  | 92.5  | 86.14  | N<10 |  |
| Caucasian Female with Disabilities                               | N<10  | N<10  | N<10  | N<10   | N<10 |  |
| Caucasian Female without Disabilities                            | 95.77 | 89.99 | 92.88 | 86.84  | N<10 |  |
| Caucasian Female Non-English Learner                             | 95.8  | 89.2  | 92.5  | 86.14  | N<10 |  |
| Caucasian Female Non-English Learner with Disabilities           | N<10  | N<10  | N<10  | N<10   | N<10 |  |
| Caucasian Female Non-English Learner without Disabilities        | 95.77 | 89.99 | 92.88 | 86.84  | N<10 |  |
| Caucasian Male   | 94.6  | 87.61 | 91.1  | 89.8   | N<10 |  |

|  |                  |                 | 202                    | 0-2021                 |                 |                              |
|--|------------------|-----------------|------------------------|------------------------|-----------------|------------------------------|
| Caucasian Male with Disabilities                                 | N<10             | N<10            | N<10                   | N<10                   | N<10            |                              |
| Caucasian Male without Disabilities                              | 97.14            | 91.26           | 94.2                   | 94.52                  | N<10            |                              |
| Caucasian Male Non-English Learner                               | 94.6             | 87.61           | 91.1                   | 89.8                   | N<10            |                              |
| Caucasian Male Non-English Learner with Disabilities             | N<10             | N<10            | N<10                   | N<10                   | N<10            |                              |
| Caucasian Male Non-English Learner without Disabilities          | 97.14            | 91.26           | 94.2                   | 94.52                  | N<10            |                              |
|  | Mean Math<br>VAS | Mean ELA<br>VAS | Mean<br>Content<br>VAS | Mean<br>Science<br>VAS | Mean ELP<br>VAS | Mean<br>Content<br>w/ELP VAS |
| Grade 6  |                  |                 |                        |                        |                 |                              |
| All  | 90.46            | 85.56           | 88.01                  | 86.48                  | N<10            |                              |
| Students with Disabilities                                       | N<10             | N<10            | N<10                   | N<10                   | N<10            |                              |
| Students without Disabilities                                    | 90.65            | 86.47           | 88.56                  | 88                     | N<10            |                              |
| English Learner  |                  |                 |                        |                        |                 |                              |
| Non-English Learner  | 90.46            | 85.56           | 88.01                  | 86.48                  | N<10            |                              |
| English Learner Students without Disabilities                    |                  |                 |                        |                        |                 |                              |
| Non-English Learner Students with Disabilities                   | N<10             | N<10            | N<10                   | N<10                   | N<10            |                              |
| Non-English Learner Students without Disabilities                | 90.65            | 86.47           | 88.56                  | 88                     | N<10            |                              |
| Female   | 91.01            | 86.53           | 88.77                  | 84.72                  | N<10            |                              |
| Female Students with Disabilities                                | N<10             | N<10            | N<10                   | N<10                   | N<10            |                              |
| Female Students without Disabilities                             | 90.75            | 87.2            | 88.97                  | 86.15                  | N<10            |                              |
| Female English Learner   |                  |                 |                        |                        |                 |                              |
| Female Non-English Learner                                       | 91.01            | 86.53           | 88.77                  | 84.72                  | N<10            |                              |
| Female English Learner without Disabilities                      |                  |                 |                        |                        |                 |                              |
| Female Non-English Learner with Disabilities                     | N<10             | N<10            | N<10                   | N<10                   | N<10            |                              |
| Female Non-English Learner without Disabilities                  | 90.75            | 87.2            | 88.97                  | 86.15                  | N<10            |                              |
| Male   | 89.95            | 84.66           | 87.3                   | 88.07                  | N<10            |                              |
| Male Students with Disabilities                                  | N<10             | N<10            | N<10                   | N<10                   | N<10            |                              |
| Male Students without Disabilities                               | 90.55            | 85.77           | 88.16                  | 89.71                  | N<10            |                              |
| Male English Learner   |                  |                 |                        |                        |                 |                              |
| Male Non-English Learner   | 89.95            | 84.66           | 87.3                   | 88.07                  | N<10            |                              |
| Male English Learner without Disabilities                        |                  |                 |                        |                        |                 |                              |
| Male Non-English Learner with Disabilities                       | N<10             | N<10            | N<10                   | N<10                   | N<10            |                              |
| Male Non-English Learner without Disabilities                    | 90.55            | 85.77           | 88.16                  | 89.71                  | N<10            |                              |
| African-American   |                  |                 |                        |                        |                 |                              |
| African-American Students without Disabilities                   |                  |                 |                        |                        |                 |                              |
| African-American Non-English Learner                             |                  |                 |                        |                        |                 |                              |
| African-American Non-English Learner without Disabilities        |                  |                 |                        |                        |                 |                              |
| African-American Female  |                  |                 |                        |                        |                 |                              |
| African-American Female without Disabilities                     |                  |                 |                        |                        |                 |                              |
| African-American Female Non-English Learner                      |                  |                 |                        |                        |                 |                              |
| African-American Female Non-English Learner without Disabilities |                  |                 |                        |                        |                 |                              |
|  |                  |                 |                        |                        |                 |                              |
| Hispanic   |                  |                 |                        |                        |                 |                              |
| Hispanic Hispanic Students with Disabilities                     |                  |                 |                        |                        |                 |                              |

|   |                  |                 | 2020                   | 0-2021                 |                 |                              |
|---|------------------|-----------------|------------------------|------------------------|-----------------|------------------------------|
| Hispanic English Learner  |                  |                 |                        |                        |                 |                              |
|   |                  |                 |                        |                        |                 |                              |
| Hispanic Non-English Learner  Hispanic English Learner without Disabilities                       |                  |                 |                        |                        |                 |                              |
| Hispanic Non-English Learner with Disabilities  |                  |                 |                        |                        |                 |                              |
| Hispanic Non-English Learner with Disabilities  Hispanic Non-English Learner without Disabilities |                  |                 |                        |                        |                 |                              |
| - · · · · · · · · · · · · · · · · · · ·   |                  |                 |                        |                        |                 |                              |
| Hispanic Female   |                  |                 |                        |                        |                 |                              |
| Hispanic Female Without Disabilities  |                  |                 |                        |                        |                 |                              |
| Hispanic Female English Learner   |                  |                 |                        |                        |                 |                              |
| Hispanic Female Non-English Learner   |                  |                 |                        |                        |                 |                              |
| Hispanic Female English Learner without Disabilities  |                  |                 |                        |                        |                 |                              |
| Hispanic Female Non-English Learner without Disabilities  |                  |                 |                        |                        |                 |                              |
| Hispanic Male   |                  |                 |                        |                        |                 |                              |
| Hispanic Male with Disabilities   |                  |                 |                        |                        |                 |                              |
| Hispanic Male without Disabilities  |                  |                 |                        |                        |                 |                              |
| Hispanic Male Non-English Learner   |                  |                 |                        |                        |                 |                              |
| Hispanic Male Non-English Learner with Disabilities   |                  |                 |                        |                        |                 |                              |
| Hispanic Male Non-English Learner without Disabilities  |                  |                 |                        |                        |                 |                              |
| Caucasian   | 90.46            | 85.56           | 88.01                  | 86.48                  | N<10            |                              |
| Caucasian Students with Disabilities  | N<10             | N<10            | N<10                   | N<10                   | N<10            |                              |
| Caucasian Students without Disabilities   | 90.65            | 86.47           | 88.56                  | 88                     | N<10            |                              |
| Caucasian Non-English Learner   | 90.46            | 85.56           | 88.01                  | 86.48                  | N<10            |                              |
| Caucasian Non-English Learner with Disabilities   | N<10             | N<10            | N<10                   | N<10                   | N<10            |                              |
| Caucasian Non-English Learner without Disabilities  | 90.65            | 86.47           | 88.56                  | 88                     | N<10            |                              |
| Caucasian Female  | 91.01            | 86.53           | 88.77                  | 84.72                  | N<10            |                              |
| Caucasian Female with Disabilities  | N<10             | N<10            | N<10                   | N<10                   | N<10            |                              |
| Caucasian Female without Disabilities   | 90.75            | 87.2            | 88.97                  | 86.15                  | N<10            |                              |
| Caucasian Female Non-English Learner  | 91.01            | 86.53           | 88.77                  | 84.72                  | N<10            |                              |
| Caucasian Female Non-English Learner with Disabilities  | N<10             | N<10            | N<10                   | N<10                   | N<10            |                              |
| Caucasian Female Non-English Learner without Disabilities   | 90.75            | 87.2            | 88.97                  | 86.15                  | N<10            |                              |
| Caucasian Male  | 89.95            | 84.66           | 87.3                   | 88.07                  | N<10            |                              |
| Caucasian Male with Disabilities  | N<10             | N<10            | N<10                   | N<10                   | N<10            |                              |
| Caucasian Male without Disabilities   | 90.55            | 85.77           | 88.16                  | 89.71                  | N<10            |                              |
| Caucasian Male Non-English Learner  | 89.95            | 84.66           | 87.3                   | 88.07                  | N<10            |                              |
| Caucasian Male Non-English Learner with Disabilities  | N<10             | N<10            | N<10                   | N<10                   | N<10            |                              |
| Caucasian Male Non-English Learner without Disabilities   | 90.55            | 85.77           | 88.16                  | 89.71                  | N<10            |                              |
|   | Mean Math<br>VAS | Mean ELA<br>VAS | Mean<br>Content<br>VAS | Mean<br>Science<br>VAS | Mean ELP<br>VAS | Mean<br>Content<br>w/ELP VAS |
| Grade 7   |                  |                 |                        |                        |                 |                              |
| All   | 78.47            | 76.54           | 77.5                   | 79.37                  | N<10            |                              |
| Students with Disabilities  | N<10             | N<10            | N<10                   | N<10                   | N<10            |                              |
| Students without Disabilities   | 79.13            | 76.69           | 77.91                  | 80.65                  | N<10            |                              |
| English Learner   |                  |                 |                        |                        |                 |                              |
| Non-English Learner   | 78.47            | 76.54           | 77.5                   | 79.37                  | N<10            |                              |

|  |       |       | 20    | 20-2021 |      |  |
|--|-------|-------|-------|---------|------|--|
| English Learner Students without Disabilities                    |       |       |       |         |      |  |
| Non-English Learner Students with Disabilities                   | N<10  | N<10  | N<10  | N<10    | N<10 |  |
| Non-English Learner Students without Disabilities                | 79.13 | 76.69 | 77.91 | 80.65   | N<10 |  |
| Female   | 81.51 | 78.61 | 80.06 | 82.22   | N<10 |  |
| Female Students with Disabilities                                | N<10  | N<10  | N<10  | N<10    | N<10 |  |
| Female Students without Disabilities                             | 81.83 | 78.21 | 80.02 | 82.75   | N<10 |  |
| Female English Learner   |       |       |       |         |      |  |
| Female Non-English Learner                                       | 81.51 | 78.61 | 80.06 | 82.22   | N<10 |  |
| Female English Learner without Disabilities                      |       |       |       |         |      |  |
| Female Non-English Learner with Disabilities                     | N<10  | N<10  | N<10  | N<10    | N<10 |  |
| Female Non-English Learner without Disabilities                  | 81.83 | 78.21 | 80.02 | 82.75   | N<10 |  |
| Male   | 76.35 | 75.1  | 75.73 | 77.39   | N<10 |  |
| Male Students with Disabilities                                  | N<10  | N<10  | N<10  | N<10    | N<10 |  |
| Male Students without Disabilities                               | 77.2  | 75.61 | 76.41 | 79.15   | N<10 |  |
| Male English Learner   |       |       |       |         |      |  |
| Male Non-English Learner   | 76.35 | 75.1  | 75.73 | 77.39   | N<10 |  |
| Male English Learner without Disabilities                        |       |       |       |         |      |  |
| Male Non-English Learner with Disabilities                       | N<10  | N<10  | N<10  | N<10    | N<10 |  |
| Male Non-English Learner without Disabilities                    | 77.2  | 75.61 | 76.41 | 79.15   | N<10 |  |
| African-American   |       |       |       |         |      |  |
| African-American Students without Disabilities                   |       |       |       |         |      |  |
| African-American Non-English Learner                             |       |       |       |         |      |  |
| African-American Non-English Learner without Disabilities        |       |       |       |         |      |  |
| African-American Female  |       |       |       |         |      |  |
| African-American Female without Disabilities                     |       |       |       |         |      |  |
| African-American Female Non-English Learner                      |       |       |       |         |      |  |
| African-American Female Non-English Learner without Disabilities |       |       |       |         |      |  |
| Hispanic   | N<10  | N<10  | N<10  | N<10    | N<10 |  |
| Hispanic Students with Disabilities                              |       |       |       |         |      |  |
| Hispanic Students without Disabilities                           | N<10  | N<10  | N<10  | N<10    | N<10 |  |
| Hispanic English Learner   |       |       |       |         |      |  |
| Hispanic Non-English Learner                                     | N<10  | N<10  | N<10  | N<10    | N<10 |  |
| Hispanic English Learner without Disabilities                    |       |       |       |         |      |  |
| Hispanic Non-English Learner with Disabilities                   |       |       |       |         |      |  |
| Hispanic Non-English Learner without Disabilities                | N<10  | N<10  | N<10  | N<10    | N<10 |  |
| Hispanic Female  | N<10  | N<10  | N<10  | N<10    | N<10 |  |
| Hispanic Female without Disabilities                             | N<10  | N<10  | N<10  | N<10    | N<10 |  |
| Hispanic Female English Learner                                  |       |       |       |         |      |  |
| Hispanic Female Non-English Learner                              | N<10  | N<10  | N<10  | N<10    | N<10 |  |
| Hispanic Female English Learner without Disabilities             |       |       |       |         |      |  |
| Hispanic Female Non-English Learner without Disabilities         | N<10  | N<10  | N<10  | N<10    | N<10 |  |
| Hispanic Male  |       |       |       |         |      |  |
| Hispanic Male with Disabilities                                  |       |       |       |         |      |  |
| Hispanic Male without Disabilities                               |       |       |       |         |      |  |

|   |  |  | 202   | 0-2021  |  |                      |
|---|--|--|---|---|--|----------------------|
| Hispanic Male Non-English Learner   |  |  |   |   |  |                      |
| Hispanic Male Non-English Learner with Disabilities   |  |  |   |   |  |                      |
| Hispanic Male Non-English Learner without Disabilities  |  |  |   |   |  |                      |
| Caucasian   | 78.39  | 76.49  | 77.44   | 79.02   | N<10   |                      |
| Caucasian Students with Disabilities  | N<10   | N<10   | N<10  | N<10  | N<10   |                      |
| Caucasian Students without Disabilities   | 79.08  | 76.65  | 77.87   | 80.34   | N<10   |                      |
| Caucasian Non-English Learner   | 78.39  | 76.49  | 77.44   | 79.02   | N<10   |                      |
| Caucasian Non-English Learner with Disabilities   | N<10   | N<10   | N<10  | N<10  | N<10   |                      |
| Caucasian Non-English Learner without Disabilities  | 79.08  | 76.65  | 77.87   | 80.34   | N<10   |                      |
| Caucasian Female  | 81.74  | 78.78  | 80.26   | 81.7  | N<10   |                      |
| Caucasian Female with Disabilities  | N<10   | N<10   | N<10  | N<10  | N<10   |                      |
| Caucasian Female without Disabilities   | 82.12  | 78.33  | 80.22   | 82.28   | N<10   |                      |
| Caucasian Female Non-English Learner  | 81.74  | 78.78  | 80.26   | 81.7  | N<10   |                      |
| Caucasian Female Non-English Learner with Disabilities  | N<10   | N<10   | N<10  | N<10  | N<10   |                      |
| Caucasian Female Non-English Learner without Disabilities   | 82.12  | 78.33  | 80.22   | 82.28   | N<10   |                      |
| Caucasian Male  | 76.35  | 75.1   | 75.73   | 77.39   | N<10   |                      |
| Caucasian Male with Disabilities  | N<10   | N<10   | N<10  | N<10  | N<10   |                      |
| Caucasian Male without Disabilities   | 77.2   | 75.61  | 76.41   | 79.15   | N<10   |                      |
| Caucasian Male Non-English Learner  | 76.35  | 75.1   | 75.73   | 77.39   | N<10   |                      |
| Caucasian Male Non-English Learner with Disabilities  | N<10   | N<10   | N<10  | N<10  | N<10   |                      |
| Caucasian Male Non-English Learner without Disabilities   | 77.2   | 75.61  | 76.41   | 79.15   | N<10   |                      |
|   | Mean Math  | Mean ELA   | Mean  | Mean  | Mean ELP   | Mean                 |
|   | VAS  | VAS  | Content<br>VAS  | Science<br>VAS  | VAS  | Content<br>w/ELP VAS |
| Grade 8   |  |  | Content   | Science   |  | Content              |
| Grade 8   |  |  | Content   | Science   |  | Content              |
|   | VAS  | VAS  | Content<br>VAS  | Science<br>VAS  | VAS  | Content<br>w/ELP VAS |
| All   | VAS 76.13  | VAS 77.15  | Content<br>VAS  | Science<br>VAS  | VAS<br>N<10  | Content<br>w/ELP VAS |
| All Students with Disabilities  | 76.13<br>N<10  | 77.15<br>N<10  | Content<br>VAS<br>76.64<br>N<10   | Science<br>VAS<br>76.59<br>N<10   | N<10<br>N<10   | Content<br>w/ELP VAS |
| All Students with Disabilities Students without Disabilities  | 76.13<br>N<10<br>75.87   | 77.15<br>N<10<br>76.56   | 76.64<br>N<10<br>76.22  | 76.59<br>N<10<br>75.7   | N<10<br>N<10<br>N<10   | Content<br>w/ELP VAS |
| All Students with Disabilities Students without Disabilities English Learner  | 76.13<br>N<10<br>75.87   | 77.15<br>N<10<br>76.56   | 76.64<br>N<10<br>76.22  | 76.59<br>N<10<br>75.7   | N<10<br>N<10<br>N<10<br>   | Content<br>w/ELP VAS |
| All Students with Disabilities Students without Disabilities English Learner Non-English Learner  | 76.13<br>N<10<br>75.87<br><br>76.13                                      | 77.15<br>N<10<br>76.56   | 76.64<br>N<10<br>76.22  | 76.59<br>N<10<br>75.7<br><br>76.59  | N<10<br>N<10<br>N<10<br><br>N<10   | Content w/ELP VAS    |
| All Students with Disabilities Students without Disabilities English Learner Non-English Learner English Learner Students without Disabilities  | 76.13<br>N<10<br>75.87<br><br>76.13                                      | 77.15<br>N<10<br>76.56<br><br>77.15  | 76.64<br>N<10<br>76.22<br><br>76.64   | 76.59<br>N<10<br>75.7<br><br>76.59  | N<10<br>N<10<br>N<10<br><br>N<10   | Content w/ELP VAS    |
| All Students with Disabilities Students without Disabilities English Learner Non-English Learner English Learner Students without Disabilities Non-English Learner Students with Disabilities   | 76.13<br>N<10<br>75.87<br><br>76.13<br><br>N<10                          | 77.15<br>N<10<br>76.56<br><br>77.15  | 76.64<br>N<10<br>76.22<br><br>76.64<br><br>N<10                             | 76.59<br>N<10<br>75.7<br><br>76.59<br><br>N<10  | N<10<br>N<10<br>N<10<br><br>N<10<br><br>N<10                               | Content w/ELP VAS    |
| All Students with Disabilities Students without Disabilities English Learner Non-English Learner Students without Disabilities Non-English Learner Students with Disabilities Non-English Learner Students without Disabilities Non-English Learner Students without Disabilities   | 76.13 N<10 75.87 76.13 N<10 75.87  | 77.15<br>N<10<br>76.56<br><br>77.15<br><br>N<10<br>76.56                           | 76.64<br>N<10<br>76.22<br><br>76.64<br><br>N<10<br>76.22                    | 76.59<br>N<10<br>75.7<br><br>76.59<br><br>N<10<br>75.7  | N<10<br>N<10<br>N<10<br><br>N<10<br><br>N<10<br>N<10                       | Content w/ELP VAS    |
| All Students with Disabilities Students without Disabilities English Learner Non-English Learner English Learner Students without Disabilities Non-English Learner Students with Disabilities Non-English Learner Students without Disabilities Female  | 76.13 N<10 75.87 76.13 N<10 75.87 73.45                                  | 77.15<br>N<10<br>76.56<br><br>77.15<br><br>N<10<br>76.56                           | 76.64<br>N<10<br>76.22<br><br>76.64<br><br>N<10<br>76.22<br>75.05           | 76.59<br>N<10<br>75.7<br><br>76.59<br><br>N<10<br>75.7<br>72.75   | N<10<br>N<10<br>N<10<br><br>N<10<br><br>N<10<br>N<10<br>N<10<br>N<10       | Content w/ELP VAS    |
| All Students with Disabilities Students without Disabilities English Learner Non-English Learner English Learner Students without Disabilities Non-English Learner Students with Disabilities Non-English Learner Students with Disabilities Female Female Students with Disabilities   | 76.13 N<10 75.87 76.13 N<10 75.87 73.45 N<10                             | 77.15<br>N<10<br>76.56<br><br>77.15<br><br>N<10<br>76.56<br>76.65<br>N<10          | 76.64<br>N<10<br>76.22<br><br>76.64<br><br>N<10<br>76.22<br>75.05<br>N<10   | 76.59 N<10 75.7 76.59 N<10 75.7 72.75 N<10  | N<10                     | Content w/ELP VAS    |
| All Students with Disabilities Students without Disabilities English Learner Non-English Learner English Learner Students without Disabilities Non-English Learner Students with Disabilities Non-English Learner Students without Disabilities Female Female Students with Disabilities Female Students with Disabilities  | 76.13 N<10 75.87 76.13 N<10 75.87 73.45 N<10 74.09                       | 77.15<br>N<10<br>76.56<br><br>77.15<br><br>N<10<br>76.56<br>76.65<br>N<10<br>76.31 | 76.64 N<10 76.22 76.64 N<10 76.22 75.05 N<10 75.2                           | 76.59 N<10 75.7 N<10 75.7 N<10 75.7 72.75 N<10 72.2   | N<10                     | Content w/ELP VAS    |
| All Students with Disabilities Students without Disabilities English Learner Non-English Learner English Learner Students without Disabilities Non-English Learner Students with Disabilities Non-English Learner Students without Disabilities Female Female Students with Disabilities Female Students with Disabilities Female Students without Disabilities Female Students without Disabilities Female English Learner   | 76.13 N<10 75.87 76.13 N<10 75.87 73.45 N<10 74.09                       | 77.15 N<10 76.56 77.15 N<10 76.56 76.65 N<10 76.31                                 | 76.64 N<10 76.22 76.64 N<10 76.22 75.05 N<10 75.2                           | 76.59 N<10 75.7 N<10 75.7 SN<10 75.7 72.75 N<10 72.2  | N<10 | Content w/ELP VAS    |
| All Students with Disabilities Students without Disabilities English Learner Non-English Learner English Learner Students without Disabilities Non-English Learner Students with Disabilities Non-English Learner Students without Disabilities Female Female Students with Disabilities Female Students with Disabilities Female Students without Disabilities Female Students without Disabilities Female Students without Disabilities Female Ron-English Learner  | 76.13 N<10 75.87 76.13 N<10 75.87 73.45 N<10 74.09 73.45                 | 77.15 N<10 76.56 77.15 N<10 76.56 76.65 N<10 76.31 76.65                           | 76.64 N<10 76.22 76.64 N<10 76.22 75.05 N<10 75.2 75.05                     | 76.59 N<10 75.7 76.59 N<10 75.7 72.75 N<10 72.2 72.75   | N<10                |                      |
| All Students with Disabilities Students without Disabilities English Learner Non-English Learner English Learner Students without Disabilities Non-English Learner Students with Disabilities Non-English Learner Students without Disabilities Non-English Learner Students without Disabilities Female Female Students with Disabilities Female Students with Disabilities Female Students without Disabilities Female English Learner Female Ron-English Learner Female Non-English Learner without Disabilities Female English Learner without Disabilities   | 76.13 N<10 75.87 76.13 N<10 75.87 73.45 N<10 74.09 73.45 N<10            | 77.15 N<10 76.56 77.15 N<10 76.56 76.65 N<10 76.31 76.65 N<10                      | 76.64 N<10 76.22 76.64 N<10 76.22 75.05 N<10 75.2 75.05 N<10                | 76.59 N<10 75.7 76.59 N<10 75.7 72.75 N<10 72.2 72.75 N<10  | N<10                |                      |
| All Students with Disabilities Students without Disabilities English Learner Non-English Learner English Learner Students without Disabilities Non-English Learner Students with Disabilities Non-English Learner Students without Disabilities Non-English Learner Students without Disabilities Female Female Female Students with Disabilities Female Students without Disabilities Female English Learner Female English Learner Female Ron-English Learner without Disabilities Female English Learner without Disabilities Female Non-English Learner with Disabilities Female Non-English Learner with Disabilities                | 76.13 N<10 75.87 76.13 N<10 75.87 73.45 N<10 74.09 73.45 N<10 74.09      | 77.15 N<10 76.56 77.15 N<10 76.56 76.65 N<10 76.31 N<10 76.65                      | 76.64 N<10 76.22 76.64 N<10 76.22 75.05 N<10 75.2 N<10 75.2 N<10 75.2       | 76.59 N<10 75.7 76.59 N<10 75.7 72.75 N<10 72.2 N<10 72.2 N<10 72.2   | N<10                |                      |
| All Students with Disabilities Students without Disabilities English Learner Non-English Learner English Learner Students without Disabilities Non-English Learner Students with Disabilities Non-English Learner Students without Disabilities Non-English Learner Students without Disabilities Female Female Female Students with Disabilities Female Students without Disabilities Female English Learner Female English Learner Female Non-English Learner without Disabilities Male | 76.13 N<10 75.87 76.13 N<10 75.87 73.45 N<10 74.09 73.45 N<10 74.09 78.9 | 77.15 N<10 76.56 77.15 N<10 76.56 76.65 N<10 76.31 76.65 N<10 76.31 77.67          | 76.64 N<10 76.22 76.64 N<10 76.22 75.05 N<10 75.2 75.05 N<10 75.2 75.2 75.2 | Science<br>VAS  76.59  N<10  75.7   76.59   N<10  75.7  72.75  N<10  72.2   N<10  72.2   12.75   N<10  72.2   80.56 | N<10           |                      |
| All Students with Disabilities Students without Disabilities English Learner Non-English Learner English Learner Students without Disabilities Non-English Learner Students with Disabilities Non-English Learner Students without Disabilities Non-English Learner Students without Disabilities Female Female Female Students with Disabilities Female Students without Disabilities Female English Learner Female English Learner Female Ron-English Learner without Disabilities Female English Learner without Disabilities Female Non-English Learner with Disabilities Female Non-English Learner with Disabilities                | 76.13 N<10 75.87 76.13 N<10 75.87 73.45 N<10 74.09 73.45 N<10 74.09      | 77.15 N<10 76.56 77.15 N<10 76.56 76.65 N<10 76.31 N<10 76.65                      | 76.64 N<10 76.22 76.64 N<10 76.22 75.05 N<10 75.2 N<10 75.2 N<10 75.2       | 76.59 N<10 75.7 76.59 N<10 75.7 72.75 N<10 72.2 N<10 72.2 N<10 72.2   | N<10                |                      |

|  |       |       | 20    | 020-2021 |      |  |
|--|-------|-------|-------|----------|------|--|
| Male English Learner   |       |       |       |          |      |  |
| Male Non-English Learner   | 78.9  | 77.67 | 78.29 | 80.56    | N<10 |  |
| Male English Learner without Disabilities                        |       |       |       |          |      |  |
| Male Non-English Learner with Disabilities                       | N<10  | N<10  | N<10  | N<10     | N<10 |  |
| Male Non-English Learner without Disabilities                    | 77.72 | 76.83 | 77.27 | 79.32    | N<10 |  |
| African-American   |       |       |       |          |      |  |
| African-American Students without Disabilities                   |       |       |       |          |      |  |
| African-American Non-English Learner                             |       |       |       |          |      |  |
| African-American Non-English Learner without Disabilities        |       |       |       |          |      |  |
| African-American Female  |       |       |       |          |      |  |
| African-American Female without Disabilities                     |       |       |       |          |      |  |
| African-American Female Non-English Learner                      |       |       |       |          |      |  |
| African-American Female Non-English Learner without Disabilities |       |       |       |          |      |  |
| Hispanic   | N<10  | N<10  | N<10  | N<10     | N<10 |  |
| Hispanic Students with Disabilities                              |       |       |       |          |      |  |
| Hispanic Students without Disabilities                           | N<10  | N<10  | N<10  | N<10     | N<10 |  |
| Hispanic English Learner   |       |       |       |          |      |  |
| Hispanic Non-English Learner                                     | N<10  | N<10  | N<10  | N<10     | N<10 |  |
| Hispanic English Learner without Disabilities                    |       |       |       |          |      |  |
| Hispanic Non-English Learner with Disabilities                   |       |       |       |          |      |  |
| Hispanic Non-English Learner without Disabilities                | N<10  | N<10  | N<10  | N<10     | N<10 |  |
| Hispanic Female  |       |       |       |          |      |  |
| Hispanic Female without Disabilities                             |       |       |       |          |      |  |
| Hispanic Female English Learner                                  |       |       |       |          |      |  |
| Hispanic Female Non-English Learner                              |       |       |       |          |      |  |
| Hispanic Female English Learner without Disabilities             |       |       |       |          |      |  |
| Hispanic Female Non-English Learner without Disabilities         |       |       |       |          |      |  |
| Hispanic Male  | N<10  | N<10  | N<10  | N<10     | N<10 |  |
| Hispanic Male with Disabilities                                  |       |       |       |          |      |  |
| Hispanic Male without Disabilities                               | N<10  | N<10  | N<10  | N<10     | N<10 |  |
| Hispanic Male Non-English Learner                                | N<10  | N<10  | N<10  | N<10     | N<10 |  |
| Hispanic Male Non-English Learner with Disabilities              |       |       |       |          |      |  |
| Hispanic Male Non-English Learner without Disabilities           | N<10  | N<10  | N<10  | N<10     | N<10 |  |
| Caucasian  | 75.26 | 76.34 | 75.8  | 76.03    | N<10 |  |
| Caucasian Students with Disabilities                             | N<10  | N<10  | N<10  | N<10     | N<10 |  |
| Caucasian Students without Disabilities                          | 75.33 | 76.05 | 75.69 | 75.36    | N<10 |  |
| Caucasian Non-English Learner                                    | 75.26 | 76.34 | 75.8  | 76.03    | N<10 |  |
| Caucasian Non-English Learner with Disabilities                  | N<10  | N<10  | N<10  | N<10     | N<10 |  |
| Caucasian Non-English Learner without Disabilities               | 75.33 | 76.05 | 75.69 | 75.36    | N<10 |  |
| Caucasian Female   | 73.24 | 76.57 | 74.9  | 72.18    | N<10 |  |
| Caucasian Female with Disabilities                               | N<10  | N<10  | N<10  | N<10     | N<10 |  |
| Caucasian Female without Disabilities                            | 73.93 | 76.18 | 75.05 | 71.47    | N<10 |  |
| Caucasian Female Non-English Learner                             | 73.24 | 76.57 | 74.9  | 72.18    | N<10 |  |
| Caucasian Female Non-English Learner with Disabilities           | N<10  | N<10  | N<10  | N<10     | N<10 |  |

|  |                  |                 |                        | 0-2021                 |                 |                              |
|--|------------------|-----------------|------------------------|------------------------|-----------------|------------------------------|
| Caucasian Female Non-English Learner without Disabilities  | 73.93            | 76.18           | 75.05                  | 71.47                  | N<10            |                              |
| Caucasian Male   | 77.53            | 76.09           | 76.81                  | 80.35                  | N<10            |                              |
| Caucasian Male with Disabilities   | N<10             | N<10            | N<10                   | N<10                   | N<10            |                              |
| Caucasian Male without Disabilities  | 76.87            | 75.92           | 76.39                  | 79.6                   | N<10            |                              |
| Caucasian Male Non-English Learner   | 77.53            | 76.09           | 76.81                  | 80.35                  | N<10            |                              |
| Caucasian Male Non-English Learner with Disabilities   | N<10             | N<10            | N<10                   | N<10                   | N<10            |                              |
| Caucasian Male Non-English Learner without Disabilities  | 76.87            | 75.92           | 76.39                  | 79.6                   | N<10            |                              |
|  | Mean Math<br>VAS | Mean ELA<br>VAS | Mean<br>Content<br>VAS | Mean<br>Science<br>VAS | Mean ELP<br>VAS | Mean<br>Content<br>w/ELP VAS |
| Grade 9  |                  |                 |                        |                        |                 |                              |
| All  | 77.76            | 76.54           | 77.15                  | 77.44                  | N<10            |                              |
| Students with Disabilities   | N<10             | N<10            | N<10                   | N<10                   | N<10            |                              |
| Students without Disabilities  | 77.66            | 75.9            | 76.78                  | 76.51                  | N<10            |                              |
| English Learner  |                  |                 |                        |                        |                 |                              |
| Non-English Learner  | 77.76            | 76.54           | 77.15                  | 77.44                  | N<10            |                              |
| English Learner Students without Disabilities  |                  |                 |                        |                        |                 |                              |
| Non-English Learner Students with Disabilities   | N<10             | N<10            | N<10                   | N<10                   | N<10            |                              |
| Non-English Learner Students without Disabilities  | 77.66            | 75.9            | 76.78                  | 76.51                  | N<10            |                              |
| Female   | 75.98            | 75.38           | 75.68                  | 79.71                  | N<10            |                              |
| Female Students with Disabilities  | N<10             | N<10            | N<10                   | N<10                   | N<10            |                              |
| Female Students without Disabilities   | 76.07            | 75.23           | 75.65                  | 79.59                  | N<10            |                              |
| Female English Learner   |                  |                 |                        |                        |                 |                              |
| Female Non-English Learner   | 75.98            | 75.38           | 75.68                  | 79.71                  | N<10            |                              |
| Female English Learner without Disabilities  |                  |                 |                        |                        |                 |                              |
| Female Non-English Learner with Disabilities   | N<10             | N<10            | N<10                   | N<10                   | N<10            |                              |
| Female Non-English Learner without Disabilities  | 76.07            | 75.23           | 75.65                  | 79.59                  | N<10            |                              |
| Male   | 79.39            | 77.61           | 78.5                   | 75.37                  | N<10            |                              |
| Male Students with Disabilities  | N<10             | N<10            | N<10                   | N<10                   | N<10            |                              |
| Male Students without Disabilities   | 79.3             | 76.59           | 77.95                  | 73.33                  | N<10            |                              |
| Male English Learner   |                  |                 |                        |                        |                 |                              |
| Male Non-English Learner   | 79.39            | 77.61           | 78.5                   | 75.37                  | N<10            |                              |
| Male English Learner without Disabilities  |                  |                 |                        |                        |                 |                              |
| Male Non-English Learner with Disabilities   | N<10             | N<10            | N<10                   | N<10                   | N<10            |                              |
| Male Non-English Learner without Disabilities  | 79.3             | 76.59           | 77.95                  | 73.33                  | N<10            |                              |
| African-American   |                  |                 |                        |                        |                 |                              |
| African-American Students without Disabilities   |                  |                 |                        |                        |                 |                              |
| African-American Non-English Learner   |                  |                 |                        |                        |                 |                              |
| African-American Non-English Learner without Disabilities  |                  |                 |                        |                        |                 |                              |
| African-American Female  |                  |                 |                        |                        |                 |                              |
| African-American Female without Disabilities   |                  |                 |                        |                        |                 |                              |
|  |                  |                 |                        |                        |                 |                              |
| African-American Female Non-English Learner  |                  |                 |                        |                        |                 |                              |
| African-American Female Non-English Learner African-American Female Non-English Learner without Disabilities |                  |                 |                        |                        |                 |                              |

|   |                  |                 | 202                    | 0-2021                 |                 |                              |
|---|------------------|-----------------|------------------------|------------------------|-----------------|------------------------------|
|   |                  |                 |                        |                        |                 |                              |
| Hispanic Students with Disabilities                       |                  |                 |                        |                        |                 |                              |
| Hispanic Students without Disabilities                    | N<10             | N<10            | N<10                   | N<10                   | N<10            |                              |
| Hispanic English Learner                                  |                  |                 |                        |                        |                 |                              |
| Hispanic Non-English Learner                              | N<10             | N<10            | N<10                   | N<10                   | N<10            |                              |
| Hispanic English Learner without Disabilities             |                  |                 |                        |                        |                 |                              |
| Hispanic Non-English Learner with Disabilities            |                  |                 |                        |                        |                 |                              |
| Hispanic Non-English Learner without Disabilities         | N<10             | N<10            | N<10                   | N<10                   | N<10            |                              |
| Hispanic Female   |                  |                 |                        |                        |                 |                              |
| Hispanic Female without Disabilities                      |                  |                 |                        |                        |                 |                              |
| Hispanic Female English Learner                           |                  |                 |                        |                        |                 |                              |
| Hispanic Female Non-English Learner                       |                  |                 |                        |                        |                 |                              |
| Hispanic Female English Learner without Disabilities      |                  |                 |                        |                        |                 |                              |
| Hispanic Female Non-English Learner without Disabilities  |                  |                 |                        |                        |                 |                              |
| Hispanic Male   | N<10             | N<10            | N<10                   | N<10                   | N<10            |                              |
| Hispanic Male with Disabilities                           |                  |                 |                        |                        |                 |                              |
| Hispanic Male without Disabilities                        | N<10             | N<10            | N<10                   | N<10                   | N<10            |                              |
| Hispanic Male Non-English Learner                         | N<10             | N<10            | N<10                   | N<10                   | N<10            |                              |
| Hispanic Male Non-English Learner with Disabilities       |                  |                 |                        |                        |                 |                              |
| Hispanic Male Non-English Learner without Disabilities    | N<10             | N<10            | N<10                   | N<10                   | N<10            |                              |
| Caucasian   | 78.25            | 77.07           | 77.66                  | 77.76                  | N<10            |                              |
| Caucasian Students with Disabilities                      | N<10             | N<10            | N<10                   | N<10                   | N<10            |                              |
| Caucasian Students without Disabilities                   | 78.31            | 76.5            | 77.4                   | 76.95                  | N<10            |                              |
| Caucasian Non-English Learner                             | 78.25            | 77.07           | 77.66                  | 77.76                  | N<10            |                              |
| Caucasian Non-English Learner with Disabilities           | N<10             | N<10            | N<10                   | N<10                   | N<10            |                              |
| Caucasian Non-English Learner without Disabilities        | 78.31            | 76.5            | 77.4                   | 76.95                  | N<10            |                              |
| Caucasian Female  | 76.45            | 75.79           | 76.12                  | 80.36                  | N<10            |                              |
| Caucasian Female with Disabilities                        | N<10             | N<10            | N<10                   | N<10                   | N<10            |                              |
| Caucasian Female without Disabilities                     | 76.56            | 75.63           | 76.1                   | 80.25                  | N<10            |                              |
| Caucasian Female Non-English Learner                      | 76.45            | 75.79           | 76.12                  | 80.36                  | N<10            |                              |
| Caucasian Female Non-English Learner with Disabilities    | N<10             | N<10            | N<10                   | N<10                   | N<10            |                              |
| Caucasian Female Non-English Learner without Disabilities | 76.56            | 75.63           | 76.1                   | 80.25                  | N<10            |                              |
| Caucasian Male  | 79.94            | 78.26           | 79.1                   | 75.32                  | N<10            |                              |
| Caucasian Male with Disabilities                          | N<10             | N<10            | N<10                   | N<10                   | N<10            |                              |
| Caucasian Male without Disabilities                       | 80.12            | 77.4            | 78.76                  | 73.52                  | N<10            |                              |
| Caucasian Male Non-English Learner                        | 79.94            | 78.26           | 79.1                   | 75.32                  | N<10            |                              |
| Caucasian Male Non-English Learner with Disabilities      | N<10             | N<10            | N<10                   | N<10                   | N<10            |                              |
| Caucasian Male Non-English Learner without Disabilities   | 80.12            | 77.4            | 78.76                  | 73.52                  | N<10            |                              |
| Cadadalah Mala Noh English Edama Warat Disabilitada       |                  |                 |                        |                        |                 |                              |
|   | Mean Math<br>VAS | Mean ELA<br>VAS | Mean<br>Content<br>VAS | Mean<br>Science<br>VAS | Mean ELP<br>VAS | Mean<br>Content<br>w/ELP VAS |
| Grade 10  |                  |                 |                        |                        |                 |                              |
| All   | 78.8             | 77.71           | 78.26                  | 77.15                  | N<10            |                              |
| Students with Disabilities                                | N<10             | N<10            | N<10                   | N<10                   | N<10            |                              |
| Students without Disabilities                             | 78.53            | 77.3            | 77.91                  | 77.43                  | N<10            |                              |

|  |   |   | 202                                     | 0-2021                                  |  |  |
|--|---|---|---|---|--|--|
| English Learner  | N<10                                    | N<10                                    | N<10                                    | N<10                                    | N<10   |  |
| Non-English Learner  | 78.84                                   | 77.66                                   | 78.25                                   | 77.03                                   | N<10   |  |
| English Learner Students without Disabilities  | N<10                                    | N<10                                    | N<10                                    | N<10                                    | N<10   |  |
| Non-English Learner Students with Disabilities   | N<10                                    | N<10                                    | N<10                                    | N<10                                    | N<10   |  |
| Non-English Learner Students without Disabilities  | 78.57                                   | 77.23                                   | 77.9                                    | 77.31                                   | N<10   |  |
| Female   | 78.92                                   | 79.4                                    | 79.16                                   | 78.21                                   | N<10   |  |
| Female Students with Disabilities  | N<10                                    | N<10                                    | N<10                                    | N<10                                    | N<10   |  |
| Female Students without Disabilities   | 77.75                                   | 78.31                                   | 78.03                                   | 77.6                                    | N<10   |  |
| Female English Learner   |   |   |   |   |  |  |
| Female Non-English Learner   | 78.92                                   | 79.4                                    | 79.16                                   | 78.21                                   | N<10   |  |
| Female English Learner without Disabilities  |   |   |   |   |  |  |
| Female Non-English Learner with Disabilities   | N<10                                    | N<10                                    | N<10                                    | N<10                                    | N<10   |  |
| Female Non-English Learner without Disabilities  | 77.75                                   | 78.31                                   | 78.03                                   | 77.6                                    | N<10   |  |
| Male   | 78.74                                   | 76.75                                   | 77.74                                   | 76.55                                   | N<10   |  |
| Male Students with Disabilities  | N<10                                    | N<10                                    | N<10                                    | N<10                                    | N<10   |  |
| Male Students without Disabilities   | 78.96                                   | 76.75                                   | 77.85                                   | 77.34                                   | N<10   |  |
| Male English Learner   | N<10                                    | N<10                                    | N<10                                    | N<10                                    | N<10   |  |
| Male Non-English Learner   | 78.8                                    | 76.64                                   | 77.72                                   | 76.35                                   | N<10   |  |
| Male English Learner without Disabilities  | N<10                                    | N<10                                    | N<10                                    | N<10                                    | N<10   |  |
| Male Non-English Learner with Disabilities   | N<10                                    | N<10                                    | N<10                                    | N<10                                    | N<10   |  |
| Male Non-English Learner without Disabilities  | 79.02                                   | 76.64                                   | 77.83                                   | 77.15                                   | N<10   |  |
|  |   |   |   |   |  |  |
| African-American   |   |   |   |   |  |  |
|  |   |   |   |   |  |  |
| African-American   |   |   |   |   |  |  |
| African-American African-American Students without Disabilities  |   |   |   |   |  |  |
| African-American African-American Students without Disabilities African-American Non-English Learner   |   |   |   |   |  |  |
| African-American African-American Students without Disabilities African-American Non-English Learner African-American Non-English Learner without Disabilities   |   |   |   |   |  |  |
| African-American African-American Students without Disabilities African-American Non-English Learner African-American Non-English Learner without Disabilities African-American Female   |   |   |   |   |  |  |
| African-American African-American Students without Disabilities African-American Non-English Learner African-American Non-English Learner without Disabilities African-American Female African-American Female without Disabilities  |   |   |   |   |  |  |
| African-American African-American Students without Disabilities African-American Non-English Learner African-American Non-English Learner without Disabilities African-American Female African-American Female without Disabilities African-American Female Non-English Learner  |   |   |   |   |  |  |
| African-American African-American Students without Disabilities African-American Non-English Learner African-American Non-English Learner without Disabilities African-American Female African-American Female without Disabilities African-American Female Non-English Learner African-American Female Non-English Learner without Disabilities   |   |   |   |   |  |  |
| African-American African-American Students without Disabilities African-American Non-English Learner African-American Non-English Learner without Disabilities African-American Female African-American Female without Disabilities African-American Female Non-English Learner African-American Female Non-English Learner without Disabilities Hispanic  | N<10                                    | N<10                                    | N<10                                    | N<10                                    | N<10   |  |
| African-American African-American Students without Disabilities African-American Non-English Learner African-American Non-English Learner without Disabilities African-American Female African-American Female without Disabilities African-American Female Non-English Learner African-American Female Non-English Learner without Disabilities Hispanic Hispanic Students with Disabilities  | N<10                                    | N<10                                    | N<10                                    | N<10                                    | N<10   |  |
| African-American African-American Students without Disabilities African-American Non-English Learner African-American Non-English Learner without Disabilities African-American Female African-American Female without Disabilities African-American Female Non-English Learner African-American Female Non-English Learner without Disabilities Hispanic Hispanic Students with Disabilities Hispanic Students without Disabilities   | N<10 N<10                                    |  |
| African-American African-American Students without Disabilities African-American Non-English Learner African-American Non-English Learner without Disabilities African-American Female African-American Female without Disabilities African-American Female Non-English Learner African-American Female Non-English Learner without Disabilities Hispanic Hispanic Students with Disabilities Hispanic Students without Disabilities Hispanic English Learner  | N<10 N<10                                    |  |
| African-American African-American Students without Disabilities African-American Non-English Learner African-American Non-English Learner without Disabilities African-American Female African-American Female without Disabilities African-American Female Non-English Learner African-American Female Non-English Learner African-American Female Non-English Learner without Disabilities Hispanic Hispanic Students with Disabilities Hispanic Students without Disabilities Hispanic English Learner Hispanic Non-English Learner   | N<10 N<10 N<10                          | N<10 N<10 N<10                          | N<10 N<10 N<10 N<10                     | N<10 N<10 N<10 N<10                     | N<10 N<10 N<10 N<10                          |  |
| African-American African-American Students without Disabilities African-American Non-English Learner African-American Non-English Learner without Disabilities African-American Female African-American Female without Disabilities African-American Female Non-English Learner African-American Female Non-English Learner African-American Female Non-English Learner without Disabilities Hispanic Hispanic Students with Disabilities Hispanic Students without Disabilities Hispanic English Learner Hispanic Non-English Learner Hispanic Non-English Learner without Disabilities   | N<10 N<10 N<10 N<10                     | N<10 N<10 N<10 N<10 N<10                | N<10 N<10 N<10 N<10 N<10                | N<10 N<10 N<10 N<10 N<10                | N<10 N<10 N<10 N<10 N<10                     |  |
| African-American African-American Students without Disabilities African-American Non-English Learner African-American Non-English Learner without Disabilities African-American Female African-American Female without Disabilities African-American Female Non-English Learner African-American Female Non-English Learner without Disabilities Hispanic Hispanic Students with Disabilities Hispanic Students without Disabilities Hispanic English Learner Hispanic Non-English Learner Hispanic Non-English Learner without Disabilities Hispanic Non-English Learner without Disabilities   | N<10 N<10 N<10 N<10 N<10                     |  |
| African-American African-American Students without Disabilities African-American Non-English Learner African-American Non-English Learner without Disabilities African-American Female African-American Female without Disabilities African-American Female Non-English Learner African-American Female Non-English Learner without Disabilities Hispanic Hispanic Students with Disabilities Hispanic Students without Disabilities Hispanic English Learner Hispanic Non-English Learner Hispanic Non-English Learner without Disabilities   | N<10 N<10 N<10 N<10 N<10 N<10 N<10 N<10 | N<10 N<10 N<10 N<10 N<10 N<10 N<10 N<10 | N<10 N<10 N<10 N<10 N<10 N<10 N<10 N<10 | N<10 N<10 N<10 N<10 N<10 N<10 N<10 N<10 | N<10 N<10 N<10 N<10 N<10 N<10 N<10 N<10      |  |
| African-American Students without Disabilities  African-American Non-English Learner  African-American Non-English Learner without Disabilities  African-American Female  African-American Female without Disabilities  African-American Female Non-English Learner  African-American Female Non-English Learner  African-American Female Non-English Learner without Disabilities  Hispanic  Hispanic Students with Disabilities  Hispanic Students without Disabilities  Hispanic Non-English Learner  Hispanic Non-English Learner without Disabilities  Hispanic Female               | N<10 N<10 N<10 N<10 N<10 N<10 N<10 N<10 | N<10 N<10 N<10 N<10 N<10 N<10 N<10 N<10 | N<10 N<10 N<10 N<10 N<10 N<10 N<10 N<10 | N<10 N<10 N<10 N<10 N<10 N<10 N<10 N<10 | N<10 N<10 N<10 N<10 N<10 N<10 N<10 N<10 N<10 |  |
| African-American Students without Disabilities  African-American Non-English Learner  African-American Non-English Learner without Disabilities  African-American Non-English Learner without Disabilities  African-American Female  African-American Female without Disabilities  African-American Female Non-English Learner  African-American Female Non-English Learner without Disabilities  Hispanic  Hispanic Students with Disabilities  Hispanic Students without Disabilities  Hispanic English Learner  Hispanic Non-English Learner without Disabilities  Hispanic Pish Learner without Disabilities  Hispanic Non-English Learner without Disabilities  Hispanic Non-English Learner without Disabilities  Hispanic Non-English Learner without Disabilities  Hispanic Female  Hispanic Female  Hispanic Female without Disabilities        | N<10 N<10 N<10 N<10 N<10 N<10           | N<10 N<10 N<10 N<10 N<10 N<10           | N<10 N<10 N<10 N<10 N<10 N<10 N<10      | N<10 N<10 N<10 N<10 N<10 N<10 N<10      | N<10 N<10 N<10 N<10 N<10 N<10                |  |
| African-American Students without Disabilities  African-American Non-English Learner  African-American Non-English Learner without Disabilities  African-American Non-English Learner without Disabilities  African-American Female  African-American Female without Disabilities  African-American Female Non-English Learner  African-American Female Non-English Learner without Disabilities  Hispanic  Hispanic Students with Disabilities  Hispanic Students without Disabilities  Hispanic English Learner  Hispanic Non-English Learner  Hispanic Non-English Learner without Disabilities  Hispanic Non-English Learner without Disabilities  Hispanic Non-English Learner without Disabilities  Hispanic Female  Hispanic Female without Disabilities  Hispanic Female English Learner   | N<10 N<10 N<10 N<10 N<10 N<10                |  |
| African-American Students without Disabilities  African-American Non-English Learner  African-American Non-English Learner without Disabilities  African-American Non-English Learner without Disabilities  African-American Female without Disabilities  African-American Female Non-English Learner  African-American Female Non-English Learner without Disabilities  Hispanic  Hispanic Students with Disabilities  Hispanic Students without Disabilities  Hispanic English Learner  Hispanic Non-English Learner  Hispanic Non-English Learner without Disabilities  Hispanic Non-English Learner with Disabilities  Hispanic Non-English Learner without Disabilities  Hispanic Non-English Learner without Disabilities  Hispanic Female  Hispanic Female without Disabilities  Hispanic Female English Learner  Hispanic Female English Learner | N<10 N<10 N<10 N<10 N<10 N<10           | N<10 N<10 N<10 N<10 N<10                | N<10 N<10 N<10 N<10 N<10                | N<10 N<10 N<10 N<10 N<10                | N<10 N<10 N<10 N<10 N<10                     |  |

|   |                           |                          |                                 | 0-2021                          |                         |                              |
|---|---------------------------|--------------------------|---------------------------------|---------------------------------|-------------------------|------------------------------|
| Hispanic Male with Disabilities   | N<10                      | N<10                     | N<10                            | N<10                            | N<10                    |                              |
| Hispanic Male without Disabilities  | N<10                      | N<10                     | N<10                            | N<10                            | N<10                    |                              |
| Hispanic Male Non-English Learner   | N<10                      | N<10                     | N<10                            | N<10                            | N<10                    |                              |
| Hispanic Male Non-English Learner with Disabilities   | N<10                      | N<10                     | N<10                            | N<10                            | N<10                    |                              |
| Hispanic Male Non-English Learner without Disabilities  | N<10                      | N<10                     | N<10                            | N<10                            | N<10                    |                              |
| Caucasian   | 78.88                     | 77.47                    | 78.17                           | 77.15                           | N<10                    |                              |
| Caucasian Students with Disabilities  | N<10                      | N<10                     | N<10                            | N<10                            | N<10                    |                              |
| Caucasian Students without Disabilities   | 78.49                     | 76.95                    | 77.72                           | 77.12                           | N<10                    |                              |
| Caucasian Non-English Learner   | 78.88                     | 77.47                    | 78.17                           | 77.15                           | N<10                    |                              |
| Caucasian Non-English Learner with Disabilities   | N<10                      | N<10                     | N<10                            | N<10                            | N<10                    |                              |
| Caucasian Non-English Learner without Disabilities  | 78.49                     | 76.95                    | 77.72                           | 77.12                           | N<10                    |                              |
| Caucasian Female  | 78.91                     | 78.99                    | 78.95                           | 77.93                           | N<10                    |                              |
| Caucasian Female with Disabilities  | N<10                      | N<10                     | N<10                            | N<10                            | N<10                    |                              |
| Caucasian Female without Disabilities   | 77.61                     | 77.72                    | 77.66                           | 77.22                           | N<10                    |                              |
| Caucasian Female Non-English Learner  | 78.91                     | 78.99                    | 78.95                           | 77.93                           | N<10                    |                              |
| Caucasian Female Non-English Learner with Disabilities  | N<10                      | N<10                     | N<10                            | N<10                            | N<10                    |                              |
| Caucasian Female Non-English Learner without Disabilities   | 77.61                     | 77.72                    | 77.66                           | 77.22                           | N<10                    |                              |
| Caucasian Male  | 78.87                     | 76.59                    | 77.73                           | 76.7                            | N<10                    |                              |
| Caucasian Male with Disabilities  | N<10                      | N<10                     | N<10                            | N<10                            | N<10                    |                              |
| Caucasian Male without Disabilities   | 78.96                     | 76.55                    | 77.76                           | 77.06                           | N<10                    |                              |
| Caucasian Male Non-English Learner  | 78.87                     | 76.59                    | 77.73                           | 76.7                            | N<10                    |                              |
| Caucasian Male Non-English Learner with Disabilities  | N -40                     |                          |                                 |                                 | N -40                   |                              |
| Caucasian Male Non-English Learner With Disabilities  | N<10                      | N<10                     | N<10                            | N<10                            | N<10                    |                              |
| Caucasian Male Non-English Learner with Disabilities  Caucasian Male Non-English Learner without Disabilities   | 78.96                     | N<10<br>76.55            | N<10<br>77.76                   | N<10<br>77.06                   | N<10<br>N<10            |                              |
| · · · · · · · · · · · · · · · · · · ·   |                           |                          |                                 |                                 |                         |                              |
| · · · · · · · · · · · · · · · · · · ·   | 78.96<br>Mean Math        | 76.55<br>Mean ELA        | 77.76<br>Mean<br>Content        | 77.06<br>Mean<br>Science        | N<10<br>Mean ELP        | Mean<br>Content              |
| Caucasian Male Non-English Learner without Disabilities   | 78.96<br>Mean Math        | 76.55<br>Mean ELA        | 77.76<br>Mean<br>Content        | 77.06<br>Mean<br>Science        | N<10<br>Mean ELP        | Mean<br>Content              |
| Caucasian Male Non-English Learner without Disabilities  Grade 12   | 78.96<br>Mean Math<br>VAS | 76.55<br>Mean ELA<br>VAS | 77.76<br>Mean<br>Content<br>VAS | 77.06<br>Mean<br>Science<br>VAS | N<10<br>Mean ELP<br>VAS | Mean<br>Content<br>w/ELP VAS |
| Caucasian Male Non-English Learner without Disabilities  Grade 12  All  | 78.96<br>Mean Math<br>VAS | 76.55<br>Mean ELA<br>VAS | 77.76  Mean Content VAS         | 77.06<br>Mean<br>Science<br>VAS | N<10<br>Mean ELP<br>VAS | Mean<br>Content<br>w/ELP VAS |
| Caucasian Male Non-English Learner without Disabilities  Grade 12  All  Students with Disabilities  | 78.96 Mean Math VAS       | 76.55  Mean ELA VAS      | 77.76  Mean Content VAS         | 77.06  Mean Science VAS         | N<10<br>Mean ELP<br>VAS | Mean<br>Content<br>w/ELP VAS |
| Caucasian Male Non-English Learner without Disabilities  Grade 12  All  Students with Disabilities  Students without Disabilities   | 78.96  Mean Math VAS      | 76.55 Mean ELA VAS       | 77.76  Mean Content VAS         | 77.06  Mean Science VAS         | N<10 Mean ELP VAS       | Mean<br>Content<br>w/ELP VAS |
| Caucasian Male Non-English Learner without Disabilities  Grade 12  All  Students with Disabilities  Students without Disabilities  English Learner  | 78.96  Mean Math VAS      | 76.55  Mean ELA  VAS     | 77.76  Mean Content VAS         | 77.06  Mean Science VAS         | N<10 Mean ELP VAS       | Mean<br>Content<br>w/ELP VAS |
| Caucasian Male Non-English Learner without Disabilities  Grade 12  All  Students with Disabilities  Students without Disabilities  English Learner  Non-English Learner   | 78.96  Mean Math VAS      | 76.55 Mean ELA VAS       | 77.76  Mean Content VAS         | 77.06  Mean Science VAS         | N<10 Mean ELP VAS       | Mean Content w/ELP VAS       |
| Caucasian Male Non-English Learner without Disabilities  Grade 12  All  Students with Disabilities  Students without Disabilities  English Learner  Non-English Learner  English Learner Students without Disabilities  | 78.96  Mean Math VAS      | 76.55  Mean ELA  VAS     | 77.76  Mean Content VAS         | 77.06  Mean Science VAS         | N<10 Mean ELP VAS       | Mean Content w/ELP VAS       |
| Caucasian Male Non-English Learner without Disabilities  Grade 12  All  Students with Disabilities  Students without Disabilities  English Learner  Non-English Learner  English Learner Students without Disabilities  Non-English Learner Students with Disabilities  | 78.96  Mean Math VAS      | 76.55  Mean ELA  VAS     | 77.76  Mean Content VAS         | 77.06  Mean Science VAS         | N<10 Mean ELP VAS       | Mean Content w/ELP VAS       |
| Caucasian Male Non-English Learner without Disabilities  Grade 12  All  Students with Disabilities  Students without Disabilities  English Learner  Non-English Learner Students without Disabilities  Non-English Learner Students with Disabilities  Non-English Learner Students with Disabilities  Non-English Learner Students with Disabilities   | 78.96  Mean Math VAS      | 76.55  Mean ELA  VAS     | 77.76  Mean Content VAS         | 77.06  Mean Science VAS         | N<10 Mean ELP VAS       | Mean Content w/ELP VAS       |
| Caucasian Male Non-English Learner without Disabilities  Grade 12  All  Students with Disabilities  Students without Disabilities  English Learner  Non-English Learner  English Learner Students without Disabilities  Non-English Learner Students with Disabilities  Non-English Learner Students with Disabilities  Female  Female Students with Disabilities  Female Students with Disabilities  Female Students without Disabilities  | 78.96  Mean Math VAS      | 76.55  Mean ELA VAS      | 77.76  Mean Content VAS         | 77.06  Mean Science VAS         | N<10  Mean ELP  VAS     | Mean Content w/ELP VAS       |
| Caucasian Male Non-English Learner without Disabilities  Grade 12  All  Students with Disabilities  Students without Disabilities  English Learner  Non-English Learner  English Learner Students without Disabilities  Non-English Learner Students with Disabilities  Non-English Learner Students with Disabilities  Non-English Learner Students without Disabilities  Female  Female Students with Disabilities  | 78.96  Mean Math VAS      | 76.55  Mean ELA VAS      | 77.76  Mean Content VAS         | 77.06  Mean Science VAS         | N<10  Mean ELP  VAS     | Mean Content w/ELP VAS       |
| Caucasian Male Non-English Learner without Disabilities  Grade 12  All  Students with Disabilities  Students without Disabilities  English Learner  Non-English Learner  English Learner Students without Disabilities  Non-English Learner Students with Disabilities  Non-English Learner Students with Disabilities  Female  Female Students with Disabilities  Female Students with Disabilities  Female Students without Disabilities  | 78.96  Mean Math VAS      | 76.55  Mean ELA VAS      | 77.76  Mean Content VAS         | 77.06  Mean Science VAS         | N<10  Mean ELP  VAS     | Mean Content w/ELP VAS       |
| Caucasian Male Non-English Learner without Disabilities  Grade 12  All  Students with Disabilities  Students without Disabilities  English Learner  Non-English Learner  English Learner Students without Disabilities  Non-English Learner Students with Disabilities  Non-English Learner Students without Disabilities  Female Students with Disabilities  Female Students with Disabilities  Female Students without Disabilities  Female Students without Disabilities  Female English Learner   | 78.96  Mean Math VAS      | 76.55  Mean ELA VAS      | 77.76  Mean Content VAS         | 77.06  Mean Science VAS         | N<10  Mean ELP VAS      | Mean Content w/ELP VAS       |
| Caucasian Male Non-English Learner without Disabilities  Grade 12  All  Students with Disabilities  Students without Disabilities  English Learner  Non-English Learner  English Learner Students without Disabilities  Non-English Learner Students with Disabilities  Non-English Learner Students without Disabilities  Female  Female Students with Disabilities  Female Students with Disabilities  Female Students without Disabilities  Female English Learner  Female Ron-English Learner  Female English Learner without Disabilities  Female English Learner without Disabilities | 78.96  Mean Math VAS      | 76.55  Mean ELA VAS      | 77.76  Mean Content VAS         | 77.06  Mean Science VAS         | N<10  Mean ELP VAS      | Mean Content W/ELP VAS       |
| Caucasian Male Non-English Learner without Disabilities  Grade 12  All  Students with Disabilities  Students without Disabilities  English Learner  Non-English Learner  English Learner Students without Disabilities  Non-English Learner Students without Disabilities  Non-English Learner Students without Disabilities  Female Students with Disabilities  Female Students with Disabilities  Female Students without Disabilities  Female English Learner  Female Ron-English Learner  Female English Learner  | 78.96  Mean Math VAS      | 76.55  Mean ELA VAS      | 77.76  Mean Content VAS         | 77.06  Mean Science VAS         | N<10  Mean ELP VAS      | Mean Content w/ELP VAS       |

|  |      | 202 | 0-2021 |      |
|--|------|-----|--------|------|
|  |      |     |        |      |
| Male Students with Disabilities                                  | <br> |     |        | <br> |
| Male Students without Disabilities                               | <br> |     |        | <br> |
| Male English Learner   | <br> |     |        | <br> |
| Male Non-English Learner   | <br> |     |        | <br> |
| Male English Learner without Disabilities                        | <br> |     |        | <br> |
| Male Non-English Learner with Disabilities                       | <br> |     |        | <br> |
| Male Non-English Learner without Disabilities                    | <br> |     |        | <br> |
| African-American   | <br> |     |        | <br> |
| African-American Students without Disabilities                   | <br> |     |        | <br> |
| African-American Non-English Learner                             | <br> |     |        | <br> |
| African-American Non-English Learner without Disabilities        | <br> |     |        | <br> |
| African-American Female  | <br> |     |        | <br> |
| African-American Female without Disabilities                     | <br> |     |        | <br> |
| African-American Female Non-English Learner                      | <br> |     |        | <br> |
| African-American Female Non-English Learner without Disabilities | <br> |     |        | <br> |
| Hispanic   | <br> |     |        | <br> |
| Hispanic Students with Disabilities                              | <br> |     |        | <br> |
| Hispanic Students without Disabilities                           | <br> |     |        | <br> |
| Hispanic English Learner   | <br> |     |        | <br> |
| Hispanic Non-English Learner                                     | <br> |     |        | <br> |
| Hispanic English Learner without Disabilities                    | <br> |     |        | <br> |
| Hispanic Non-English Learner with Disabilities                   | <br> |     |        | <br> |
| Hispanic Non-English Learner without Disabilities                | <br> |     |        | <br> |
| Hispanic Female  | <br> |     |        | <br> |
| Hispanic Female without Disabilities                             | <br> |     |        | <br> |
| Hispanic Female English Learner                                  | <br> |     |        | <br> |
| Hispanic Female Non-English Learner                              | <br> |     |        | <br> |
| Hispanic Female English Learner without Disabilities             | <br> |     |        | <br> |
| Hispanic Female Non-English Learner without Disabilities         | <br> |     |        | <br> |
| Hispanic Male  | <br> |     |        | <br> |
| Hispanic Male with Disabilities                                  | <br> |     |        | <br> |
| Hispanic Male without Disabilities                               | <br> |     |        | <br> |
| Hispanic Male Non-English Learner                                | <br> |     |        | <br> |
| Hispanic Male Non-English Learner with Disabilities              | <br> |     |        | <br> |
| Hispanic Male Non-English Learner without Disabilities           | <br> |     |        | <br> |
| Caucasian  | <br> |     |        | <br> |
| Caucasian Students with Disabilities                             | <br> |     |        | <br> |
| Caucasian Students without Disabilities                          | <br> |     |        | <br> |
| Caucasian Non-English Learner                                    | <br> |     |        | <br> |
| Caucasian Non-English Learner with Disabilities                  | <br> |     |        | <br> |
| Caucasian Non-English Learner without Disabilities               | <br> |     |        | <br> |
| Caucasian Female   | <br> |     |        | <br> |
| Caucasian Female with Disabilities                               | <br> |     |        | <br> |
| Caucasian Female without Disabilities                            | <br> |     |        | <br> |

|   |                  |                 | 202                    | 0-2021                 |                 |                              |
|---|------------------|-----------------|------------------------|------------------------|-----------------|------------------------------|
| Caucasian Female Non-English Learner                      |                  |                 |                        |                        |                 |                              |
| Caucasian Female Non-English Learner with Disabilities    |                  |                 |                        |                        |                 |                              |
| Caucasian Female Non-English Learner without Disabilities |                  |                 |                        |                        |                 |                              |
| Caucasian Male  |                  |                 |                        |                        |                 |                              |
| Caucasian Male with Disabilities                          |                  |                 |                        |                        |                 |                              |
| Caucasian Male without Disabilities                       |                  |                 |                        |                        |                 |                              |
| Caucasian Male Non-English Learner                        |                  |                 |                        |                        |                 |                              |
| Caucasian Male Non-English Learner with Disabilities      |                  |                 |                        |                        |                 |                              |
| Caucasian Male Non-English Learner without Disabilities   |                  |                 |                        |                        |                 |                              |
|   | Mean Math<br>VAS | Mean ELA<br>VAS | Mean<br>Content<br>VAS | Mean<br>Science<br>VAS | Mean ELP<br>VAS | Mean<br>Content<br>w/ELP VAS |
| All Grades  |                  |                 |                        |                        |                 |                              |
| All   | 82.83            | 80.63           | 81.74                  | 80.7                   | N<10            |                              |
| Students with Disabilities                                | 81.92            | 80.54           | 81.07                  | 77.17                  | N<10            |                              |
| Students without Disabilities                             | 82.98            | 80.64           | 81.85                  | 81.13                  | N<10            |                              |
| English Learner   | N<10             | N<10            | N<10                   | N<10                   | N<10            |                              |
| Non-English Learner                                       | 82.85            | 80.63           | 81.75                  | 80.69                  | N<10            |                              |
| English Learner Students without Disabilities             | N<10             | N<10            | N<10                   | N<10                   | N<10            |                              |
| Non-English Learner Students with Disabilities            | 81.92            | 80.54           | 81.07                  | 77.17                  | N<10            |                              |
| Non-English Learner Students without Disabilities         | 82.99            | 80.64           | 81.86                  | 81.12                  | N<10            |                              |
| Female  | 83.41            | 81.68           | 82.51                  | 80.82                  | N<10            |                              |
| Female Students with Disabilities                         | 82.18            | 81.75           | 81.58                  | 78.11                  | N<10            |                              |
| Female Students without Disabilities                      | 83.56            | 81.67           | 82.62                  | 81.08                  | N<10            |                              |
| Female English Learner                                    |                  |                 |                        |                        |                 |                              |
| Female Non-English Learner                                | 83.41            | 81.68           | 82.51                  | 80.82                  | N<10            |                              |
| Female English Learner without Disabilities               |                  |                 |                        |                        |                 |                              |
| Female Non-English Learner with Disabilities              | 82.18            | 81.75           | 81.58                  | 78.11                  | N<10            |                              |
| Female Non-English Learner without Disabilities           | 83.56            | 81.67           | 82.62                  | 81.08                  | N<10            |                              |
| Male  | 82.33            | 79.73           | 81.09                  | 80.6                   | N<10            |                              |
| Male Students with Disabilities                           | 81.78            | 79.9            | 80.78                  | 76.58                  | N<10            |                              |
| Male Students without Disabilities                        | 82.44            | 79.7            | 81.15                  | 81.17                  | N<10            |                              |
| Male English Learner                                      | N<10             | N<10            | N<10                   | N<10                   | N<10            |                              |
| Male Non-English Learner                                  | 82.35            | 79.73           | 81.1                   | 80.58                  | N<10            |                              |
| Male English Learner without Disabilities                 | N<10             | N<10            | N<10                   | N<10                   | N<10            |                              |
| Male Non-English Learner with Disabilities                | 81.78            | 79.9            | 80.78                  | 76.58                  | N<10            |                              |
| Male Non-English Learner without Disabilities             | 82.47            | 79.7            | 81.16                  | 81.15                  | N<10            |                              |
| African-American  |                  |                 |                        |                        |                 |                              |
| African-American Students without Disabilities            |                  |                 |                        |                        |                 |                              |
| African-American Non-English Learner                      |                  |                 |                        |                        |                 |                              |
| African-American Non-English Learner without Disabilities |                  |                 |                        |                        |                 |                              |
| African-American Female                                   |                  |                 |                        |                        |                 |                              |
| African-American Female without Disabilities              |                  |                 |                        |                        |                 |                              |
| African-American Female Non-English Learner               |                  |                 |                        |                        |                 |                              |

|  |       |       | 202   | 0-2021 |      |  |
|--|-------|-------|-------|--------|------|--|
| African-American Female Non-English Learner without Disabilities |       |       |       |        |      |  |
| Hispanic   | 85.05 | 78.87 | 81.96 | 79.65  | N<10 |  |
| Hispanic Students with Disabilities                              | N<10  | N<10  | N<10  | N<10   | N<10 |  |
| Hispanic Students without Disabilities                           | 85.9  | 79.12 | 82.51 | 81.61  | N<10 |  |
| Hispanic English Learner   |       |       |       |        |      |  |
| Hispanic Non-English Learner                                     | 85.05 | 78.87 | 81.96 | 79.65  | N<10 |  |
| Hispanic English Learner without Disabilities                    |       |       |       |        |      |  |
| Hispanic Non-English Learner with Disabilities                   | N<10  | N<10  | N<10  | N<10   | N<10 |  |
| Hispanic Non-English Learner without Disabilities                | 85.9  | 79.12 | 82.51 | 81.61  | N<10 |  |
| Hispanic Female  | N<10  | N<10  | N<10  | N<10   | N<10 |  |
| Hispanic Female without Disabilities                             | N<10  | N<10  | N<10  | N<10   | N<10 |  |
| Hispanic Female English Learner                                  |       |       |       |        |      |  |
| Hispanic Female Non-English Learner                              | N<10  | N<10  | N<10  | N<10   | N<10 |  |
| Hispanic Female English Learner without Disabilities             |       |       |       |        |      |  |
| Hispanic Female Non-English Learner without Disabilities         | N<10  | N<10  | N<10  | N<10   | N<10 |  |
| Hispanic Male  | 83.9  | 78.75 | 81.32 | N<10   | N<10 |  |
| Hispanic Male with Disabilities                                  | N<10  | N<10  | N<10  | N<10   | N<10 |  |
| Hispanic Male without Disabilities                               | 84.88 | 79.05 | 81.97 | N<10   | N<10 |  |
| Hispanic Male Non-English Learner                                | 83.9  | 78.75 | 81.32 | N<10   | N<10 |  |
| Hispanic Male Non-English Learner with Disabilities              | N<10  | N<10  | N<10  | N<10   | N<10 |  |
| Hispanic Male Non-English Learner without Disabilities           | 84.88 | 79.05 | 81.97 | N<10   | N<10 |  |
| Caucasian  | 83.02 | 80.69 | 81.88 | 80.72  | N<10 |  |
| Caucasian Students with Disabilities                             | 81.78 | 80.21 | 80.82 | 76.69  | N<10 |  |
| Caucasian Students without Disabilities                          | 83.22 | 80.77 | 82.05 | 81.2   | N<10 |  |
| Caucasian Non-English Learner                                    | 83.02 | 80.69 | 81.88 | 80.72  | N<10 |  |
| Caucasian Non-English Learner with Disabilities                  | 81.78 | 80.21 | 80.82 | 76.69  | N<10 |  |
| Caucasian Non-English Learner without Disabilities               | 83.22 | 80.77 | 82.05 | 81.2   | N<10 |  |
| Caucasian Female   | 83.52 | 81.75 | 82.63 | 80.79  | N<10 |  |
| Caucasian Female with Disabilities                               | 82.18 | 81.75 | 81.58 | 78.11  | N<10 |  |
| Caucasian Female without Disabilities                            | 83.7  | 81.75 | 82.76 | 81.08  | N<10 |  |
| Caucasian Female Non-English Learner                             | 83.52 | 81.75 | 82.63 | 80.79  | N<10 |  |
| Caucasian Female Non-English Learner with Disabilities           | 82.18 | 81.75 | 81.58 | 78.11  | N<10 |  |
| Caucasian Female Non-English Learner without Disabilities        | 83.7  | 81.75 | 82.76 | 81.08  | N<10 |  |
| Caucasian Male   | 82.59 | 79.77 | 81.24 | 80.66  | N<10 |  |
| Caucasian Male with Disabilities                                 | 81.52 | 79.3  | 80.35 | 75.65  | N<10 |  |
| Caucasian Male without Disabilities                              | 82.79 | 79.87 | 81.41 | 81.31  | N<10 |  |
| Caucasian Male Non-English Learner                               | 82.59 | 79.77 | 81.24 | 80.66  | N<10 |  |
| Caucasian Male Non-English Learner with Disabilities             | 81.52 | 79.3  | 80.35 | 75.65  | N<10 |  |
|  | 82.79 | 79.87 | 81.41 | 81.31  | N<10 |  |